

### B.FLEX | B.FLEX mini





**USER MANUAL** 

#### CONTENT

| 1.                                | Safety Informations  |  |
|-----------------------------------|--|--|
| 1.2<br>1.3                        | General Preventive Measures<br>2. Regulations for equipment that connects to power mains<br>3. Technical warnsigns and explanation<br>4. Battery Safety                            | 4<br>5<br>6<br>7   |
| 2.                                | Introduction   |  |
|                                   | About us<br>2. B.FLEX/B.FLEX mini  | 8  |
| 3.                                | General Product Information  |  |
| 3.2                               | Scope of delivery<br>2. Control Functions<br>3. Features   | 9<br>9<br>9  |
| 4.                                | Installation & Setup   |  |
| 4.2                               | Physical Installation and Rigging  Canti-theft  Connections  4.3.1.1 DC Power  | 10<br>11<br>12   |
|                                   | 4.3.1.2 Charging the battery, operating and storage 4.3.2. DMX Connection 4.3.2.1. Cable Connection 4.3.2.2. Wireless Connection   | 12<br>13<br>13<br>13                                     |
| 5.                                | Operation  |  |
| <ul><li>5.2</li><li>5.3</li></ul> | Start up Control Display Display Short Cuts Configuration S.4.1 Battery Charge Status S.4.2 Selecting DMX Mode S.4.3 Stand Alone S.4.4 Slave Mode S.4.5 Settings S.4.6 System Info | 16<br>16<br>16<br>18<br>18<br>18<br>19<br>26<br>26<br>30 |
| 6.                                | Accessories  |  |
|                                   | Filters (Light Shaping Diffusors)<br>2. More accessories   | 31<br>32   |

#### User Manual

|     | Technical Data / Diagrams                   |    |
|-----|---|----|
|     | Technical drawings and measurements         | 33 |
| 7.2 | IP Rating                                   | 35 |
| 7.3 | Technical Data - B.FLEX                     | 36 |
| 7.4 | Technical Data - B.FLEX mini                | 38 |
| 7.5 | DMX-Charts / Color Macro Charts / CCT Chart | 41 |
| 7.6 | RDM Templates                               | 75 |
|     | Firmware Update                             | 77 |
| 8.  | Troubleshooting                             | 77 |
|     | Manufacturer's Declaration                  | 78 |

#### 1. SAFETY INFORMATION

#### 1.1. General Preventive Measures

- 1.1.1. Please read, understand and follow the instructions.
- 1.1.2. Store the instructions and information in a safe place.

  Best solution is the ring binder provided by ROXX.
- 1.1.3. Follow all safety warnings. Under no circumstances remove safety warnings or other information from the equipment.
- 1.1.4. Don't use the equipment for any other intended purpose or manner.
- 1.1.5. Use only stable and compatible stands and/or brackets. Especially when fix installed.

  Make sure the wall brackets are properly installed and safe. Make sure the device is securely installed and cannot fall.
- 1.1.6. Check the safety regulations applying for your country before and during installation.
- 1.1.7. Keep the device away from heat! Don't place/install near heaters, ovens or any source of heat. Make sure that the device always is efficiently cooled and cannot overheat.
- 1.1.8. Always guarantee that ventilation and cooling slots are clean and not blocked.
- 1.1.9. Item must be away minimum 20cm from anything around and above it.
- 1.1.10. Do not use this device close to water.
- 1.1.11. Do not expose this equipment to flammable materials.
- 1.1.12. Make sure that no objects can fall into the device.
- 1.1.13. Only use this device with the accessories recommended by the manufacturer.
- 1.1.14. Always check the equipment for housing damages, so that no water can enter the device. No containers containing liquids of any kind should be place on top of the unit.
- 1.1.15. Opening or modifying this device is only allowed by authorized and qualified persons.
- 1.1.16. All cables need to be checked after connecting the device in order to prevent damage or accidents.
- 1.1.17. Make sure that the device is transported safe and packed proper in order to prevent damage of any kind.
- 1.1.18. Once you notice improper function of your device due to damage, electric shock or anything similar, immediately unplug the unit from the mains outlet and contact our service department.
- 1.1.19. Clean the device with a dry cloth.

- 1.1.20. Observe all disposal laws applicable in your country. Especially for the packaging.
- 1.1.21. Plastic bags are not a toy! Keep away from children!
- 1.1.22. Please note that changes or modifications which are not approved by the party responsible for compliance will void the user's authority to operate the device.

#### 1.2 Regulations for equipment that connects to power mains

- 1.2.1. If an earthing contact is available in the used power cord, it must used in combination with an power outlet, providing a protective ground. In no circustances should the protective ground be deactivated.
- 1.2.2. Do not switch on the device immediately after it has been in strong different temperatures, especially after transport. Let the device acclimatize to the temparature in the room of usage first to prevent moisture and condensation.
- 1.2.3. Verify that the correct voltage and frequency are available in the area of operation, before connecting the unit to the mains outlet.
- 1.2.4. If the plug doesn't fit in your mains outlet, contact your electrician.
- 1.2.5. Make sure your power cord/adapter/connector does not show signs of kinks/warps or is being stepped on.
- 1.2.6. Allwas disconnect the unit when not in use or being cleaned. Don't pull on the cord to disconnect. Only touch power connections with dry hands!
- 1.2.7. Don't switch the unit on/off rapidly. This may cause damage.
- 1.2.8. If a fuse needs to be replaced, ALWAYS make sure that exact the same fuse will be used (type and rating). Repeatedly blown fuses need to be checked by an authorised service technician.
- 1.2.9. In the risk of lighting strike all units need to be unpluged from the mains in order to prevent damage.
- 1.2.10. During installation there must be a voltage free condition.
- 1.2.11. The device needs to be cleaned and serviced regularly and will credit this with a longer life cycle. Dust, dirt, moist, water, smoke, nicotine or anything similar inside the unit will cause damage/malfunction.
- 1.2.12. The unit needs to have at least 0,5m distance to anything flammable.
- 1.2.13. You have to make sure that any electrical installation applys to the laws of your country. Correct power cables and applying standards have to be used.

#### 1.3. Technical warnsigns and explanation



In order to prevent the risk of an electric shock, under no circumstances remove the cover/back or open the unit in any way! No user serviceable parts are inside. Service, maintenance and repairs should only be done by qualified service personnel or the manufacturer.



Dangerous uninsulated voltage inside the device can cause an electrical shock when opened by unqualified personnel.



Important operating and maintenance instructions apply!



Do not operate this device in tropical climates.



CAUTION! Intense LED light source! Risk of eye damage. Do not look into the light source



The housing surface of the spotlight can heat up to temperatures as high as 70 °C in regular use. Ensure that it is not possible to come into contact with the housing unintentionally. Always allow sufficient time for the lamp to cool down before dismantling, carrying out maintenance work or charging etc..



The fixture has an integrated, non-removable battery, do not attempt to remove the battery. Do not open the headlamp. To replace the battery, take the device to an authorized service center.



Fully charge the battery again immediately after discharging. Batteries that are not fully charged lose capacity and service life.

For short to medium-term storage of the headlamp, fully charge the battery.

If the headlamp will not be used for a longer period of time, use the "Storage" function inside the device settings to charge the battery. This limits the maximum charging capacity to 40% and thus preserves the life of the battery.

Do not charge the battery of the B.FLEX / B.FLEX mini headlamp at ambient temperatures below  $0^{\circ}$ C /  $32^{\circ}$ F and above  $40^{\circ}$ C /  $104^{\circ}$ F.

If the headlamps are charged inside a flightcase, the case lid must remain open during the entire charging process in order to avoid heat accumulation.



- This is a product which has been developed for professional usage in event technology. It is not suitable as a houshold lighting.
- NEVER stare, not even temporarily, directly into the light source.
- Don't use magnifiers or any other optical instrument to look at the beam.
- The effects of this device, expecially the stroboscope effect, can cause problems for sensitive people or may even cause epileptical seizures.

#### 1.4. Battery Safety

- **1.** Keep the battery poles away from conductive objects, such as keys, jewelry, or other materials. Otherwise, the battery may be short-circuited, resulting in injury and burns.
- 2. Never change the polarity of the battery's contacts.
- **3.** Keep the battery away from excessive heat and direct sunlight. Do not place it on or in heating devices, such as microwaves, ovens, or radiators. Batteries may explode if overheated.
- **4.** Do not attempt to modify or rework the battery, insert foreign objects into the battery, or immerse the battery in water or other liquids.
  - Do not attempt to modify or rework the battery, insert foreign objects into the battery, or immerse or come into contact with water or other liquids. Failure to do so may result in fire, explosion, or other hazardous dangerous situations.
- **5.** In case of battery acid leakage, make sure that it does not get on the skin or in the eyes. if it does, rinse immediately with clean water and consult a doctor.
- **6.** In case of deformation, color change or overheating of batteries during charging or storage, stop using the device immediately. Immediately stop using the device and remove the battery. If you continue to use the device, battery acid may leak or a fire or explosion may occur.
- **7.** Do not dispose of batteries in fire as they may explode. Damaged batteries may also explode.
- **8.** Dispose of used batteries in accordance with local regulations. Improper use of the battery may result in a fire, explosion, or other hazardous situation.
- **9.** Do not allow children or pets to chew, suck or suck on the battery. Doing so may cause damage or an explosion may occur.
- **10.** Do not smash or puncture the battery and do not subject it to high pressure. Otherwise, it may cause a short circuit or overheating.
- **11.** Do not drop the device or battery. If the device or battery is dropped, especially on a hard surface, it may be damaged.
- **12.** If the standby time of the device shortens significantly, replace the battery.
- **13.** If the device has a built-in, non-removable battery, do not attempt to remove the battery as the device may be damaged. Or replace the battery, take the device to an authorized service center.

#### 2. INTRODUCTION

#### 2.1. About us

#### The name ROXX® came easily.

Combined with the concentrated knowledge and many years of experience, our three founders, who have been leaving their mark in the event and lighting industry for many years already, came together in 2020 to start this outstanding venture.

Product development, sales and marketing as well as the exceptional know-how and the profound rooting in the field of the professional lighting technology belong to our core competences and therefore guarantee extremely innovative and reliable products, excellent support and professional service in every aspect.

#### Designed & developed in Germany

ROXX® products are developed and designed in Germany. Always in tight consultation with our customers and experts who will eventually be working with these tools. This ensures innovative, easy-to-use and performance-oriented solutions, which provide added value for our customers.

#### Made to last

Recommended for permanent outdoor use, most ROXX® products feature additional corrosion protection and enhanced IP66 equipment protection, thereby providing that crucial extra for a wider range of applications. In addition to architectural or theme park applications, even fixed installations in coastal or offshore areas with high salt exposure can be reliably implemented over long periods of time.

#### 2.2. B.FLEX/B.FLEX mini

The B.FLEX/B.FLEX mini is a battery driven, dual light source fixture for professional use in indoor and outdoor applications such as wall washer, spotlight, deco-effect light and many more. The very narrow beam lens from centric LED, in combination with various filters and the single pixel controllable HALO EFX ring gives room for unlimited creativity. Due to the special designed dual-bayonet system all our one-size accessories like holographic filters, glare-shields or creative adaptors such as FLEX Light Tubes, HAT and HALO can be combined and fit tool-free to all FLEX models. Thanks to the inner bayonet, filters can be changed easily, from native 3° to circular 5°, 10°, 20°, and elliptical 5°x20° or 5°x30°. A special batwing filter creates a V-shaped beam as a wall wash effect for even more creativ effects. One central high-power LED, in combination with twenty-four ultra-bright SMD LEDs create amazing, bi-color effects in wall-wash and deco-light applications. Due to its single pixel control, ROXX® HALO EFX engine allows advanced and creative effect possibilities and a stunning eye-candy look. The individual LED's can be controlled by any DMX source, or by using our internal preprogrammed Macro patterns and chasers. The versatile tool for wall-wash, bi-color, eye-candy effects and light tubes. The individual LED's can be controlled by any DMX, Wireless DMX (Lumenradio® CRMX), via bluetooth by ROXX.APP, or by using our internal preprogrammed Macro patterns and chasers. 6 different sized, white light tubes can be attached to the FLEX series, creating stunning deco effects. Combining the two light sources will create spectacular fading colors or fire effects, due to the different radiation angles. To prevent the B.FLEX/B.FLEX mini from theft a Kensington Security Slot is built inside.

#### 3. GENERAL PRODUCT INFORMATION

#### 3.1. Scope of delivery

- ⊕ 1x B.FLEX/B.FLEX mini
- ∃ 1x Safety-Eye bolt
- ⊕ 1x Single DC Power Supply

We're offering a wide range of professional accessories (optional). Please see under menu 6 or at our website www.roxxlight.com

#### 3.2. Control Functions

- 3CH CCT, 8CH COLOR MACRO, 6/9/10/19/21CH RGB, 7/11/20/23CH DIRECT, 28/29CH PATTERN, 80CH PIXEL
- Stand Alone Functions including cinema effects, various auto programs, customisable scenes, CCT, LEE adjusted color macros and custom color templates (RGBL)
- Master & Slave (by DMX and Wireless DMX)
- Wireless DMX (Lumenradio CRMX®)
- ROXX App Bluetooth 5.0

#### 3.3. Features









































#### 4. INSTALLATION & SETUP

#### 4.1 Physical Installation and Rigging

ROXX B.FLEX/B.FLEX mini may be installed in any orientation. For this purpose the product provides several options:

#### Standing:

For vertical high beam illumination like typical wall washing effects, the fixture is designed to use directly without optional Yoke. An integrated tilt screw allows adjustments up to 12°.



The optional fixtures yoke with its implemented rubber feet is designed to ensure a secure stand on nearly every plane surface with every possible angle/orientation of the lamp's head. Please take care that supporting surfaces are loadable and stable.





#### Hanaina:

A centric hole on the yoke's bottom (d=13mm / 0,51 inch) provides a mounting point for more rigging options like a (Mini-) TV Spigot, to use the B.FLEX/B.FLEX mini on a tripod or for example with a superclamp.



#### Pendant Light\*:

The sophisticated and attractive design of the ROXX® B.FLEX/B.FLEX mini makes the luminaire predestinated for the use as a pendant light, e.g. for exhibition booths, galas,... The position of the safety eyelet and the lamp body balancing makes that possible in a perfect way. Included safety eye bolt for hanging down the B.FLEX/B.FLEX mini.

#### (i) Note:

To hang down the fixture as a pendant light with only one wire and without the need of a secondary safety the setup has to be done as a "stationary installation". Please mounting material, that is not dismountable without tools (e.g. halfcoupler with nut and chain link).





Also in this application, please take care of the current requirements and regulations for dimensioning and design of the used wires, clamps and all other possible mounting materials.

① Always take care of an adequate distance between the fixture and surrounding surfaces and be sure to keep the fixture free enough for good air circulation.

#### 4.2 Anti-theft



To secure the FLEX headlamp against unauthorized removal, the housing includes a small opening through which a standard and commercially available Kensington® lock can be attached.

#### 4.3 Connections\*



**A: DC In:** IP65 Power input connector with rubber sealing cap. Connect using the provided power supply (when not in use, always close with rubber sealing cap).

**B:** DMX IN/OUT: For DMX Input and Output. To use DMX I/O at the same please use optional ROXX DMX I/O split cable.

C: GoreTex

D: Safety Eyelet

E: Power On/Off

F: M4 threads for Yoke fixation

#### (i) \*Note:

In order to provide protection from spraying water, in accordance with protection class IP65, special IP65-rated XLR connectors must be used correctly with the DMX input and output sockets.

#### 4.3.1.1 DC Power

ROXX B.FLEX operates on 31V DC power supplies and B.FLEX mini on 14V.

Both single power supplies and multi power supplies are available, allowing up to 4 spotlights to be charged simultaneously.



B.FLEX Single Power Supply (Included)



B.FLEX mini Single Power Supply (Included)



B.FLEX Touring PSU Set Mini (Optional)



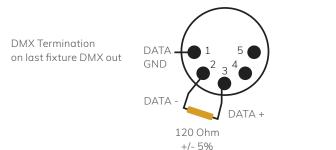
B.FLEX mini Touring PSU Set Mini (Optional)

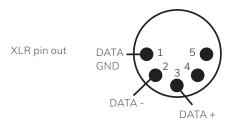
#### 4.3.1.2 Charging the battery, operating and storage

- As soon as the headlamp is connected to DC power and either the headlamp is switched off or the LED is not in operation, the internal battery starts charging.
- The battery charge status is shown on the display both when the headlamp is on and when it is in standby mode.
- The charging time from 0% charge status to 100% charge status is approximately 5 hours at B.FLEX and 3 hours at B.FLEX mini.
- The battery runtime is approx. 7.5 hours (B.FLEX) and approx. 5 hours (B.FLEX mini) for a two-color mix (both colors at 100%). The battery runtime can be extended up to 24 hours by using the runtime function with correspondingly reduced brightness.
- The headlamp automatically calculates the brightness based on the color setting and runtime used.
- After approximately 300 charging cycles (0% 100%), the battery capacity is still approximately 70% of the nominal capacity.
- The electronic Battery Management System protects against overcharging and deep discharge.
- The battery may only be replaced with original accessories by an authorized service center.
- Do not charge the battery of the B.FLEX / B.FLEX mini headlamp at ambient temperatures below 0°C and above 40°C.
- When operating the B.FLEX / B.FLEX mini floodlight with mains voltage, the ambient temperature must not fall below 0°C and must not exceed +40°C.
- When operating with internal rechargeable battery, the ambient temperature must not fall below -20°C and must not exceed +40°C.
- Immediately recharge the battery completely after discharging. Batteries that are not fully charged lose capacity and service life.
- For short to medium-term storage of the headlamp, fully charge the battery.
- If the headlamp will not be used for a longer period of time, use the "Storage" function inside the device settings to charge the battery. This limits the maximum charging capacity to 40% and thus preserves the life of the battery.
- If the headlamps are charged inside a flight-case, be aware the case lid must remain open during the entire charging process in order to avoid heat accumulation.
- When operating in a cold environment, battery life may be shorter than expected.
- Store the headlamp in a cool, dry place to allow optimal storage conditions for the battery.

#### 4.3.2. DMX Connection

The B.FLEX/B.FLEX mini is fully controllable by DMX (USITT DMX512-A standard, based on RS-485) and RDM. It can be connected using either DMX cables or via the built-in LumenRadio CRMX wireless system.





#### 4.3.2.1. Cable Connection

If using a cabled DMX system, connect the DMX IN cable to the input connector (male 5-pin XLR connector). Once you want to connect DMX Out at the same time, please use optional ROXX DMX I/O split cable (male/female 5-pin XLR connectors). For outdoor installations, use only IP65-rated XLR connectors.

Use shielded twisted pair cable designed for RS-485 devices. The cables are daisy chained between the fixtures, and up to 32 fixtures can be connected to the same DMX link. Up to 300 meters (1000ft.) of cable is achievable with high quality DMX cables. All DMX links must be terminated in the last fixture by connecting a DMX termination plug to the last fixture's 5 pin DMX out connector. Standard microphone cable is not suitable for transmitting DMX.



B.FLEX/B.FLEX mini -DMX I/O Cable (Optional)

#### 4.3.2.2. Wireless Connection\*

B.FLEX/B.FLEX mini is equipped with a LumenRadio ™ Transceiver module.

This enables the fixture to work with the following connectivity options:

- → Working in Receiver Mode: receive wireless DMX- and RDM Signals via CRMX
- ⊖ Working in Transmitter Mode: transmit DMX (1 universe) to other units via CRMX
- → Full Control via Bluetooth 5.0 and ROXX App

The Fixture is able to send DMX-data received by CRMX or Bluetooth to its physical DMX-Output XLR Connector and hereafter, plugged in by cable, to any DMX-capable unit. For this please enable "Pass to DMX Out" inside Wireless DMX Settings.

B.FLEX/B.FLEX mini can act as a fully operative CRMX Receiver and be paired to an active wireless transmitter (CRMX) simultanously as being connected to a cabled DMX. The device will prioritize cabled DMX input over wireless DMX and over Bluetooth. A small indicator infront of "DMX", "CRMX" or "BLE" gives an easy overview which protocol is curently active. Please see the display graphics below.

If using a wireless DMX system, ensure that the DMX input and the DMX output are properly sealed. Connect both DMX IN and DMX OUT, or seal, in order to maintain the fixture's IP65 rating.

① \*Note: If you are using XLR for DMX and not Bluetooth we recommend to not connect to Bluetooth unless you need to since it can cause a few dropped DMX packets.

BLE and CRMX RX are not available simoultaneously.

- If CRMX RX is enabled and BLE will enabled after, CRMX automatically changes to TX mode.
- If CRMX TX operating mode is changed to RX, BLE will be disabled automatically.

#### 4.3.2.2. Wireless Connection



| CRMX            | Disabled |  |
|-----------------|----------|--|
| Operation Mode  | n.a.     | The indicator infront of "DMX" shows that DMX is active. |
| Linked          | No       |  |
| Receive Reset   | No       |  |
| DMX             | Enabled  |  |
| BLE (Bluetooth) | Disabled |  |



| CRMX            | Enabled    |  |
|-----------------|------------|--|
| Operation Mode  | RX         | The indicator infront of "CRM" (RX)" shows that the fixture is |
| Linked          | No         | now working in wireless DMX                                    |
| Receive Reset   | Yes        | receive mode.  |
| DMX             | Disconnect | "(RX)"= CRMX operating mode is set to receive                  |
| BLE (Bluetooth) | Disabled   | is set to receive  |



| CRMX            | Enabled    |   |
|-----------------|------------|---|
| Operation Mode  | TX         | The indicator infront of "CRMX" (TX)" shows that the fixture is now working in wireless DMX |
| Linked          | No         |   |
| Receive Reset   | Yes        | transmit mode.  |
| DMX             | Disconnect | "(TX)"= CRMX operating mod  |
| BLE (Bluetooth) | Disabled   | is set to trunsmit  |



| CRMX            | Enabled    | Once the fixture is linked to an  |
|-----------------|------------|---|
| Operation Mode  | RX         | external transmitter, the CRMX signal-symbole appears on upper left side.  1 dash= 1-30% signal strength 2 dashs= 31-70% signal strength 3 dashs= 71-100% signal strength |
| Linked          | Yes        |   |
| Receive Reset   | Yes        |   |
| DMX             | Disconnect |   |
| BLE (Bluetooth) | Disabled   |   |



| CRMX            | Enabled    | Once the fixture is linked to an  |
|-----------------|------------|---|
| Operation Mode  | TX         | external transmitter, the CRMX signal-symbole appears on upper left side.  1 dash= 1-30% signal strength 2 dashs= 31-70% signal strength 3 dashs= 71-100% signal strength |
| Linked          | Yes        |   |
| Receive Reset   | Yes        |   |
| DMX             | Disconnect |   |
| BLE (Bluetooth) | Disabled   |   |

| RGB Next ( 20 ) | ı <b>l</b><br>19 CH<br>RGB |  | • CRMX(RX)<br>DMX |
|-----------------|----------------------------|--|-------------------|
|-----------------|----------------------------|--|-------------------|

| CRMX            | Enabled           |  |
|-----------------|-------------------|--|
| Operation Mode  | RX                | In case the external trans-<br>mitter is switched off or out of<br>signal range the signal-sym-<br>bole starts to blink. |
| Linked          | Yes, out of range |  |
| Receive Reset   | Yes               |  |
| DMX             | Disconnect        |  |
| BLE (Bluetooth) | Disabled          |  |

#### 4.2.2.2. Wireless Connection



| CRMX            | Enabled         |   |
|-----------------|-----------------|---|
| Operation Mode  | RX              | An exclamation appears and                                    |
| Linked          | Yes, but no DMX | blinks although the external<br>transmitter is switched on an |
| Receive Reset   | Yes             | is inside the signal range but no DMX is connected to the     |
| DMX             | Disconnect      | external transmitter.   |
| BLE (Bluetooth) | Disabled        |   |



| BLE (Bluetooth) | Enabled + Paired |  |
|-----------------|------------------|--|
| DMX             | Disconnect       | The indicator infront of "BLE" shows that the fixture is now working in Bluetooth mode an is paired to ROXX App. |
| Receive Reset   | No               |  |
| Linked          | No               |  |
| Operation Mode  | n.a.             | T  |
| CRMX            | Disabled         |  |



| CRMX            | Enabled          | The indicator infront of "BLE"   |
|-----------------|------------------|--|
| Operation Mode  | TX               | shows that the fixture is now working in Bluetooth mode and is paired to ROXX App. |
| Linked          | Yes              |  |
| Receive Reset   | No               | As CRMX TX is enabeld and  |
| DMX             | Disconnect       | linked a full DMX universe is send out by CRMX (wireless DMX).                     |
| BLE (Bluetooth) | Enabled + Paired |  |



| CRMX            | Enabled             |                                    |
|-----------------|---------------------|------------------------------------|
| Operation Mode  | TX                  |                                    |
| Linked          | Yes                 | No indicator infront of "BLE",     |
| Receive Reset   | No                  | fixture is not paired to ROXX App. |
| DMX             | Disconnect          |                                    |
| BLE (Bluetooth) | Enabled, not paired |                                    |



| RMX             | Enabled |  |
|-----------------|---------|--|
| peration Mode   | TX      | DMX is active.   |
| inked           | Yes     | As CRMX TX is enabled and                                |
| Receive Reset   | No      | linked a full DMX universe is send out by CRMX (wireless |
| DMX             | Connect | DMX).  |
| BLE (Bluetooth) | Enabled |  |

#### 5. OPERATION

#### 5.1 Start up\*

Once the fixture is switched On, the boot process starts and the following information will appear on the display: "Ready to ROXX", the product name and the current software version.

After this process, the fixture is ready for operation, and starts in the previously enabled mode.



#### 5.2 Control Display\*



OLED Display with Touch-Sensitive controls



**Press ENTER** to access the selection menu for system settings or confirm changes.



**Press ESC** to take a step back in the menu.

Press arrows to scroll up and down inside the menu and change values, such as DMX address.

#### (i) \*Note:

For a smooth navigation thru the menu settings, please make sure the display surface is dry and dust free.

After approximately 1 minute of inactivity inside the menu settings, the display will automatically jump back to home screen.

#### 5.3 Display Short Cuts\*

#### **Short Cuts**

For some always recurring functions the fixture allows quick and user-friendly access at home screen over some display control short-cuts:



**User Reset or Factory Reset\*** 

Pressing ESC+ENTER simultaneously a Factory Reset or User Reset can be started.

By using the up/down arrows the Factory- or User Reset can be selected.

For confirming press ENTER, to jump back please press ESC.

#### (i) \*Note:

After Factory Reset all fixture settings are set back to factory default values.

After User Reset all user selected reset functions and user default values will set back.

Also a short self-test will start immediately while dimming in and out each single color.

#### **Display Off**



Pressing ESC + arrow down simultaneously the display backlight function will set to off and the display will turn off immediately. Once a control is pressed the display backlight will turn on.

#### BLE enabled / disabled



Pressing ESC + Arrow Up simultaneously the Bluetooth will enabled or disabled. Confirm by pressing ENTER, step back by pressing ESC.

#### Manual display flip function\*



Use the manual display flip function by pressing arrow up + arrow down simultaneously. The display will rotate 180. By pressing both arrows simultaneously again the display will flip back.

#### (i) \*Note:

Once the display is flipped both Up / Down controls will work according to the display rotation.

#### **Quick Light function**



For easy and fast operation during setting the lights the fixture includes a user-friendly Quick Light function (Daylight 5600 Kelvin). If DMX, CRMX or Bluetooth is not assigned please press and hold ENTER for 3 seconds at homescreen, after the Quick Light function will appear.

Here dimmer can be adjusted from 0-100% by using up/down arrows, to take over the dimming value please press ENTER to confirm.

#### 5.4 Configuration

#### Home Screen


After boot process the fixture is ready for operation and starts in the previously enabled mode. At home screen the following information will appear, depending on the current operating mode:

Α DMX Adress В Operating Mode (DMX Mode, Quick Light or Standalone Mode) C Next available DMX address depending on the fixtures DMX footprint External Data protocol (CRMX, DMX, BLE). D Е CRMX status and strength ПĬ F The dot indicates the active protocol Battery Status G 19 CH The flash symbole indicates that DC power supply is connected. It disappears if DC power supply is disconected Note: CRMX (RX) CRMX Receiving Mode CRMX (TX) CRMX Transmit Mode **BLE** Bluetooth enabled

#### 5.4.1 Battery Charge Status

To recharge the internal battery, connect the fixture to the DC power supply.

The battery charge status is indicated by the battery symbol on the display in Standby Mode. Once the fixture is switched On, the battery status will be also displayed in percentage.





#### 5.4.2 Selecting DMX Mode\*

At home screen please press ENTER to access to the main menu (level 1).

While using UP / DOWN arrows, please select the menu item "DMX Mode" and confirm by pressing ENTER.

In the following sub-menu (level 2), you can now choose between 12 different DMX operating modes while using the UP/Down arrows and confirm by pressing ENTER or jump back by pressing ESC.

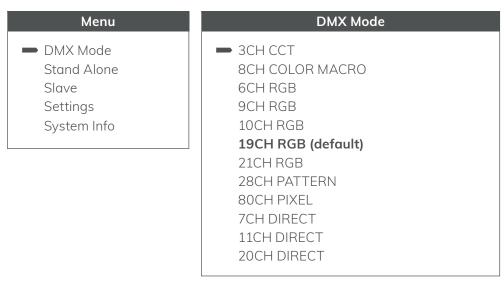
After confirmation the display will jump back to main menu (level 1). Press ESC for homescreen, here the selected DMX mode will be displayed.

#### (i) \*Note

For detailed information about the several DMX modes including channel assignment please see our DMX Control chart.

.

Level 1 Level 2



#### 5.4.3 Stand Alone\*

Press ENTER to access to main menu (level 1).

While using the UP / DOWN arrows, please select the menu item "Stand Alone" and confirm by pressing ENTER.

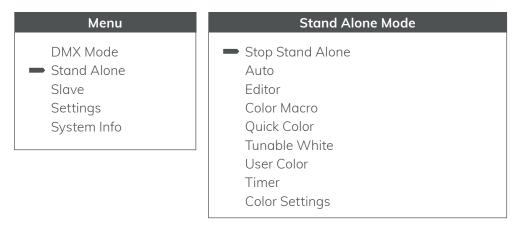
In the following sub-menu (level 2), you can now choose between 6 different Stand Alone operating modes (Auto, Editor, Color Macro, Quick Color, Tunable White, User Color) ,Stop Stand Alone, Timer and Color Settings functions while using the UP/Down arrows and confirm by pressing ENTER or jump back by pressing ESC.

To finally use Stand Alone programs please make sure either DMX, CRMX RX or BLE is connected to the fixture, as these protocols have priority.

#### **Stop Stand Alone**

To stop a running Stand Alone mode immediately, please select "Stop Stand Alone" and confirm by pressing ENTER. The display will automatically jump back to level 1.

Level 1 Level 2



#### Auto\*

Select "Auto" by using the up/down arrows and press ENTER. Here at sub-menu (level 3), you can choose between 40 different Auto Programs for Center / Halo only, Center & Halo together and Stop Program. Using the Up/Down arrows you can select one of the 40 auto programs and confirm by pressing ENTER or step back by ESC.

After confirming your preferred Auto Program, you can now adjust speed and brightness at level 4. To adjust speed, please use the UP / DOWN arrows to select the menu item "Speed", and confirm with ENTER. After use UP / DOWN arrows to adjust the speed value between 000-100 and confirm by ENTER or jump back by ESC.

To adjust brightness please select "Dim" as per the procedure previously described and confirm with ENTER. After use UP / DOWN arrows again to adjust the brightness value between 000-100 and confirm by ENTER or jump back by ESC. Once it's confirmed or denied the display will automatically jump back to level 3.

To stop running a selected auto program please chose "Stop Program" at level 3 or "Stop Stand Alone" at level 2. For returning back to homescreen please press ESC three times.

At homescreen the selected Stand Alone mode "Auto" and the selected program will be displayed.

#### (i) \*Note:

Using arrows UP /DOWN at homescreen Auto programs can be directly changed according to the list.

#### Level 1

## DMX Mode Stand Alone Slave Settings System Info

#### Level 2

| Stand Alone Mode |
|------------------|
| Cton Ctand Alona |
| Stop Stand Alone |
| Auto             |
| Editor           |
| Color Macro      |
| Quick Color      |
| Tunable White    |
| User Color       |
| Timer            |
| Color Settings   |

#### Level 3

| Auto |                                 |  |  |  |  |
|------|---------------------------------|--|--|--|--|
| _    | Center<br>Halo<br>Center & Halo |  |  |  |  |
|      |                                 |  |  |  |  |

#### Level 4

# Stop Program 7-Color Fade 7-Color Jump 15-Color Jump Police RB Police B Candle Light Fireworks Red Carpet

Center

#### Level 5

Welding

| Program        |                  |  |  |  |  |  |  |
|----------------|------------------|--|--|--|--|--|--|
| <b>→</b> Speed | <0-100>          |  |  |  |  |  |  |
|                | (Default 50)     |  |  |  |  |  |  |
| Dim            | <0 <b>-100</b> > |  |  |  |  |  |  |

#### Level 4

| Halo                        |  |
|-----------------------------|--|
| Stop Program                |  |
| 7-Color Fade                |  |
| 7-Color Jump                |  |
| 15-Color Fade               |  |
| 15-Color Jump               |  |
| 7-Color Chase / Fade        |  |
| 7-Color Chase / Jump        |  |
| 15-Color Chase / Fade       |  |
| 15-Color Chase / Jump       |  |
| Rainbow                     |  |
| Random Pixel Strobe/10.000K |  |
| Pixel Strobe/Random Color   |  |
| Candle Light                |  |
| Fire                        |  |
| Ice                         |  |
| Fireworks                   |  |
| Red Carpet                  |  |
| Welding                     |  |
|                             |  |

#### Level 5

| Program        |              |  |  |  |  |  |
|----------------|--------------|--|--|--|--|--|
| <b>→</b> Speed | <0-100>      |  |  |  |  |  |
|                | (Default 50) |  |  |  |  |  |
| Dim            | <0-100>      |  |  |  |  |  |

#### Level 4

| Halo  |
|---|
| Stop Program 7-Color Fade / Uniform 7-Color Fade / Offset 7-Color Fade / Rainbow 7-Color Jump / Uniform 7-Color Jump / Offset 15-Color Fade / Uniform 15-Color Fade / Rainbow 15-Color Fade / Rainbow 15-Color Jump / Uniform 15-Color Jump / Uniform 15-Color Jump / Uniform 15-Color Jump / Offset Fireworks Red Carpet Welding |
|   |

#### Level 5

| Program      |              |  |  |  |  |  |  |
|--------------|--------------|--|--|--|--|--|--|
| → Speed      | <0-100>      |  |  |  |  |  |  |
|              | (Default 50) |  |  |  |  |  |  |
| Dim (Center) | <0-100>      |  |  |  |  |  |  |
| Dim (Halo)   | <0-100>      |  |  |  |  |  |  |

#### Editor\*

At Editor you have up to three customizable programs which can be defined and run from the menus.

Each of the three values contains twenty four user-definable scenes with its own values for RGBL (RAW) or RGB (Calibrated) and shutter, playing continuously in a loop. Each scene has a definable fade-in time for the transition from one color to the other and wait-time.

To define a program please press ENTER to access to main menu (level 1).

While using the UP / DOWN arrows, please select the menu item "Stand Alone" and confirm by pressing ENTER.

Select "Editor" by using the up/down arrows and press ENTER.

Here at sub-menu (level 3) you can choose between Program 1-3, Dimmer and Stop Program.

Using the Up/Down arrows you can select program 1, 2 or 3 and confirm by pressing ENTER or step back by ESC.

After confirming your preferred program, you can now choose between Scene 1-24.

Select one of the scenes and press ENTER or step back by ESC.

At level 5 you can now set your color, shutter and fade / wait time in minutes and seconds. For creating a color jump please set value for "Fade Time" to 0, and "Wait Time" to at least 1 second.

Once it's set your first scene is programmed.

You can now jump back to level 3 by using ESC. Here your program will starts automatically.

For creating more scenes please use the same procedure.

To stop an active program please press ESC and select "Stop Program" at level 3 or "Stop Stand Alone" at level 2.

To start again, please re-select your preferred program, it will starts automatically again.

To adjust the master brightness for program 1-3, you can use the item "Dimmer" at level 3 and select between 000-100 and confirm by ENTER or jump back by ESC.

① \*Note: Once "Color Calibration" is selected under "Color Settings" inside Stand Alone, only values for RGB for the center LED are available here.

Using UP / DOWN arrows at homescreen Editor program can be directly changed according to the list. For choosing the right strobe effect please follow the Strobe Channel from our DMX chart at the end of this manual.

| Level 1                                | Level 2   | Level 3  | Level 4                               | Level 5   |
|--|---|--|---------------------------------------|---|
| Menu                                   | Stand Alone Mode  | Editor   | Program                               | Scene   |
| DMX Mode  Stand Alone Slave Set- tings | Stop Stand Alone Auto  Editor Color Macro Quick Color Tunable White User Color Timer Color Settings | Program 1 Program 2 Program 3 Dim <0-100> Stop Program | Scene 1 Scene 2 Scene 3max. 24 Scenes | Red (Center) Green (Center) Blue (Center) Lime (Center) Red (Halo) Green (Halo) Blue (Halo) |

#### Color Macro\*

44 different color macros (34x matched LEE color filters, 4 LED colors and 6 different Whites) are available as presets. For each the brightness can be adjusted separately.



To select a color macro please press ENTER to access to main menu (level 1).

While using the UP / DOWN arrows select the menu item "Stand Alone" and confirm

by pressing ENTER. After please select the item "Color Macro" by using the up/down arrows and press ENTER again. Using UP and DOWN controls, select "Center" or "Halo" and confirm by pressing ENTER again.

At level 4 select your desired color preset and confirm with ENTER, adjust the brightness for the color preset between 000-100. Confirm by ENTER. For color blackout choose the item "Color Off".

① Note: Using UP / DOWN arrows at homescreen Color Macros can be changed according to the list.

Level 4

| Gels -<br>Color Macros for Standalone Mode |                   |                | Gels -<br>Color Macros for Standalone Mode |                | Gels -<br>Color Macros for Standalone Mode |      |                           |                |
|--|-------------------|----------------|--|----------------|--|------|---------------------------|----------------|
| Pos.                                       | Gel Name          | Color Number   | Pos.                                       | Gel Name       | Color Number                               | Pos. | Gel Name                  | Color Number   |
| 1  | Red               | 100% Red LED   | 17   | jade           | LEE 323                                    | 33   | Special Med Lavender      | LEE 343        |
| 2  | Fire              | LEE 019        | 18   | Blue           | 100% Blue LED                              | 34   | Ultimate Violet           | LEE 707        |
| 3  | Medium Red        | LEE 027        | 19   | Sky Blue       | LEE 068                                    | 35   | Magical Magenta           | LEE 795        |
| 4  | Primary Red       | LEE 106        | 20   | Tokyo Blue     | LEE 071                                    | 36   | Chrysalis Pink            | LEE 798        |
| 5  | Med Amber         | LEE 020        | 21   | Light Blue     | LEE 118                                    | 37   | Specia KH Lavender        | LEE 799        |
| 6  | Dark Amber        | LEE 022        | 22   | Marine Blue    | LEE 131                                    | 38   | Bulb White                | 2700K          |
| 7  | Deep Amber        | LEE 104        | 23   | Med Blue       | LEE 132                                    | 39   | Halogen White             | 3200K          |
| 8  | Orange            | LEE 105        | 24   | Congo Blue     | LEE 181                                    | 40   | Neutral White             | 4200K          |
| 9  | Deep Golden Amber | LEE 135        | 25   | Mikkel Blue    | LEE 716                                    | 41   | Daylight White            | 5600K          |
| 10   | Yellow            | LEE 101        | 26   | Rose Pink      | LEE 002                                    | 42   | Cold White I              | 6000K          |
| 11   | Green             | 100% Green LED | 27   | Med Pink       | LEE 036                                    | 43   | Cold White II             | 6300K          |
| 12   | Lime Green        | LEE 088        | 28   | Light Lavender | LEE 052                                    | 44   | Amber (only if available) | 100% Amber LED |
| 13   | Moss Green        | LEE 089        | 29   | Lavender       | LEE 058                                    | 45   | Lime (only if available)  | 100% Lime LED  |
| 14   | LEE Green         | LEE 121        | 30   | Magenta        | LEE 113                                    | 46   | Cyan (only if available)  | 100% Cyan LED  |
| 15   | Primary Green     | LEE 139        | 31   | Mauve          | LEE 126                                    |      |                           |                |
| 16   | las Green         | LEE 738        | 32   | Smokev Pink    | LEE 127                                    |      |                           |                |

#### **Quick Color\***

The standalone mode "Quick Color" allows a direct adjustment of the single LED colors R, G, B, L Dimmer and Shutter.

Level 1 Level 2 Level 3

| Menu                    |  |
|-------------------------|--|
| DMX Mode  Stand Alone   |  |
| Slave                   |  |
| Settings<br>System Info |  |
| System Info             |  |

| Stand Alone Mode  |
|---|
| Stop Stand Alone Auto Editor Color Macro  Quick Color Tunable White User Color Timer Color Settings |
|   |

| Quick  | Color                                    |
|--|--|
| Dimmer (C)<br>Dimmer (H)<br>Shutter<br>Red (C) | <0-255><br><0-255><br><0-255><br><0-255> |
| Green (C)                                      | < <b>0</b> -255>                         |
| Blue (C)                                       | < <b>0</b> -255>                         |
| Lime (C)                                       | < <b>0</b> -255>                         |
| Red (H)  | < <b>0</b> -255>                         |
| Green (H)                                      | < <b>0</b> -255>                         |
| Blue (H)                                       | < <b>0</b> -255>                         |

To adjust your Quick Color please press ENTER to access to main menu (level 1).

While using the UP / DOWN arrows select the menu item "Stand Alone" and confirm

by pressing ENTER. After please select the item "Quick Color" by using the up/down arrows and press ENTER again. Using UP and DOWN controls, select your desired color and confirm with ENTER.

After you can adjust the brightness for the color between 000-255 and confirm by ENTER.

Besides the individual color mix also a master dimmer for Center- and Halo LED can be adjusted between 000-100. For strobe effects please adjust the Shutter value between 000-255.

① \*Note: Please see detailed explanation for strobe effects inside DMX chart at the end of this manual. If "Factory Calibration" is selected in "Color Settings" only R,G,B is available here.

Using UP/DOWN arrows at homescreen you can change Quick Color's dimmer value.

#### Tunable White\*

The standalone mode "Tuneable White" allows the color temperature (CCT) to be adjusted from 2.000K – 10.000K in 100K steps. Besides brightness and shutter also a +/- green and magenta correction is available.

Level 1 Level 2 Level 3

| Menu   |  |
|--|--|
| DMX Mode  Stand Alone Slave Settings System Info |  |
|  |  |

| Stand Alone Mode   |  |
|--|--|
| Stand Alone Mode  Stop Stand Alone Auto Editor Color Macro Quick Color  Tunable White User Color Timer |  |
| Timer<br>Color Settings  |  |
|  |  |

| Tunc                             | able White                                     |
|----------------------------------|--|
| CCT<br>TINT<br>Dimmer<br>Shutter | <5600><br><000> (+/-127)<br><0-255><br><0-255> |
|                                  |  |

Starting from home screen press ENTER to access to main menu (level 1).

While using the UP / DOWN arrows select the menu item "Stand Alone" and confirm by pressing ENTER.

After please select the item "Tunable White" by using the up/down arrows and press ENTER again.

Using UP and DOWN controls to select your desired menu item, confirm by ENTER and adjust the desired value by up and down controls and confirm all entries with ENTER.

#### (i) \*Note:

Tint values

000 = no function/neutral

001 - 127 = + green -001 to - 127 = - green

① \*Note: Using UP/DOWN arrows at homescreen the selected CCT value can be changed in +/- 100K steps. Shutter: Please see detailed explanation for strobe effects inside DMX chart at the end of this manual.

Tunable White is only available for Center LED.

#### **User Color\***

The standalone mode "User Color" allows to store up to 5 customized color presets out of Red, Green, Blue and Lime,

Level 1 Level 2 Level 3 Level 4

| Menu  | Stand Alone Mode   | User Color                              | User C  | Color   |
|---|--|---|---|---|
| DMX Mode  Stand Alone Slave Settings System Info  brightness and shutter. | Stop Stand Alone Auto Editor Color Macro Quick Color Tunable White User Color Timer Color Settings | Color 1 Color 2 Color 3 Color 4 Color 5 | Dimmer (C) Dimmer (H) Shutter Red (C) Green (C) Blue (C) Lime (C) Red (H) Green (H) | <0-255> <0-255> <0-255> <0-255> <0-255> <0-255> <0-255> <0-255> <0-255> <0-255> |
| '   |  | -                                       | Blue (H)  | < <b>0</b> -255>  |

To define a User Color please press ENTER to access to main menu (level 1).

While using the UP / DOWN arrows, please select the menu item "Stand Alone" and confirm by pressing ENTER.

Select the item menu "User Color" by using the up/down controls and press ENTER.

Using UP and DOWN select your desired preset number (Color 1 -5) and confirm with ENTER.

Use UP and DOWN controls to select your desired color, confirm by ENTER and adjust the value by up and down controls between 000-255 and confirm all entries with ENTER.

With Dimmer for Center- and Halo LED you can adjust the allover brightness of your User Color. Shutter allows several strobe effects. Once your color mix is ready, jump back by ESC. Your individual color is stored under the selected color preset now.

① \*Note: All five User Colors are also available by DMX at Color Macro channel. Using one of the RGB DMX modes, only User Colors mixed out of RGB values are available. For Direct modes, both RGB and RGBL User Colors are available.

For detailed information please see Color Macro Chart at the end of this manual.

Using UP/DOWN arrows at homescreen the Color Macros can be changed according to the list.

Shutter: Please see detailed explanation for strobe effects inside DMX chart at the end of this manual.

#### Timer\*

Via the internal timer function, all Stand Alone modes except "Auto" and "Editor" can be conveniently faded in and out after the function is enabled in the previously activated standalone mode, without the need for an external controller. Also it remains active even the fixture is switched off and restarted. Simultaneously, the timer function is available via cable as well as via wireless DMX for master & slave operation.

The fade-in time can be set from 0 to 60 minutes, the dwell time from 1 to 24 hours and the fade-out time from 0 to 60 minutes

Level 1 Level 2 Level 3

| Level 1  | Level 2  | Level 3   |  |
|--|--|---|--|
| Menu   | Stand Alone Mode   | Timer   |  |
| DMX Mode  Stand Alone Slave Settings System Info | Stop Stand Alone Auto Editor Color Macro Quick Color Tunable White User Color Timer Color Settings | Timer <on off=""> Fade In &lt;0-60 min&gt; 1 minute steps Dwell Time &lt;1-24h&gt; 1 hour steps Fade Out &lt;0-60 min&gt; 1 minute steps</on> |  |

To select "Timer" please press ENTER to access to main menu (level 1). While using the UP / DOWN arrows, please select the menu item "Stand Alone" and confirm by pressing ENTER.

Select the item menu "Timer" by using the up/down controls and press ENTER. Now you can activate / deactivate the Timer function, select "Fade In", "Dwell Time" or "Fade Out" for the individual settings and confirm with ENTER. In each case a three-digit number field will be displayed. Use UP and DOWN to set the value as required from 000 to 060 minutes for "Fade In" and "Fade Out", or 001 to 024 hours for the "Dwell Time". Confirm by pressing ENTER again. After all time settings have been configured, please activate the timer function by selecting the submenu item "Timer On/Off" using UP and DOWN, confirm with ENTER, select "On" and confirm with ENTER again.

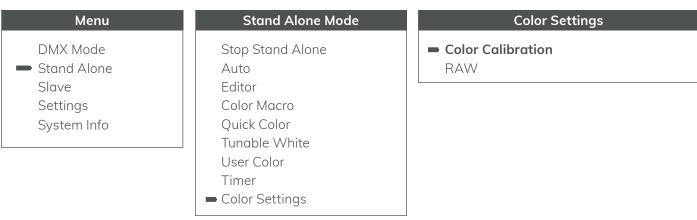
To disable the timer function, please select "Off" and confirm by ENTER.

① \*Note: Please don't forget to select one of the Stand Alone modes for "Startup Mode" at "Settings".

#### Color Settings\*

Here at "Color Settings" you can chose your preferred working color mode for all Stand Alone color modes. Either "Color Calibration" or "RAW". Full Calibration of R, G, B and L for a maximum of color consistency from unit to unit. Please note If this function is activated only RGB is available at User Color and Quick Color. For a maximum of saturation please chose RAW mode.


Level 1 Level 2 Level 3



#### 5.4.4 Slave Mode\*

Slave Mode allows same model fixtures to be controlled by the "Master" fixture via DMX or wireless DMX (CRMX). The "Master" device should run in Stand Alone mode, all "Slave" devices should set to "Slave".

#### Level 1



To select "Slave" please press ENTER to access to main menu (level 1).

While using the UP / DOWN arrows, please select the menu item "Slave" and confirm by pressing ENTER. Now this unit is set to "Slave". Please connect the slave and the master devices (same model) either with a DMX cable or via wireless DMX and enable one of your preferred standalone mode on the master device. Once the Stand Alone mode is activated all slave devices will follow the master device. For using Master & Slave function via wireless DMX (CRMX), please activate CRMX transmit function at Master unit and CRMX receive function at all "Slave" units. For detailed CRMX information please read chapter "Wireless DMX".

i) Note: All devices should use same software version.

#### 5.4.5 Settings

#### Level 1

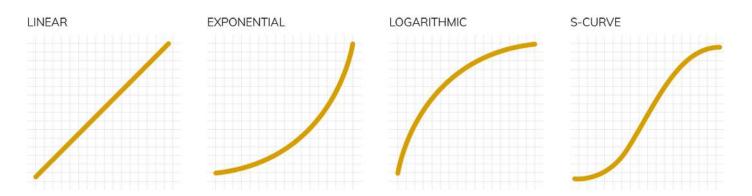
| Menu  |
|---|
| DMX Mode Stand Alone Slave Settings System Info |

| Main Menu | Menu level 2                             | Menu level 3    | Menu level 4   | Description  |
|-----------|--|-----------------|--|--|
|           |  | CRMX            | <on off=""></on>   | On=CRMX enabled / Off= CRMX disabled   |
|           |  | Operating Mode  | <receive transmit=""></receive>  | Receive= CRMX module as Receiver<br>Transmit= CRMX module as Transmitter   |
|           |  | Transmit Link   | <no yes=""></no>   | Yes= pair with CRMX devices. CRMX must be activated on all devices and the pairing must be picked up by a transmitter (Receive Reset). No= Linking disabled  |
|           |  | Receive Reset   | <no yes=""></no>   | Yes = retain transmitter pairing No = do not retain transmitter pairing  |
|           | Wireless DMX                             | Pass to DMX Out | <no yes=""></no>   | Yes= incoming wireless DMX and BLE signal will<br>be passed to wired DMX out<br>No= incoming wireless DMX and BLE signal will<br>not be passed to wired DMX out  |
|           |  | Signal Strength | 0-100  | CRMX signal strength   |
|           |  | BLE             | <on <b="">off&gt;</on>   | On= BLE enabled / Off= BLE disabled  |
|           |  | BLE Link        | <no yes=""></no>   | Link = starts bluetooth advertising for at least 1 minute  |
|           |  | BLE Password    | <000000>   | Set 6-digits user Password for connection to your mobile device (ROXXAPP)  |
| Settings  | Battery                                  | Runtime         | 4 Hours 6 Hours 8 Hours 10 Hours 12 Hours 14 Hours 16 Hours 18 Hours 20 Hours 24 Hours | "Off" for maximum of brightness.<br>Set runtime in 2h increments, based on fully<br>charged battery  |
|           |  | Charging        | Continous  | Continous: charging up to 100% capacity, for short and medium term fixture storage.  |
|           |  |                 | Storage  | Charging up to just 40% capacity. Recommended for long term fixture storage and thus preserves the life of the battery. Once battery is charged to 40% the display backlight will be switched off automatically. |
|           | Display                                  | Display         | <on <b="">off&gt;</on>   | On= Flip control panel display by<br>180° (e.g. for overhead installation)<br>Off= normal control panel dispaly  |
|           |  | Backlight       | <on <b="">off&gt;</on>   | On= controls permanent on, display itself will deactivate after 60 minues of incativity Off= controls and display deactivation after approximately 1 minute of inactivity  |
|           |  | Auto Lock       | <on <b="">off&gt;</on>   | On= Automatically locks the controls after approximately 1 minute of inactivity. After attempted input the display shows: "Locked!" Unlock process: press arrows up, down, up, down consecutively                |
|           |  | DMX             |  |  |
|           |  | Auto            |  |  |
|           | Startup Mode                             | Editor          |  |  |
|           | (using last adjust-<br>ments of specific | Color Macro     |  | Select your default operating mode when fixture is powered on  |
|           | Standalone Modes)                        | Quick Color     |  |  |
|           |  | Tunable White   |  |  |
|           |  | User Color      |  |  |

|          |   | Hold             |  | Hold= last command retains   |
|----------|---|------------------|--|--|
|          | DMX Fail  | Blackout         |  | Blackout= Activates Blackout   |
|          |   | Emergency Light  |  | Emergency Light= Fixtures changes to 5600K   |
|          |   | Hold             |  | Hold= last command retains   |
|          | AC Fail   | Blackout         |  | Blackout= Activates Blackout   |
|          |   | Emergency Light  |  | Emergency Light= Fixtures changes to 5600K   |
| Settings |   | Linear           |  | Linear= Light intensity increases linear with DMX value  |
|          |   | Exponential      |  | Exponential= Light intensity can be set more smooth at lower DMX values and broadly at higher DMX values.  |
|          | Dimmer Curve  | Logarithmic      |  | Light intensity can be broadly adjusted at lower DMX values and more smooth at higher DMX values   |
|          |   | S-Curve          |  | Light intensity can be adjusted smoothly at lower and higher DMX values and broadly at medium DMX values   |
|          |   | LED              |  | The LED responds abruptly to it's DMX values   |
|          | Dimmer Response   | Halogen          |  | The LED responds similar to a halogen fixture with soft changes at brightness.   |
|          |   | Full Calibration | Color & CCT Calibration  |  |
|          | Color Calibration   | CCT Calibration  | CCT only (RAW Colors)  |  |
|          | RAW Balance<br>(affects RAW Mode<br>in DMX and Stand<br>Alone Modes | RAW              |  | (R,G,B,L with maximum value of brightnes)  |
|          |   | User Calibration | Red (C) <0-255><br>Green (C)<0-255><br>Blue (C) <0-255><br>Lime (C) <0-255><br>Red (H) <0-255><br>Green (H)<0-255><br>Blue (H) <0-255> |  |
| Settings |   | 800 Hz           |  |  |
|          |   | 1200 Hz          |  |  |
|          | LED English   | 2000 Hz          |  |  |
|          | LED Frequency   | 3600 Hz          |  | Select preferred LED PWM frequency   |
|          |   | 12000 Hz         |  |  |
|          |   | 25000 Hz         |  |  |
|          |   | Factory Reset    | Are you sure to reset?<br>Confirm by pressing EN-<br>TER, cancel with ESC  | Restores all factory defaults including User<br>Colors, but no User defaults.  |
|          | Factory / User Reset  | User Reset       | Are you sure to reset?<br>Confirm by pressing<br>ENTER,<br>cancel with ESC   | Restores all User Reset according to the User<br>Preset List. Timer Function and DMX adress<br>restore to Factory default. Once User Reset is<br>activated a fixture self test will start. |

| Main Menu | Menu level 2            | Menu level 3     | Menu level 4          | Menu Level 5   | Description               |
|-----------|-------------------------|------------------|-----------------------|--|---------------------------|
|           |                         |                  | DMX Mode.             | 3CH CCT/8CH Color Macro/6CH RGB/9CH RGB/10CH RGB/10CH RGB/19CH RGB/28CH PATTERN/80CH PIXEL/7CH DIRECT/11CH DIRECT/20CH DIRECT/23CH DIRECT/29CH PATTERN |                           |
|           |                         |                  | CRMX                  | <on off=""></on>   |                           |
|           |                         |                  | CRMX Operating Mode.  | <receive transmit=""></receive>  |                           |
|           |                         |                  | CRMX Receive Reset.   | <no yes=""></no>   |                           |
|           |                         |                  | BLE                   | <on off=""></on>   |                           |
|           |                         |                  | BLE Link              | <no yes=""></no>   |                           |
|           |                         |                  | BLE Password          | <000000>   |                           |
|           | Factory /<br>User Reset |                  | CRMX Pass to DMX Out. | <no td="" yes)<=""><td></td></no>  |                           |
|           |                         |                  | Runtime               | <off 4-24h=""> (8hours default)</off>  |                           |
| Cottings  |                         | Lloor Roset List | Charging              | <continous storage=""></continous>   | Select your<br>User Reset |
|           |                         | User Reset List  | Backlight             | <on off=""></on>   | _ defaults                |
|           |                         |                  | Auto Lock             | <on off=""></on>   |                           |
|           |                         |                  | Startup Mode          | <dmx auto="" color="" editor="" macro,<br="">Quick Color, Tunable White User<br/>Color&gt;</dmx>   |                           |
|           |                         |                  | DMX Fail              | < <b>Hold</b> /Blackout/Emergency<br>(5600K)>  |                           |
|           |                         |                  | AC Fail               | < <b>Hold</b> /Blackout/Emergency<br>(5600K)>  |                           |
|           |                         |                  | Dimmer Curve          | <linear, exponential,="" logarithmic,<br="">S-Curve&gt;</linear,>  |                           |
|           |                         |                  | Dimmer Response       | <led, halogen=""></led,>   |                           |
|           |                         |                  | Color Calibration     | Full Calibration / CCT Calibration   |                           |
|           |                         |                  | RAW Balance           | RAW / User Calibration   |                           |
|           |                         |                  | LED Frequency         | <800Hz, <b>1200Hz</b> , 2000Hz, 3600Hz, 12000Hz, 25000Hz>  |                           |

#### **Dimmer Curves**



#### 5.4.6 System Info

#### Level 1

| Menu                 |  |
|----------------------|--|
| DMX Mode             |  |
| Stand Alone<br>Slave |  |
| Settings             |  |
| System Info          |  |

| Main Menu      | Menu level 2     | Menu level 3                                | Menu level 4  |  |
|----------------|------------------|---|---|--|
| System<br>Info | Firmware Version | VX.XX                                       | Display installed firmware version                    |  |
|                | Serial Number    | 103xxxxxxxx                                 |   |  |
|                | RDM UID          | 0X6a6a0103xxxx                              | Display unique RDM ID for identification              |  |
|                | Temperatures     | Celsius LED: XXX°C or Fahrenheit LED: XXX°F | Display fixture temperature by celsius and fahrenheit |  |
|                | Power on Time    | Total: xxxxxhours                           | Display fixture total power on time                   |  |
|                | LED on Time      | Total: xxxxxhours                           | Display LED total power on time                       |  |
|                | Voltage          | x Voltage                                   | Display the Battery Voltage                           |  |
|                | Errors           | Errors information                          | Display error codes                                   |  |

#### **6. ACCESSORIES**

#### 6.1 Filters (Light Shaping Diffusors)

Available filters for ROXX FLEX series with order numbers:



| Filter 5°       | Art.: 12907800 |  |  |
|-----------------|----------------|--|--|
| Filter 10°      | Art.: 12907900 |  |  |
| Filter 20°      | Art.: 12908000 |  |  |
| Filter 5° x 20° | Art.: 12908100 |  |  |
| Filter 5° x 30° | Art.: 12908200 |  |  |
| Filter Batwing  | Art.: 12909600 |  |  |

#### Filter matrix:

| Filter<br>(Light Shaping<br>Diffusors) | Beam /<br>Field Angle         | Diameter @ 3m<br>(beam angle / field angle) | B.FLEX Illuminance @ Full / 3m | B.FLEX mini<br>Illuminance @ Full / 3m | E.FLEX / A.FLEX Illuminance @ Full / 3m |
|--|-------------------------------|---|--------------------------------|--|---|
| Native<br>(TIR Lens only)              | 2,7° / 4,2°                   | 28 / 45cm                                   | 10.700lx                       | 5.200lx                                | 10.700lx                                |
| 5° Filter                              | 4,8°/9,1°                     | 50/96cm                                     | 2410lx                         | 1353lx                                 | 2410lx                                  |
| 10° Filter                             | 10,1°/21,5°                   | 106 / 228cm                                 | 625lx                          | 334lx                                  | 625lx                                   |
| 20° Filter                             | 21,3° / 42,3°                 | 226 / 464cm                                 | 150lx                          | 96lx                                   | 150lx                                   |
| 5° x 20° Filter                        | 5,1° / 12,1°<br>18,5° / 31,3° | 54/ 128cm<br>196 / 336cm                    | 700lx                          | 380lx                                  | 700lx                                   |
| 5° x 30° Filter                        | 5,9° / 20,6°<br>21,7° / 42,1° | 62 / 218cm<br>230 / 462cm                   | 445lx                          | 244lx                                  | 445lx                                   |
| Batwing                                | n.a.<br>(Effect Filter)       | n.a.<br>(Effect Filter)                     | n.a.<br>(Effect Filter)        | n.a.<br>(Effect Filter)                | n.a.<br>(Effect Filter)                 |

#### 6.2 More accessories



#### Filter

Filter 5° Art.: 12907800
Filter 10° Art.: 12907900
Filter 20° Art.: 12908000
Filter 5° x 20° Art.: 12908100
Filter 5° x 30° Art.: 12908200
Batwing Art.: 12909600



#### Tubes

Tube XS Art.: 12907201
Tube S Art.: 12907301
Tube M Art.: 12907401
Tube L Art.: 12907501
Tube XL Art.: 12907601
Tube XXL Art.: 12907701





Art.: 12908502



Halo

Art.: 12908601



Half Anti-Glare Art.: 12908301



Full Anti-Glare Art.: 12908401



Yoke silver Art.: 12907004



Yoke black Art.: 12907001



Groundplate Art.: 12908801



Base Extension Art.: 12908701



Ground Spike Art.: 12909701



Touring PSU Set B.FLEX Mini Art.: 12909231 EU

Art.: 12909231 LO



Touring PSU Set

**B.FLEX** 

Art.: 12909331 EU Art.: 12909332 INT



Single PSU B.FLEX Art.: 12909100



Single PSU B.FLEX mini Art.: 12909000



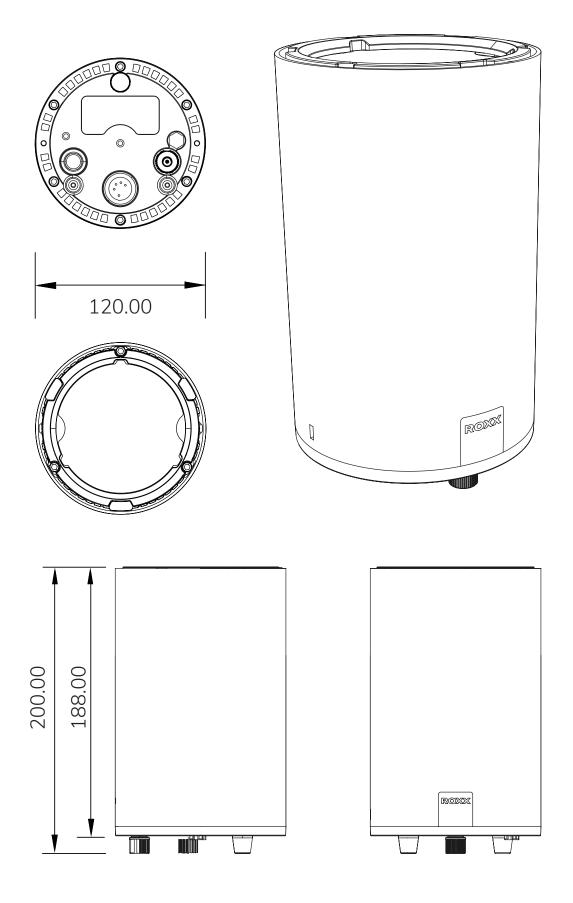
Safety Cable Tubes Art.: 12908900



M4 Adapter Art.: 12909800

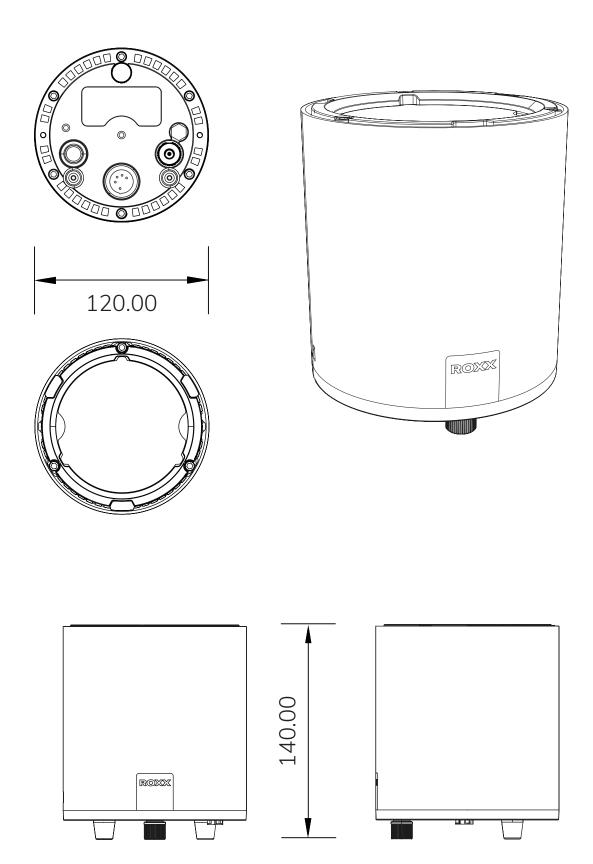
#### 7. TECHNICAL DATA / DIAGRAMS

#### 7.1 Technical drawings and measurements - B.FLEX



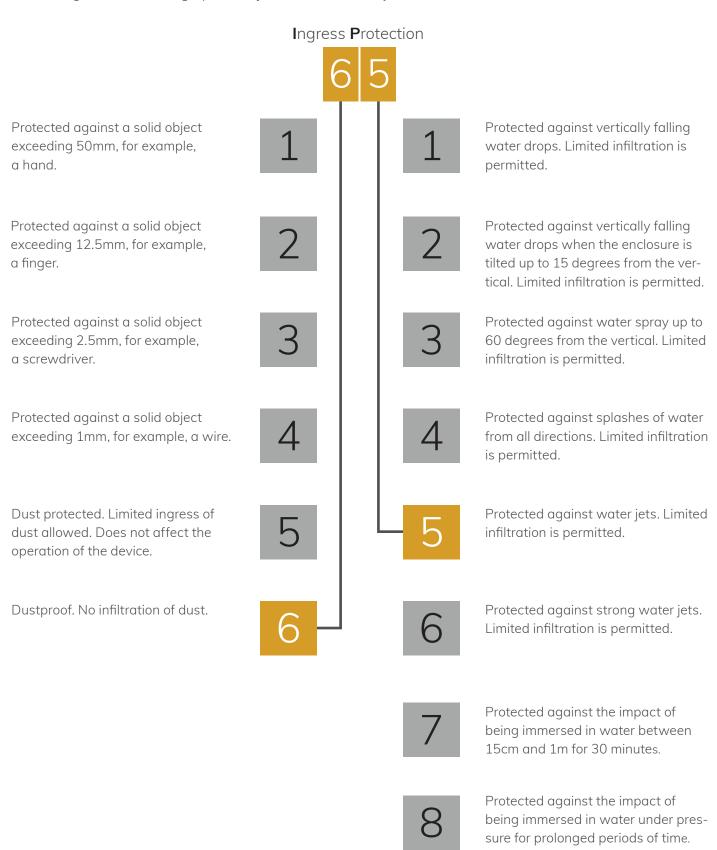
#### 7. TECHNICAL DATA / DIAGRAMS

#### 7.1 Technical drawings and measurements - B.FLEX-mini



#### 7.2 IP Rating

ROXX products conform to officially classified IP standard levels. B.FLEX/B.FLEX mini is rated to IP65 when using the covers for the housing parts. IP stands for Ingress Protection and IP65, according to classified standard, means shielded against dust and high-pressure jets of water from any side.



#### 7.3 Technical Data - B.FLEX

| Photometrics   |   |  |  |  |
|--|---|--|--|--|
| LED expected lifetime                                | 50.000 hours  |  |  |  |
| Lightsource  | 1x40W RGBL  |  |  |  |
| Type of optical system                               | Total Internal Reflection lens (TIR)  |  |  |  |
| LED PWM Frequency                                    | selectable 800Hz, 1.200Hz, 2.000Hz, 3.600Hz, 12kHz, 25kHz   |  |  |  |
| Beam angles (50%)                                    | 2,7° (native) 4,8° (with 5° Filter) 10,1° (with 10° Filter) 21,3° (with 20° Filter) 5,1° / 18,5° (with elliptical Filter 5°x20°) 5,9° / 21,7° (with elliptical Filter 5°x30°)   |  |  |  |
| Maximum field angle (10%)                            | 4,2° (native) 9,1° (with 5° Filter) 21,5° (with 10° Filter) 42,3° (with 20° Filter) 12,1° / 31,3° (with elliptical Filter 5°x20°) 20,6° / 42,1° (with elliptical Filter 5°x30°) |  |  |  |
| Color temperature range                              | 2.000-10.000K   |  |  |  |
| CRI/Ra   | 88  |  |  |  |
| TLCI   | 75  |  |  |  |
| Efficancy (max)                                      | 25,22 lm/W  |  |  |  |
| Luminous flux  | 1.085 lm  |  |  |  |
| illuminance Lux @ 3m (2,7° native)                   | 10.700lx  |  |  |  |
| illuminance Lux @ 3m (with 5° Filter)                | 2410lx  |  |  |  |
| illuminance Lux @ 3m (with 10° Filter)               | 625lx   |  |  |  |
| illuminance Lux @ 3m (with 20° Filter)               | 150lx   |  |  |  |
| illuminance Lux @ 3m (with elliptical Filter 5°x20°) | 700lx   |  |  |  |
| illuminance Lux @ 3m (with elliptical Filter 5°x30°) | 445lx   |  |  |  |
| Thermal Characteristics                              |   |  |  |  |
| Cooling  | combination of heatpipe & convection cooling  |  |  |  |
| Humidity (max.)                                      | 95%   |  |  |  |
| Temperature range, Operating on Battery              | -20°C to 40°C   |  |  |  |
| Temperature range, Start-Up on Battery               | -20° to 40°C  |  |  |  |
| Temperature range, Operating on DC Power Supply      | 0°C to 40°C   |  |  |  |
| Temperature range, Start-Up on DC Power Supply       | 0°C to 40°C   |  |  |  |
| Temperature range, Storage                           | -10°C to 25°C   |  |  |  |
| Temperature range, Charging                          | 0°C to 40°C   |  |  |  |
| Thermal Protection                                   | Automatic overtemperature protection  |  |  |  |
| Dimensions & Weight                                  |   |  |  |  |
| IP class   | IP65  |  |  |  |
| Body material  | Aluminum, Nylon   |  |  |  |
| Lens material  | Tempered glass front  |  |  |  |
| Net dimensions (w x h x d)                           | 120 x 200 x 120mm   |  |  |  |
| Net dimensions inches                                | 4,72 x 7,87 x 4,72 inches   |  |  |  |
| Physical Head Straight Up Height (without Yoke)      | 200mm (7,87 inches)   |  |  |  |

# 7.3 Technical Data - B.FLEX

| Physical Head Straight Up Height (including optional Yoke) | 250mm (9,84 inches)  |
|--|--|
| Net weight (without Yoke)                                  | 2,49 kg (5,49lbs)  |
| Net weight (including optional Yoke)                       | 2,85 kg (6,28lbs)  |
| Electrical Data  |  |
| Operating Volatge  | 100 – 240V 50/60Hz   |
| Max power consumption                                      | 62W  |
| Input Voltage  | 31V  |
| Battery  | 223,11Wh / Lithium-Ionen including BMS   |
| Lifetime   | 70% after 300 cycles   |
| Battery Run Time   | up to 24 hours   |
| Charging Time (nominal)                                    | 5h   |
| DMX Functions  |  |
| DMX Functions  | Dimmer Center, Dimmer Fine Center, Dimmer Halo, Dimmer Backlight Halo, Shutter Center, Shutter Halo, Shutter Backlight Halo, Duration Shutter Center, Red Center, Red Fine Center, Green Center, Green Fine Center, Blue Center, Blue Fine Center, Lime Center, Lime Fine Center, Red Halo, Green Halo, Blue Halo, Red Backlight Halo, Green Backlight Halo, Blue Backlight Halo, CTC Center, CTC Halo, CTC Backlight Halo, Color Macro Center, Color Macro Crossfade Center, Color Macro Halo, Color Macro Crossfade Backlight Halo, Effect Pattern, Effect Pattern Speed, Effect Pattern Transition, Pixel RGB 1-24, Device Settings |
| DMX channels   | 3CH CCT, 8CH COLOR MACRO, 6/9/10/19/21CH RGB, 7/11/20/23CH DIRECT, 28/29CH PATTERN, 80CH PIXEL   |
| DMX modes  | 14   |
| Protocol   | CRMX, W-DMX <sup>™</sup> G2, W-DMX <sup>™</sup> G3, W-DMX <sup>™</sup> G4, W-DMX <sup>™</sup> G4S USITT DMX512A RDM ANSI E1.20 Bluetooth Low Energy (BLE)  |
| Setting and addressing                                     | OLED graphical display / 4 controls<br>RDM ANSI E1.20  |
| Standalone mode  | Auto Program, Editor, Color Macro, Quick Color, Tunable White, User Color, Timer   |
| Wireless DMX   | Lumenradio with RDM (CRMX)   |
| indicator  | OLED graphical display   |
| controls   | 4 touch sensitive, backlighted controls  |
| Strobe   | 0-20Hz   |
| DMX I/O  | IP65 Neutrik DMX socket<br>Low-voltage socket for external power supply  |
| Power In   | IP65 Neutrik DMX socket<br>Low-voltage socket for external power supply  |
| Included / Optional  |  |
| Included items   | Single DC Power Supply, Safety Eye Bolt  |
| Optional Accessories                                       | YOKE, FILTER (5°, 10°, 20°, 5°x20°, 5°x30°, Batwing) TUBE (S, M, L, XL, XXL, HAT, GROUND PLATE, BASE EXTENSION, HALO, FULL ANTI-GLARE SHIELD, HALF ANTI-GLARE SHIELD, SPIKE, DMX Y-CABLE, SINGLE PSU, TOURING PSU SET EU / INT, M4 / 1/4" ADAPTER  |
| Color options  | Black – RAL 9004 (Standard) White – RAL 9010 (On Request) Silver (on request) Custom color – any RAL on request  |

# 7.3 Technical Data - B.FLEX

| Installation                              |  |
|---|--|
| Mounting point on fixture                 | 1x centric M4, optional M4/1/4" adapter for multifunctional clamps |
| Mounting point by optional Yoke           | centric 13mm / 1/2" hole   |
| Orientation                               | Any  |
| Rigging possibilities                     | Hanging or ceiling / pendant mount                                 |
| Safety features                           | rear mount for safety wire   |
| Minimum distance from flammable materials | 0,3 meters (11,8 inch)   |

# 7.4 Technical Data - B.FLEX mini

| Photometrics   |   |
|--|---|
| LED expected lifetime                                | 50.000 hours  |
| Lightsource  | 1x15W RGBL  |
| Type of optical system                               | Total Internal Reflection lens (TIR)  |
| LED PWM Frequency                                    | selectable 800Hz, 1.200Hz, 2.000Hz, 3.600Hz, 12kHz, 25kHz   |
| Beam angles (50%)                                    | 2,7° (native) 4,8° (with 5° Filter) 10,1° (with 10° Filter) 21,3° (with 20° Filter) 5,1° / 18,5° (with elliptical Filter 5°x20°) 5,9° / 21,7° (with elliptical Filter 5°x30°)   |
| Maximum field angle (10%)                            | 4,2° (native) 9,1° (with 5° Filter) 21,5° (with 10° Filter) 42,3° (with 20° Filter) 12,1° / 31,3° (with elliptical Filter 5°x20°) 20,6° / 42,1° (with elliptical Filter 5°x30°) |
| Color temperature range                              | 2.000-10.000K   |
| CRI/Ra   | 88  |
| TLCI   | 75  |
| Efficancy (max)                                      | 30,63 lm/W  |
| Luminous flux  | 520 lm  |
| illuminance Lux @ 3m (2,7° native)                   | 5.200lx   |
| illuminance Lux @ 3m (with 5° Filter)                | 1353lx  |
| illuminance Lux @ 3m (with 10° Filter)               | 343lx   |
| illuminance Lux @ 3m (with 20° Filter)               | 96lx  |
| illuminance Lux @ 3m (with elliptical Filter 5°x20°) | 380lx   |
| illuminance Lux @ 3m (with elliptical Filter 5°x30°) | 244lx   |
| Thermal Characteristics                              |   |
| Cooling  | combination of heatpipe & convection cooling  |
| Humidity (max.)                                      | 95%   |
| Temperature range, Operating on Battery              | -20°C to 40°C   |
| Temperature range, Start-Up on Battery               | -20° to 40°C  |
| Temperature range, Operating on DC Power Supply      | 0°C to 40°C   |
| Temperature range, Start-Up on DC Power Supply       | 0°C to 40°C   |
| Temperature range, Storage                           | -10°C to 25°C   |
| Temperature range, Charging                          | 0°C to 40°C   |
| Thermal Protection                                   | Automatic overtemperature protection  |

# 7.4 Technical Data - B.FLEX mini

| Dimensions & Weight  |  |
|--|--|
| IP class   | IP65   |
| Body material  | Aluminum, Nylon  |
| Lens material  | Tempered glass front   |
| Net dimensions (w x h x d)                                 | 120 x 140 x 120mm  |
| Net dimensions inches                                      | 4,72 x 5,51 x 4,72 inches  |
| Physical Head Straight Up Height (without Yoke)            | 140mm (5,51 inches)  |
| Physical Head Straight Up Height (including optional Yoke) | 186mm (7,32 inches)  |
| Net weight (without Yoke)                                  | 1,49 kg (3,28lbs)  |
| Net weight (including optional Yoke)                       | 1,85 kg (4,08lbs)  |
| Electrical Data  |  |
| Operating Volatge  | 100 – 240V 50/60Hz   |
| Max power consumption                                      | 35W  |
| Input Voltage  | 14V  |
| Battery  | 36,18Wh / Lithium-lonen including BMS  |
| Lifetime   | 70% after 300 cycles   |
| Battery Run Time   | up to 24 hours   |
| Charging Time (nominal)                                    | 3h   |
| DMX Functions  |  |
| DMX channels   | Dimmer Center, Dimmer Fine Center, Dimmer Halo, Dimmer Backlight Halo, Shutter Center, Shutter Halo, Shutter Backlight Halo, Duration Shutter Center, Red Center, Red Fine Center, Green Center, Green Fine Center, Blue Center, Blue Fine Center, Lime Center, Lime Fine Center, Red Halo, Green Halo, Blue Halo, Red Backlight Halo, Green Backlight Halo, Blue Backlight Halo, CTC Center, CTC Halo, CTC Backlight Halo, Color Macro Center, Color Macro Crossfade Center, Color Macro Halo, Color Macro Crossfade Backlight Halo, Effect Pattern, Effect Pattern Speed, Effect Pattern Transition, Pixel RGB 1-24, Device Settings |
| DMX modes  | 3CH CCT, 8CH COLOR MACRO, 6/9/10/19/21CH RGB, 7/11/20/23CH DIRECT, 28/29CH PATTERN, 80CH PIXEL   |
| Protocol   | 14<br>CRMX, W-DMX™ G2, W-DMX™ G3, W-DMX™ G4, W-DMX™ G4S<br>USITT DMX512A<br>RDM ANSI E1.20   |
| Setting and addressing                                     | Bluetooth Low Energy (BLE) OLED graphical display / 4 controls   |
| Standalone mode  | RDM ANSI E1.20   |
| Wireless DMX   | Auto Program, Editor, Color Macro, Quick Color, Tunable White, User Color, Timer   |
| indicator  | Lumenradio with RDM (CRMX)   |
| controls   | OLED graphical display   |
| Strobe   | 4 touch sensitive, backlighted controls  |
| DMX I/O  | 0-20Hz   |
| Power In   | IP65 Neutrik DMX socket<br>Low-voltage socket for external power supply  |

# 7.4 Technical Data - B.FLEX mini

| Included / Optional                       |   |
|---|---|
|   | Single DC Power Supply, Safety Eye Bolt   |
| Optional Accessories                      | YOKE, FILTER (5°, 10°, 20°, 5°x20°, 5°x30°, Batwing) TUBE (S, M, L, XL, XXL, HAT, GROUND PLATE, BASE EXTENSION, HALO, FULL ANTI-GLARE SHIELD, HALF ANTI-GLARE SHIELD, SPIKE, DMX Y-CABLE, SINGLE PSU, TOURING PSU SET EU/INT, M4/1/4" ADAPTER |
| Color options                             | Black – RAL 9004 (Standard) White – RAL 9010 (Standard) Silver (on request) Custom color – any RAL on request   |
| Installation                              |   |
| Mounting point on fixture                 | 1x centric M4, optional M4/1/4" adapter for multifunctional clamps  |
| Mounting point by optional Yoke           | centric 13mm / 1/2" hole  |
| Orientation                               | Any   |
| Rigging possibilities                     | Hanging or ceiling / pendant mount  |
| Safety features                           | rear mount for safety wire  |
| Minimum distance from flammable materials | 0,3 meters (11,8 inch)  |

# 7.5 DMX Chart

| 3СН ССТ            | 28CH PATTERN |
|--------------------|--------------|
| 8CH COLOR MACRO    | 80CH PIXEL   |
| 6CH RGB            | 7CH DIRECT   |
| 9CH RGB            | 11CH DIRECT  |
| 10CH RGB           | 20CH DIRECT  |
| 19CH RGB (default) | 23CH DIRECT  |
| 21CH RGB           | 29CH PATTERN |

| 3 CH C | 3 CH CCT MODE - Color Calibrated - (Halo not controlable) |           |  |                |  |
|--------|---|-----------|--|----------------|--|
| Ch.    | Function  | Value     | Setting  |                |  |
| 1      | Dimmer  | 000-255   | 0 - 100%   |                |  |
|        |   | 000 - 004 | 5600K  |                |  |
|        |   | 005-226   | 2000K-6500K linear in 20-21K steps (please see detailed CTC chart)     | acco           |  |
| 2      | CTC Center LED  | 182-182   | 5600K  | according to C |  |
|        |   | 226-226   | 6500K  |                |  |
|        |   | 227-255   | 6621K-10.000K linear in 120-121K steps (please see detailed CTC chart) | CTC d          |  |
|        |   | 0         | No function  | chart          |  |
| 1 3    | Tint Center LED (affects CTC)                             | 001-127   | Magenta -> Neutral   |                |  |
|        |   | 128-128   | Neutral  |                |  |
|        |   | 129-255   | Neutral -> Green   |                |  |

| 8 CH C | 8 CH COLOR MACRO MODE - Color Calibrated |           |  |  |
|--------|--|-----------|--|--|
| Ch.    | Function                                 | Value     | Setting                                      |  |
| 1      | Dimmer Center                            | 000-255   | 0 - 100%                                     |  |
|        |  | 000 - 019 | No function                                  |  |
|        |  | 020 - 024 | Shutter open                                 |  |
|        |  | 025 - 064 | Strobe 1 (fast ⊕ slow)                       |  |
|        |  | 065 - 069 | Shutter open                                 |  |
|        |  | 070 - 084 | Strobe 2: opening pulse (fast ⊕ slow)        |  |
| 2      | Shutter Center                           | 085 - 089 | Shutter open                                 |  |
| 2      | Snutter Center                           | 090 - 104 | Strobe 3: closing pulse (fast ⊕ slow)        |  |
|        |  | 105 - 109 | Shutter open                                 |  |
|        |  | 110 - 124 | Strobe 4: random strobe (fast ⊕ slow)        |  |
|        |  | 125 - 129 | Shutter open                                 |  |
|        |  | 130 - 144 | Strobe 5: random opening pulse (fast ⊕ slow) |  |
|        |  | 145 - 149 | Shutter open                                 |  |

| 150 - 164 Strobe 6:random closing pulse (fast ⊕ slow)  165 - 169 Shutter open  170 - 184 Strobe 7: burst pulse (fast ⊕ slow) |      |
|--|------|
|  |      |
| 1/U - 184   Strope /: burst bulse (fast $\Theta$ slow)   |      |
|  |      |
| 185 - 189 Shutter open   |      |
| 2 Shutter Center 190 - 204 Strobe 8: random burst pulse (fast ⊕ slow)  |      |
| 205 - 209 Shutter open   |      |
| 210 - 224 Strobe 9:sine wave (fast ⊕ slow)   |      |
| 225 - 229 Shutter open   |      |
| 230 - 244 Strobe 10: burst (fast ⊛ slow)   |      |
| 245 - 255 Shutter open   |      |
| 3 Color Macro Center Please use color macros from ROXX® color macro ch   | nart |
| 000 - 005 No function  Color Macro 005 105 015 105 (0.15 store)  |      |
| Crossfade Center 0,15 - 105 (0,15 steps)   |      |
| 4 (Transition Time between Color 11s - 119s (1s steps)   |      |
| Macros) 215-244 2m - 4m50s (10s steps)   |      |
| 245-255 5m - 15m (1m steps)  |      |
| 5 <b>Dimmer Halo</b> 000-255 0 - 100%  |      |
| 000 - 019 No function  |      |
| 020 - 024 Shutter open   |      |
| 025 - 064 Strobe 1 (fast ⊕ slow)   |      |
| 065 - 069 Shutter open   |      |
| 070 - 084 Strobe 2: opening pulse (fast ⊕ slow)  |      |
| 085 - 089 Shutter open   |      |
| 090 - 104 Strobe 3: closing pulse (fast ⊕ slow)  |      |
| 105 - 109 Shutter open   |      |
| 110 - 124 Strobe 4: random strobe (fast ⊕ slow)  |      |
| 125 - 129 Shutter open   |      |
| Shutter Halo  Shutter Halo  Strobe 5: random opening pulse (fast ⊕ slow)   |      |
| 145 - 149 Shutter open   |      |
| 150 - 164 Strobe 6:random closing pulse (fast ⊕ slow)  |      |
| 165 - 169 Shutter open   |      |
| 170 - 184 Strobe 7: burst pulse (fast ⊕ slow)  |      |
| 185 - 189 Shutter open   |      |
| 190 - 204 Strobe 8: random burst pulse (fast ⊕ slow)   |      |
| 205 - 209 Shutter open   |      |
| 210 - 224 Strobe 9:sine wave (fast ⊕ slow)   |      |
| 225 - 229 Shutter open   |      |
| 230 - 244 Strobe 10: burst (fast ⊕ slow)   |      |
| 245 - 255 Shutter open   |      |

| 7  | Color Macro Halo |                         | Please use color macros from ROXX® color macro chart |
|--|------------------|-------------------------|--|
| 8 (Transition Time between Color Macros) | 000 - 005        | No function             |  |
|  | 006-105          | 0,1s - 10s (0,1s steps) |  |
|  | 106-214          | 11s - 119s (1s steps)   |  |
|  | 215-244          | 2m - 4m50s (10s steps)  |  |

| 6 CH RG | 6 CH RGB MODE - Color Calibrated |         |          |
|---------|----------------------------------|---------|----------|
| Ch.     | Function                         | Value   | Setting  |
| 1       | Red (Center)                     | 000-255 | 0 - 100% |
| 2       | Green (Center)                   | 000-255 | 0 - 100% |
| 3       | Blue (Center)                    | 000-255 | 0 - 100% |
| 4       | Red (Halo)                       | 000-255 | 0 - 100% |
| 5       | Green (Halo)                     | 000-255 | 0 - 100% |
| 6       | Blue (Halo)                      | 000-255 | 0 - 100% |

| 9 CH R | 9 CH RGB MODE - Color Calibrated |         |          |
|--------|----------------------------------|---------|----------|
| Ch.    | Function                         | Value   | Setting  |
| 1      | Red (Center)                     | 000-255 | 0 - 100% |
| 2      | Red Fine (Center)                | 000-255 | 0 - 100% |
| 3      | Green (Center)                   | 000-255 | 0 - 100% |
| 4      | Green Fine (Center)              | 000-255 | 0 - 100% |
| 5      | Blue (Center)                    | 000-255 | 0 - 100% |
| 6      | Blue Fine (Center)               | 000-255 | 0 - 100% |
| 7      | Red (Halo)                       | 000-255 | 0 - 100% |
| 8      | Green (Halo)                     | 000-255 | 0 - 100% |
| 9      | Blue (Halo)                      | 000-255 | 0 - 100% |

| 10 CH F | RGB MODE - Color Ca | librated  |  |
|---------|---------------------|-----------|--|
| Ch.     | Function            | Value     | Setting                                      |
| 1       | Dimmer Center       | 000-255   | 0 - 100%                                     |
|         |                     | 000 - 019 | No function                                  |
|         |                     | 020 - 024 | Shutter open                                 |
|         |                     | 025 - 064 | Strobe 1 (fast ⊕ slow)                       |
|         | Shutter Center      | 065 - 069 | Shutter open                                 |
|         |                     | 070 - 084 | Strobe 2: opening pulse (fast ⊕ slow)        |
|         |                     | 085 - 089 | Shutter open                                 |
| 2       |                     | 090 - 104 | Strobe 3: closing pulse (fast ⊕ slow)        |
|         |                     | 105 - 109 | Shutter open                                 |
|         |                     | 110 - 124 | Strobe 4: random strobe (fast ⊕ slow)        |
|         |                     | 125 - 129 | Shutter open                                 |
|         |                     | 130 - 144 | Strobe 5: random opening pulse (fast ⊕ slow) |
|         |                     | 145 - 149 | Shutter open                                 |

|    |                 | 150 - 164 | Strobe 6:random closing pulse (fast ⊕ slow)   |
|----|-----------------|-----------|---|
|    |                 | 165 - 169 | Shutter open                                  |
|    |                 | 170 - 184 | Strobe 7: burst pulse (fast ⊕ slow)           |
|    |                 | 185 - 189 | Shutter open                                  |
|    |                 | 190 - 204 | Strobe 8: random burst pulse (fast ⊕ slow)    |
| 2  | Shutter Center  | 205 - 209 | Shutter open                                  |
|    |                 | 210 - 224 | Strobe 9:sine wave (fast ⊕ slow)              |
|    |                 | 225 - 229 | Shutter open                                  |
|    |                 | 230 - 244 | Strobe 10: burst (fast ⊕ slow)                |
|    |                 | 245 - 255 | Shutter open                                  |
| 3  | Red (Center)    | 000-255   | 0 - 100%                                      |
| 4  | Green (Center)  | 000-255   | 0 - 100%                                      |
| 5  | Blue (Center)   | 000-255   | 0 - 100%                                      |
| 6  | Dimmer Halo     | 000-255   | 0 - 100%                                      |
| 0  | Diffiller Fluid | 000-233   | No function                                   |
|    |                 | 020 - 024 | Shutter open                                  |
|    |                 | 025 - 064 | Strobe 1 (fast ⊕ slow)                        |
|    |                 | 065 - 069 | Shutter open                                  |
|    | Shutter Halo    | 070 - 084 | Strobe 2: opening pulse (fast $\otimes$ slow) |
|    |                 | 085 - 089 | Shutter open                                  |
|    |                 | 090 - 104 | Strobe 3: closing pulse (fast ⊕ slow)         |
|    |                 | 105 - 109 | Shutter open                                  |
|    |                 | 110 - 124 | Strobe 4: random strobe (fast ⊕ slow)         |
|    |                 | 125 - 129 | Shutter open                                  |
|    |                 | 130 - 144 | Strobe 5: random opening pulse (fast ⊕ slow)  |
| 7  |                 | 145 - 149 | Shutter open                                  |
|    |                 | 150 - 164 | Strobe 6:random closing pulse (fast ⊕ slow)   |
|    |                 | 165 - 169 | Shutter open                                  |
|    |                 | 170 - 184 | Strobe 7: burst pulse (fast ⊕ slow)           |
|    |                 | 185 - 189 | Shutter open                                  |
|    |                 | 190 - 204 | Strobe 8: random burst pulse (fast ⊕ slow)    |
|    |                 | 205 - 209 | Shutter open                                  |
|    |                 | 210 - 224 | Strobe 9:sine wave (fast ⊕ slow)              |
|    |                 | 225 - 229 | Shutter open                                  |
|    |                 | 230 - 244 | Strobe 10: burst (fast ⊕ slow)                |
|    |                 | 245 - 255 | Shutter open                                  |
| 8  | Red (Halo)      | 000-255   | 0 - 100%                                      |
| 9  | Green (Halo)    | 000-255   | 0 - 100%                                      |
| 10 | Blue (Halo)     | 000-255   | 0 - 100%                                      |
|    | . ,             |           |   |

| 19 CH F | RGB MODE - Color Ca                      | librated (default) |  |                        |
|---------|--|--------------------|--|------------------------|
| Ch.     | Function                                 | Value              | Setting  |                        |
| 1       | Dimmer Center                            | 000-255            | 0 - 100%   |                        |
|         |  | 000 - 019          | No function  |                        |
|         |  | 020 - 024          | Shutter open   |                        |
|         |  | 025 - 064          | Strobe 1 (fast ⊕ slow)   |                        |
|         |  | 065 - 069          | Shutter open   |                        |
|         |  | 070 - 084          | Strobe 2: opening pulse (fast ⊕ slow)                                  |                        |
|         |  | 085 - 089          | Shutter open   |                        |
|         |  | 090 - 104          | Strobe 3: closing pulse (fast ⊕ slow)                                  |                        |
|         |  | 105 - 109          | Shutter open   |                        |
|         |  | 110 - 124          | Strobe 4: random strobe (fast ⊕ slow)                                  |                        |
|         |  | 125 - 129          | Shutter open   |                        |
| 2       |  | 130 - 144          | Strobe 5: random opening pulse (fast ⊕ slow)                           |                        |
| 2       | Shutter Center                           | 145 - 149          | Shutter open   |                        |
|         |  | 150 - 164          | Strobe 6:random closing pulse (fast ⊕ slow)                            |                        |
|         |  | 165 - 169          | Shutter open   |                        |
|         |  | 170 - 184          | Strobe 7: burst pulse (fast ⊕ slow)                                    |                        |
|         |  | 185 - 189          | Shutter open   |                        |
|         |  | 190 - 204          | Strobe 8: random burst pulse (fast ⊕ slow)                             |                        |
|         |  | 205 - 209          | Shutter open   |                        |
|         |  | 210 - 224          | Strobe 9:sine wave (fast ⊕ slow)                                       |                        |
|         |  | 225 - 229          | Shutter open   |                        |
|         |  | 230 - 244          | Strobe 10: burst (fast ⊗ slow)   |                        |
|         |  | 245 - 255          | Shutter open   |                        |
| 3       | Red Center                               | 000-255            | 0 - 100%   |                        |
| 4       | Green Center                             | 000-255            | 0 - 100%   |                        |
| 5       | Blue Center                              | 000-255            | 0 - 100%   |                        |
|         |  | 000 - 004          | 5600K  | acco                   |
|         |  | 005-226            | 2000K-6500K linear in 20-21K steps (please see detailed CTC chart)     | rding                  |
| 6       | CTC Center<br>(affects RGB)              | 182-182            | 5600K  | according to CTC chart |
|         | ,  | 226-226            | 6500K  | TCch                   |
|         |  | 227-255            | 6621K-10.000K linear in 120-121K steps (please see detailed CTC chart) | nart                   |
| 7       | Color Macro Center<br>(override RGB/CTC) |                    | Please use color macros from ROXX® color macro chart                   |                        |
|         |  | 000 - 005          | No function  |                        |
|         | Color Macro<br>Crossfade Center          | 006-105            | 0,1s - 10s (0,1s steps)  |                        |
| 8       | (Transition Time                         | 106-214            | 11s - 119s (1s steps)  |                        |
|         | between Color<br>Macros)                 | 215-244            | 2m - 4m50s (10s steps)   |                        |
|         |  | 245-255            | 5m - 15m (1m steps)  |                        |
| 9       | Dimmer Halo                              | 000-255            | 0 - 100%   |                        |

|    |  | 000 - 019 | No function  |           |
|----|--|-----------|--|-----------|
|    |  | 020 - 024 | Shutter open   |           |
|    |  | 025 - 064 | Strobe 1 (fast ⊛ slow)   |           |
|    |  | 065 - 069 | Shutter open   |           |
|    |  | 070 - 084 | Strobe 2: opening pulse (fast ⊕ slow)                                  |           |
|    |  | 085 - 089 | Shutter open   |           |
|    |  | 090 - 104 | Strobe 3: closing pulse (fast ⊕ slow)                                  |           |
|    |  | 105 - 109 | Shutter open   |           |
|    |  | 110 - 124 | Strobe 4: random strobe (fast ⊕ slow)                                  |           |
|    |  | 125 - 129 | Shutter open   |           |
|    |  | 130 - 144 | Strobe 5: random opening pulse (fast ⊕ slow)                           |           |
| 10 | Shutter Halo                           | 145 - 149 | Shutter open   |           |
|    |  | 150 - 164 | Strobe 6:random closing pulse (fast ⊕ slow)                            |           |
|    |  | 165 - 169 | Shutter open   |           |
|    |  | 170 - 184 | Strobe 7: burst pulse (fast ⊕ slow)                                    |           |
|    |  | 185 - 189 | Shutter open   |           |
|    |  | 190 - 204 | Strobe 8: random burst pulse (fast ⊕ slow)                             |           |
|    |  | 205 - 209 | Shutter open   |           |
|    |  | 210 - 224 | Strobe 9:sine wave (fast ⊕ slow)                                       |           |
|    |  | 225 - 229 | Shutter open   |           |
|    |  | 230 - 244 | Strobe 10: burst (fast ⊕ slow)   |           |
|    |  | 245 - 255 | Shutter open   |           |
| 11 | Red Halo                               | 000-255   | 0 - 100%   |           |
| 12 | Green Halo                             | 000-255   | 0 - 100%   |           |
| 13 | Blue Halo                              | 000-255   | 0 - 100%   |           |
|    |  | 000 - 004 | RAW  | accord    |
|    |  | 005-226   | 2000K-6500K linear in 20-21K steps (please see detailed CTC chart)     | ording    |
| 14 | CTC Halo<br>(affects RGB)              | 182-182   | 5600K  | τ̈́       |
|    | (                                      | 226-226   | 6500K  | CTC chart |
|    |  | 227-255   | 6621K-10.000K linear in 120-121K steps (please see detailed CTC chart) | nart      |
| 15 | Color Macro Halo<br>(override RGB/CTC) |           | Please use color macros from ROXX® color macro chart                   |           |
|    |  | 000 - 005 | No function  |           |
|    | Color Macro<br>Crossfade Halo          | 006-105   | 0,1s - 10s (0,1s steps)  |           |
| 16 | (Transition Time                       | 106-214   | 11s - 119s (1s steps)  |           |
|    | between Color<br>Macros)               | 215-244   | 2m - 4m50s (10s steps)   |           |
|    | ,                                      | 245-255   | 5m - 15m (1m steps)  |           |

000 - 005 no function - Stop Program 006-011 Center - 7 Color Fade 012-017 Center - 7 Color Jump 018-023 Center - 15 Color Jump 024-029 Center - 15 Color Jump 030-035 Center - Police RB 036-041 Center - Police B 042-047 Center - Candle Light 048-053 Center - Fireworks 054-059 Center - Red Carpet 060-065 Center - Welding 066-071 Halo - 7 Color Fade (all) 072-077 Halo - 7 Color Jump (all) 078-083 Halo - 15 Color Fade (all) 084-089 Halo - 15 Color Jump (all) 090-095 Halo - 7 Color Chase / Fade 096-101 Halo - 7 Color Chase / Jump 102-107 Halo - 15 Color Chase / Fade 108-113 Halo - 15 Color Chase / Jump **Auto Programs** 114-119 Halo - Rainbow (override Center + Halo Shutter, RGB, 120-125 Halo - Random Pixel Strobe / 10.000K 17 CTC, Color Macro) 126-131 Halo - Pixel Strobe / Random Color Dimmer Center + Dimmer Halo still 132-137 Halo - Candle Light controllable 138-143 Halo - Fire 144-149 Halo - Ice 150-155 Halo - Fireworks 156-161 Halo - Red Carpet 162-167 Halo - Weldingt Center & Halo - 7 Color Fade / Uniform 168-173 174-179 Center & Halo - 7 Color Fade / Offset 180-185 Center & Halo - 7 Color Fade / Rainbow 186-191 Center & Halo - 7 Color Jump / Uniform 192-197 Center & Halo - 7 Color Jump / Offset 198-203 Center & Halo - 15 Color Fade / Uniform 204-209 Center & Halo - 15 Color Fade / Offset 210-215 Center & Halo - 15 Color Fade / Rainbow 216-221 Center & Halo - 15 Color Jump / Uniform 222-227 Center & Halo - 15 Color Jump / Offset 228-233 Center & Halo - Fireworks 234-239 Center & Halo - Red Carpet 240-245 Center & Halo - Welding 246-255 no function

| Auto Program   Speed   26   |    |             | 000 - 005 | No function - Auto Porgram Speed Stop                    |
|---|----|-------------|-----------|--|
| 19   Speed   127 - 127   Stop   128 - 255   Auto Program slow to fast - Backward (counter-clackwise)   000-029   No function   030-034   Battery Runtime Off (hold 3s)   035-039   Battery Runtime 12 hours (hold 3s)   045-049   Battery Runtime 12 hours (hold 3s)   055-059   Battery Runtime 20 hours (hold 3s)   060-064   No function   065-069   Display Backlight Off (hold 3s)   070-074   Display Backlight Off (hold 3s)   070-079   No function   080-084   DMX Fail - Blackout (hold 3s)   085-089   DMX Fail - Blackout (hold 3s)   085-089   DMX Fail - Blackout (hold 3s)   085-089   DMX Fail - Blackout (hold 3s)   085-099   No function   100-104   AC Fail - Hold (hold 3s)   110-114   AC Fail - Emergency Light (hold 3s)   110-114   AC Fail - Emergency Light (hold 3s)   110-114   AC Fail - Blackout (hold 3s)   110-114   AC Fail - Emergency Light (hold 3s)   110-114   AC Fail - Blackout (hold 3  |    |             | 006 - 126 | Auto Program fast to slow - Forward (clockwise)          |
| Device Settings   | 18 |             | 127 - 127 | Stop   |
| Device Settings (please see remark *1)  |    |             | 128 - 255 | Auto Program slow to fast - Backward (counter-clockwise) |
| Device Settings (please see remark *1)   Device Settings (please see remark   |    |             | 000-029   | No function  |
| 19  |    |             | 030-034   | Battery Runtime Off (hold 3s)                            |
| 045-049   Battery Runtime 16 hours (hold 3s)  |    |             | 035-039   | Battery Runtime 8 hours (hold 3s)                        |
| 19  |    |             | 040-044   | Battery Runtime 12 hours (hold 3s)                       |
| Device Settings (please see remark *1)   Device Settings (please see remark *1)   13-139   13-139   13-139   13-139   13-139   13-139   13-139   13-139   13-139   13-139   15-159   No function   160-164   LED Frequency 200Hz (hold 3s)   175-179   LED Frequency 200Hz (hold 3s)   175-179   LED Frequency 25kHz (hold 3s)   165-169   LED Frequency 25kHz (hold 3s)   165-169   LED Frequency 25kHz (hold 3s)   165-189   LED Frequency 25kHz (hold 3s)   165-189   LED Frequency 25kHz (hold 3s)   165-169   LED Frequency 25kHz (hold 3s)   175-179   LED Frequency 25kHz (hold 3s)   185-189   LED Frequency 25kHz (hold 3s)   1  |    |             | 045-049   | Battery Runtime 16 hours (hold 3s)                       |
| Device Settings (please see remark *1)  |    |             | 050-054   | Battery Runtime 20 hours (hold 3s)                       |
| 19  |    |             | 055-059   | Battery Runtime 24 hours (hold 3s)                       |
| 19  |    |             | 060-064   | No function  |
| 19  |    |             | 065-069   | Display Backlight On (hold 3s)                           |
| Device Settings (please see remark *1)   Device Settings (please see remark *1)   |    |             | 070-074   | Display Backlight Off (hold 3s)                          |
| Device Settings   |    |             | 075-079   | No function  |
| 19  |    |             | 080-084   | DMX Fail - Blackout (hold 3s)                            |
| 19  |    |             | 085-089   | DMX Fail - Hold (hold 3s)                                |
| 100-104   |    |             | 090-094   | DMX Fail - Emergency Light (hold 3s)                     |
| 105-109   |    |             | 095-099   | No function  |
| Device Settings (please see remark *1)  110-114  AC Fail - Emergency Light (hold 3s)  115-119  No function  120-124  Linear Dimmer Curve (hold 3s)  125-129  Exponential Dimmer Curve (hold 3s)  130-134  Logarithmic Dimmer Curve (hold 3s)  135-139  S-Curve Dimmer Curve (hold 3s)  140-144  No function  145-149  Dimmer Response LED (Hold 1,5s)  150-154  Dimmer Response Halogen (Hold 1,5s)  155-159  No function  160-164  LED Frequency 800Hz (hold 3s)  165-169  LED Frequency 1200Hz (hold 3s)  170-174  LED Frequency 2000Hz (hold 3s)  175-179  LED Frequency 3600Hz (hold 3s)  180-184  LED Frequency 12kHz (hold 3s)  LED Frequency 25kHz (hold 3s)   |    | (please see | 100-104   | AC Fail - Hold (hold 3s)                                 |
| Device Settings (please see remark *1)  115-119  120-124  120-124  125-129  130-134  130-134  135-139  140-144  140-144  140-144  140-144  140-144  150-154  150-154  150-154  150-154  150-164  155-159  160-164  160-164  160-164  160-164  160-164  160-164  160-164  160-164  160-164  160-164  160-164  160-164  160-164  160-164  160-164  160-164  160-164  160-164  160-169  160-164  160-169  160-164  160-169  160-164  160-169  160-164  160-169 |    |             | 105-109   | AC Fail - Blackout (hold 3s)                             |
| 19  | 19 |             | 110-114   | AC Fail - Emergency Light (hold 3s)                      |
| 19 (please see remark *1)    120-124  |    |             | 115-119   | No function  |
| 130-134   |    |             | 120-124   | Linear Dimmer Curve (hold 3s)                            |
| 135-139   S-Curve Dimmer Curve (hold 3s)     140-144   No function     145-149   Dimmer Response LED (Hold 1,5s)     150-154   Dimmer Response Halogen (Hold 1,5s)     155-159   No function     160-164   LED Frequency 800Hz (hold 3s)     165-169   LED Frequency 1200Hz (hold 3s)     170-174   LED Frequency 2000Hz (hold 3s)     175-179   LED Frequency 3600Hz (hold 3s)     180-184   LED Frequency 12kHz (hold 3s)     185-189   LED Frequency 25kHz (hold 3s)   |    |             | 125-129   | Exponential Dimmer Curve (hold 3s)                       |
| 140-144       No function         145-149       Dimmer Response LED (Hold 1,5s)         150-154       Dimmer Response Halogen (Hold 1,5s)         155-159       No function         160-164       LED Frequency 800Hz (hold 3s)         165-169       LED Frequency 1200Hz (hold 3s)         170-174       LED Frequency 2000Hz (hold 3s)         175-179       LED Frequency 12kHz (hold 3s)         180-184       LED Frequency 25kHz (hold 3s)         LED Frequency 25kHz (hold 3s)   |    |             | 130-134   | Logarithmic Dimmer Curve (hold 3s)                       |
| 145-149       Dimmer Response LED (Hold 1,5s)         150-154       Dimmer Response Halogen (Hold 1,5s)         155-159       No function         160-164       LED Frequency 800Hz (hold 3s)         165-169       LED Frequency 1200Hz (hold 3s)         170-174       LED Frequency 2000Hz (hold 3s)         175-179       LED Frequency 3600Hz (hold 3s)         180-184       LED Frequency 12kHz (hold 3s)         LED Frequency 25kHz (hold 3s)  |    |             | 135-139   | S-Curve Dimmer Curve (hold 3s)                           |
| 150-154       Dimmer Response Halogen (Hold 1,5s)         155-159       No function         160-164       LED Frequency 800Hz (hold 3s)         165-169       LED Frequency 1200Hz (hold 3s)         170-174       LED Frequency 2000Hz (hold 3s)         175-179       LED Frequency 3600Hz (hold 3s)         180-184       LED Frequency 12kHz (hold 3s)         185-189       LED Frequency 25kHz (hold 3s)  |    |             | 140-144   | No function  |
| 155-159 No function  160-164 LED Frequency 800Hz (hold 3s)  165-169 LED Frequency 1200Hz (hold 3s)  170-174 LED Frequency 2000Hz (hold 3s)  175-179 LED Frequency 3600Hz (hold 3s)  180-184 LED Frequency 12kHz (hold 3s)  LED Frequency 25kHz (hold 3s)  |    |             | 145-149   | Dimmer Response LED (Hold 1,5s)                          |
| 160-164       LED Frequency 800Hz (hold 3s)         165-169       LED Frequency 1200Hz (hold 3s)         170-174       LED Frequency 2000Hz (hold 3s)         175-179       LED Frequency 3600Hz (hold 3s)         180-184       LED Frequency 12kHz (hold 3s)         185-189       LED Frequency 25kHz (hold 3s)  |    |             | 150-154   | Dimmer Response Halogen (Hold 1,5s)                      |
| 165-169       LED Frequency 1200Hz (hold 3s)         170-174       LED Frequency 2000Hz (hold 3s)         175-179       LED Frequency 3600Hz (hold 3s)         180-184       LED Frequency 12kHz (hold 3s)         185-189       LED Frequency 25kHz (hold 3s)  |    |             | 155-159   | No function  |
| 170-174       LED Frequency 2000Hz (hold 3s)         175-179       LED Frequency 3600Hz (hold 3s)         180-184       LED Frequency 12kHz (hold 3s)         185-189       LED Frequency 25kHz (hold 3s)   |    |             | 160-164   | LED Frequency 800Hz (hold 3s)                            |
| 175-179 LED Frequency 3600Hz (hold 3s)  180-184 LED Frequency 12kHz (hold 3s)  185-189 LED Frequency 25kHz (hold 3s)  |    |             | 165-169   | LED Frequency 1200Hz (hold 3s)                           |
| 180-184 LED Frequency 12kHz (hold 3s)  185-189 LED Frequency 25kHz (hold 3s)  |    |             | 170-174   | LED Frequency 2000Hz (hold 3s)                           |
| 185-189 LED Frequency 25kHz (hold 3s)   |    |             | 175-179   | LED Frequency 3600Hz (hold 3s)                           |
|   |    |             | 180-184   | LED Frequency 12kHz (hold 3s)                            |
| 100 104 No function   |    |             | 185-189   | LED Frequency 25kHz (hold 3s)                            |
| 190-194 NOTUREUM  |    |             | 190-194   | No function  |
| 195-199 Full Calibration (Colors & CCT / Hold 3s)   |    |             | 195-199   | Full Calibration (Colors & CCT / Hold 3s)                |
| 200-204 CCT Calibration (RAW Colors / Hold 3s)  |    |             | 200-204   | CCT Calibration (RAW Colors / Hold 3s)                   |
| 205-209 Factory Reset (hold 3s) - except User Reset defaults  |    |             | 205-209   | Factory Reset (hold 3s) - except User Reset defaults     |
| 210-214 User Reset (hold 3s)  |    |             | 210-214   |  |
| 215-255 No function   |    |             | 215-255   | No function  |

| 21 CH F | RGB MODE - Color Ca                      | librated  |  |              |
|---------|--|-----------|--|--------------|
| Ch.     | Function                                 | Value     | Setting  |              |
| 1       | Dimmer Center                            | 000-255   | 0 - 100%   |              |
| 2       | Dimmer Fine                              | 000-255   | 0 - 100%   |              |
|         |  | 000 - 019 | No function  |              |
|         |  | 020 - 024 | Shutter open   |              |
|         |  | 025 - 064 | Strobe 1 (fast ⊕ slow)   |              |
|         |  | 065 - 069 | Shutter open   |              |
|         |  | 070 - 084 | Strobe 2: opening pulse (fast ⊕ slow)                                  |              |
|         |  | 085 - 089 | Shutter open   |              |
|         |  | 090 - 104 | Strobe 3: closing pulse (fast ⊕ slow)                                  |              |
|         |  | 105 - 109 | Shutter open   |              |
|         |  | 110 - 124 | Strobe 4: random strobe (fast ⊕ slow)                                  |              |
|         |  | 125 - 129 | Shutter open   |              |
| 3       | Shutter Center                           | 130 - 144 | Strobe 5: random opening pulse (fast ⊕ slow)                           |              |
| 3       | Snutter Center                           | 145 - 149 | Shutter open   |              |
|         |  | 150 - 164 | Strobe 6:random closing pulse (fast ⊕ slow)                            |              |
|         |  | 165 - 169 | Shutter open   |              |
|         |  | 170 - 184 | Strobe 7: burst pulse (fast ⊕ slow)                                    |              |
|         |  | 185 - 189 | Shutter open   |              |
|         |  | 190 - 204 | Strobe 8: random burst pulse (fast ⊕ slow)                             |              |
|         |  | 205 - 209 | Shutter open   |              |
|         |  | 210 - 224 | Strobe 9:sine wave (fast ⊕ slow)                                       |              |
|         |  | 225 - 229 | Shutter open   |              |
|         |  | 230 - 244 | Strobe 10: burst (fast ⊕ slow)   |              |
|         |  | 245 - 255 | Shutter open   |              |
| 4       | Red (Center)                             | 000-255   | 0 - 100%   |              |
| 5       | Red Fine (Center)                        | 000-255   | 0 - 100%   |              |
| 6       | Green (Center)                           | 000-255   | 0 - 100%   |              |
| 7       | Green Fine (Center)                      | 000-255   | 0 - 100%   |              |
| 8       | Blue (Center)                            | 000-255   | 0 - 100%   |              |
| 9       | Blue Fine (Center)                       | 000-255   | 0 - 100%   |              |
|         |  | 000 - 004 | 5600K  | acco         |
|         | CTC Center<br>(affects RGB)              | 005-226   | 2000K-6500K linear in 20-21K steps (please see detailed CTC chart)     | according to |
| 10      |  | 182-182   | 5600K  | to C         |
|         |  | 226-226   | 6500K  | CTC chart    |
|         |  | 227-255   | 6621K-10.000K linear in 120-121K steps (please see detailed CTC chart) | nart         |
| 11      | Color Macro Center<br>(override RGB/CTC) |           | Please use color macros from ROXX® color macro chart                   |              |

|    |  | 000 - 005 | No function   |
|----|--|-----------|---|
|    | Color Macro<br>Crossfade Center        | 006-105   | 0,1s - 10s (0,1s steps)   |
| 12 | (Transition Time                       | 106-214   | 11s - 119s (1s steps)   |
|    | Macros)                                | 215-244   | 2m - 4m50s (10s steps)  |
|    |  | 245-255   | 5m - 15m (1m steps)   |
| 13 | Dimmer Halo                            | 000-255   | 0 - 100%  |
|    |  | 000 - 019 | No function   |
|    |  | 020 - 024 | Shutter open  |
|    |  | 025 - 064 | Strobe 1 (fast ⊗ slow)  |
|    |  | 065 - 069 | Shutter open  |
|    |  | 070 - 084 | Strobe 2: opening pulse (fast ⊕ slow)   |
|    |  | 085 - 089 | Shutter open  |
|    |  | 090 - 104 | Strobe 3: closing pulse (fast ⊕ slow)   |
|    |  | 105 - 109 | Shutter open  |
|    |  | 110 - 124 | Strobe 4: random strobe (fast ⊕ slow)   |
|    |  | 125 - 129 | Shutter open  |
|    |  | 130 - 144 | Strobe 5: random opening pulse (fast ⊕ slow)  |
| 14 | Shutter Halo                           | 145 - 149 | Shutter open  |
|    |  | 150 - 164 | Strobe 6:random closing pulse (fast ⊕ slow)   |
|    |  | 165 - 169 | Shutter open  |
|    |  | 170 - 184 | Strobe 7: burst pulse (fast ⊕ slow)   |
|    |  | 185 - 189 | Shutter open  |
|    |  | 190 - 204 | Strobe 8: random burst pulse (fast ⊕ slow)  |
|    |  | 205 - 209 | Shutter open  |
|    |  | 210 - 224 | Strobe 9:sine wave (fast ⊕ slow)  |
|    |  | 225 - 229 | Shutter open  |
|    |  | 230 - 244 | Strobe 10: burst (fast ⊕ slow)  |
|    |  | 245 - 255 | Shutter open  |
| 15 | Red (Halo)                             | 000-255   | 0 - 100%  |
| 16 | Green (Halo)                           | 000-255   | 0 - 100%  |
| 17 | Blue (Halo)                            | 000-255   | 0 - 100%  |
|    |  | 000 - 004 | RAW   |
|    |  | 005-226   | RAW  2000K-6500K linear in 20-21K steps (please see detailed CTC chart)  5600K  6500K  6621K-10.000K linear in 120-121K steps (please see detailed CTC chart) |
| 18 | CTC Halo<br>(affects RGB)              | 182-182   | 5600K   |
|    | (directs ((GD)                         | 226-226   | 6500K   |
|    |  | 227-255   | 6621K-10.000K linear in 120-121K steps (please see detailed CTC chart)  |
| 19 | Color Macro Halo<br>(override RGB/CTC) |           | Please use color macros from ROXX® color macro chart  |
|    |  | 000 - 005 | No function   |
|    | Color Macro<br>Crossfade Halo          | 006-105   | 0,1s - 10s (0,1s steps)   |
| 20 | (Transition Time                       | 106-214   | 11s - 119s (1s steps)   |
|    | between Color<br>Macros)               | 215-244   | 2m - 4m50s (10s steps)  |
|    | Macros)                                | 245-255   | 5m - 15m (1m steps)   |

|    |   | 000-029         | No function   |
|----|---|-----------------|---|
|    |   | 030-034         | Battery Runtime Off (hold 3s)   |
|    |   | 035-039         | Battery Runtime 8 hours (hold 3s)   |
|    |   | 040-044         | Battery Runtime 12 hours (hold 3s)  |
|    |   | 045-049         | Battery Runtime 16 hours (hold 3s)  |
|    |   | 050-054         | Battery Runtime 20 hours (hold 3s)  |
|    |   | 055-059         | Battery Runtime 24 hours (hold 3s)  |
|    |   | 060-064         | No function   |
|    |   | 065-069         | Display Backlight On (hold 3s)  |
|    |   | 070-074         | Display Backlight Off (hold 3s)   |
|    |   | 075-079         | No function   |
|    |   | 080-084         | DMX Fail - Blackout (hold 3s)   |
|    |   | 085-089         | DMX Fail - Hold (hold 3s)   |
|    |   | 090-094         | DMX Fail - Emergency Light (hold 3s)                                      |
|    |   | 095-099         | No function   |
|    |   | 100-104         | AC Fail - Hold (hold 3s)  |
|    | <b>Device Settings</b> (please see remark *1) | 105-109         | AC Fail - Blackout (hold 3s)  |
|    |   | 110-114         | AC Fail - Emergency Light (hold 3s)                                       |
|    |   | 115-119         | No function   |
| 21 |   | 120-124         | Linear Dimmer Curve (hold 3s)   |
|    |   | 125-129         | Exponential Dimmer Curve (hold 3s)  |
|    |   | 130-134         | Logarithmic Dimmer Curve (hold 3s)  |
|    |   | 135-139         | S-Curve Dimmer Curve (hold 3s)  |
|    |   | 140-144         | No function   |
|    |   | 145-149         | Dimmer Response LED (Hold 1,5s)   |
|    |   | 150-154         | Dimmer Response Halogen (Hold 1,5s)                                       |
|    |   | 155-159         | No function   |
|    |   | 160-164         | LED Frequency 800Hz (hold 3s)   |
|    |   | 165-169         | LED Frequency 1200Hz (hold 3s)  |
|    |   | 170-174         | LED Frequency 2000Hz (hold 3s)  |
|    |   | 175-179         | LED Frequency 3600Hz (hold 3s)  |
|    |   | 180-184         | LED Frequency 12kHz (hold 3s)   |
|    |   | 185-189         | LED Frequency 25kHz (hold 3s)   |
|    |   | 190-194         | No function   |
|    |   | 195-199         | Full Calibration (Colors & CCT / Hold 3s)                                 |
|    |   | 200-204         | CCT Calibration (RAW Colors / Hold 3s)                                    |
|    |   | 205-209         | Factory Reset (hold 3s) - except User Reset defaults                      |
|    |   | 210-214         | User Reset (hold 3s)  |
|    |   | 215-255         | No function   |
|    |   | 205-209 210-214 | Factory Reset (hold 3s) - except User Reset defaults User Reset (hold 3s) |

| 28 CH F | PATTERN MODE - Cold                      | or Calibrated |  |                        |
|---------|--|---------------|--|------------------------|
| Ch.     | Function                                 | Value         | Setting  |                        |
| 1       | Dimmer Center                            | 000-255       | 0 - 100%   |                        |
|         |  | 000 - 019     | No function  |                        |
|         |  | 020 - 024     | Shutter open   |                        |
|         |  | 025 - 064     | Strobe 1 (fast ⊕ slow)   |                        |
|         |  | 065 - 069     | Shutter open   |                        |
|         |  | 070 - 084     | Strobe 2: opening pulse (fast ⊕ slow)                                  |                        |
|         |  | 085 - 089     | Shutter open   |                        |
|         |  | 090 - 104     | Strobe 3: closing pulse (fast ⊕ slow)                                  |                        |
|         |  | 105 - 109     | Shutter open   |                        |
|         |  | 110 - 124     | Strobe 4: random strobe (fast ⊕ slow)                                  |                        |
|         |  | 125 - 129     | Shutter open   |                        |
| 2       | Chuttan Cantan                           | 130 - 144     | Strobe 5: random opening pulse (fast ⊕ slow)                           |                        |
| 2       | Shutter Center                           | 145 - 149     | Shutter open   |                        |
|         |  | 150 - 164     | Strobe 6:random closing pulse (fast ⊕ slow)                            |                        |
|         |  | 165 - 169     | Shutter open   |                        |
|         |  | 170 - 184     | Strobe 7: burst pulse (fast ⊕ slow)                                    |                        |
|         |  | 185 - 189     | Shutter open   |                        |
|         |  | 190 - 204     | Strobe 8: random burst pulse (fast ⊕ slow)                             |                        |
|         |  | 205 - 209     | Shutter open   |                        |
|         |  | 210 - 224     | Strobe 9:sine wave (fast ⊕ slow)                                       |                        |
|         |  | 225 - 229     | Shutter open   |                        |
|         |  | 230 - 244     | Strobe 10: burst (fast ⊕ slow)   |                        |
|         |  | 245 - 255     | Shutter open   |                        |
| 3       | Red Center                               | 000-255       | 0 - 100%   |                        |
| 4       | Green Center                             | 000-255       | 0 - 100%   |                        |
| 5       | Blue Center                              | 000-255       | 0 - 100%   |                        |
|         |  | 000 - 004     | 5600K  | acco                   |
|         |  | 005-226       | 2000K-6500K linear in 20-21K steps (please see detailed CTC chart)     | according to CTC chart |
| 6       | CTC Center<br>(affects RGB)              | 182-182       | 5600K  | to C                   |
|         |  | 226-226       | 6500K  | TC ch                  |
|         |  | 227-255       | 6621K-10.000K linear in 120-121K steps (please see detailed CTC chart) | art                    |
| 7       | Color Macro Center<br>(override RGB/CTC) |               | Please use color macros from ROXX® color macro chart                   |                        |
|         |  | 000 - 005     | No function  |                        |
|         | Color Macro<br>Crossfade Center          | 006-105       | 0,1s - 10s (0,1s steps)  |                        |
| 8       | (Transition Time                         | 106-214       | 11s - 119s (1s steps)  |                        |
|         | between Color<br>Macros)                 | 215-244       | 2m - 4m50s (10s steps)   |                        |
|         |  | 245-255       | 5m - 15m (1m steps)  |                        |
| 9       | Dimmer Halo                              | 000-255       | 0 - 100%   |                        |

|    |  | 000 - 019 | No function  |           |  |
|----|--|-----------|--|-----------|--|
|    |  | 020 - 024 | Shutter open   |           |  |
|    |  | 025 - 064 | Strobe 1 (fast ⊕ slow)   |           |  |
|    |  | 065 - 069 | Shutter open   |           |  |
|    |  | 070 - 084 | Strobe 2: opening pulse (fast ⊕ slow)                                  |           |  |
|    |  | 085 - 089 | Shutter open   |           |  |
|    |  | 090 - 104 | Strobe 3: closing pulse (fast ⊕ slow)                                  |           |  |
|    |  | 105 - 109 | Shutter open   |           |  |
|    |  | 110 - 124 | Strobe 4: random strobe (fast ⊕ slow)                                  |           |  |
|    |  | 125 - 129 | Shutter open   |           |  |
| 10 | Chuster Hala                           | 130 - 144 | Strobe 5: random opening pulse (fast ⊕ slow)                           |           |  |
| 10 | Shutter Halo                           | 145 - 149 | Shutter open   |           |  |
|    |  | 150 - 164 | Strobe 6:random closing pulse (fast ⊕ slow)                            |           |  |
|    |  | 165 - 169 | Shutter open   |           |  |
| ı  |  | 170 - 184 | Strobe 7: burst pulse (fast ⊕ slow)                                    |           |  |
|    |  | 185 - 189 | Shutter open   |           |  |
|    |  | 190 - 204 | Strobe 8: random burst pulse (fast ⊕ slow)                             |           |  |
|    |  | 205 - 209 | Shutter open   |           |  |
|    |  | 210 - 224 | Strobe 9:sine wave (fast ⊕ slow)                                       |           |  |
|    |  | 225 - 229 | Shutter open   |           |  |
|    |  | 230 - 244 | Strobe 10: burst (fast ⊕ slow)   |           |  |
|    |  | 245 - 255 | Shutter open   |           |  |
| 11 | Red Halo                               | 000-255   | 0 - 100%   |           |  |
| 12 | Green Halo                             | 000-255   | 0 - 100%   |           |  |
| 13 | Blue Halo                              | 000-255   | 0 - 100%   |           |  |
|    |  | 000 - 004 | RAW  | acc       |  |
|    | CTC Halo<br>(affects RGB)              | 005-226   | 2000K-6500K linear in 20-21K steps (please see detailed CTC chart)     | accordin  |  |
| 14 |  | 182-182   | 5600K  | ng to (   |  |
|    |  | 226-226   | 6500K  | CTC chart |  |
|    |  | 227-255   | 6621K-10.000K linear in 120-121K steps (please see detailed CTC chart) | hart      |  |
| 15 | Color Macro Halo<br>(override RGB/CTC) |           | Please use color macros from ROXX® color macro chart                   |           |  |
|    |  | 000 - 005 | No function  |           |  |
|    | Color Macro                            | 006-105   | 0,1s - 10s (0,1s steps)  |           |  |
| 16 | Crossfade Halo<br>(Transition Time     | 106-214   | 11s - 119s (1s steps)  |           |  |
| 10 | between Color<br>Macros)               | 215-244   | 2m - 4m50s (10s steps)   |           |  |
|    |  | 245-255   | 5m - 15m (1m steps)  |           |  |
|    |  | 000 - 005 | no Effect Pattern  |           |  |
|    |  | 006-017   | Effect Pattern 1   |           |  |
|    | Effect Pattern Halo                    | 018-29    | Effect Pattern 2   |           |  |
| 17 | (colors are still selectable by        | 030-041   | Effect Pattern 3   |           |  |
|    | channel 11-15)                         |           |  |           |  |
|    |  |           |  |           |  |
|    | cnannei 11-15)                         | 042-054   | Effect Pattern 4 Effect Pattern 5                                      |           |  |

|    |  | 068-079   | Effect Pattern 6                             |
|----|--|-----------|--|
|    |  | 080-091   | Effect Pattern 7                             |
|    |  | 092-103   | Effect Pattern 8                             |
|    |  | 104-115   | Effect Pattern 9                             |
|    |  | 116-127   | Effect Pattern 10                            |
|    |  | 128-139   | Effect Pattern 11                            |
|    | Effect Dettern Hele                                  | 140-151   | Effect Pattern 12                            |
| 17 | (colors are still                                    | 152-163   | Effect Pattern 13                            |
| 17 | selectable by channel 11-15)                         | 164-175   | Effect Pattern 14                            |
|    | charmer 11 13)                                       | 176-187   | Effect Pattern 15                            |
|    |  | 188-199   | Effect Pattern 16                            |
|    |  | 200-211   | Effect Pattern 17                            |
|    |  | 212-223   | Effect Pattern 18                            |
|    |  | 212-223   | Effect Pattern 19                            |
|    |  | 236-255   | Effect Pattern 20                            |
|    |  | -         |  |
|    |  | 000 - 005 | Effect Speed - Pattern stops                 |
| 18 | Effect Pattern<br>Speed                              |           | Efect Speed Clockwise - fast ⊕ slow          |
|    |  | 126-127   | Effect Speed - Pattern stops                 |
|    | Effect Detterm                                       | 128-255   | Efect Speed Counter Clockwise slow ⊕ fast    |
| 19 | Effect Pattern Transition (Transition between Effect | 000 - 255 | 0s - 5s                                      |
| 20 | Patterns)  Dimmer Backlight Halo                     | 000-255   | 0 - 100%                                     |
|    | Tidio  | 000 - 019 | No function                                  |
|    |  | 020 - 024 | Shutter open                                 |
|    |  | 025 - 064 | Strobe 1 (fast ⊕ slow)                       |
|    |  | 065 - 069 | Shutter open                                 |
|    |  | 070 - 084 | Strobe 2: opening pulse (fast ⊕ slow)        |
|    |  | 085 - 089 | Shutter open                                 |
|    |  | 090 - 104 | Strobe 3: closing pulse (fast ⊕ slow)        |
|    |  | 105 - 109 | Shutter open                                 |
|    |  | 110 - 124 | Strobe 4: random strobe (fast ⊕ slow)        |
| 21 | Shutter Backlight                                    | 125 - 129 | Shutter open                                 |
| 21 | Halo   | 130 - 144 | Strobe 5: random opening pulse (fast ⊕ slow) |
|    |  | 145 - 149 | Shutter open                                 |
|    |  | 150 - 164 | Strobe 6:random closing pulse (fast ⊕ slow)  |
|    |  | 165 - 169 | Shutter open                                 |
|    |  | 170 - 184 | Strobe 7: burst pulse (fast ⊕ slow)          |
|    |  | 185 - 189 | Shutter open                                 |
|    |  | 190 - 204 | Strobe 8: random burst pulse (fast ⊕ slow)   |
|    |  | 205 - 209 | Shutter open                                 |
|    |  | 210 - 224 | Strobe 9:sine wave (fast ⊕ slow)             |
|    |  | Z1U - ZZ4 | Strone 3.5ille wave (last & slow)            |

|    |   | 225 - 229 | Shutter open   |                        |
|----|---|-----------|--|------------------------|
| 21 | Shutter Backlight                               | 230 - 244 | Strobe 10: burst (fast ⊕ slow)   |                        |
|    | Halo  | 245 - 255 | Shutter open   |                        |
| 22 | Red Backlight Halo                              | 000-255   | 0 - 100%   |                        |
| 23 | Green Backlight<br>Halo                         | 000-255   | 0 - 100%   |                        |
| 24 | Blue Backlight Halo                             | 000-255   | 0 - 100%   |                        |
|    |   | 000 - 004 | 5600K  | acc                    |
|    |   | 005-226   | 2000K-6500K linear in 20-21K steps (please see detailed CTC chart)     | ordin                  |
| 25 | CTC Backlight Halo<br>(affects RGB)             | 182-182   | 5600K  | according to CTC chart |
|    | (directs NOD)                                   | 226-226   | 6500K  | OTC                    |
|    |   | 227-255   | 6621K-10.000K linear in 120-121K steps (please see detailed CTC chart) | hart                   |
| 26 | Color Macro<br>Backlight Halo<br>(override RGB) |           | Please use color macros from ROXX® color macro chart                   |                        |
|    | 6.1.14  | 000 - 005 | No function  |                        |
|    | Color Macro<br>Crossfade                        | 006-105   | 0,1s - 10s (0,1s steps)  |                        |
| 27 | Backlight Halo<br>(Transition Time              | 106-214   | 11s - 119s (1s steps)  |                        |
|    | between Color                                   | 215-244   | 2m - 4m50s (10s steps)   |                        |
|    | Macros)   | 245-255   | 5m - 15m (1m steps)  |                        |
|    |   | 000-029   | No function  |                        |
|    |   | 030-034   | Battery Runtime Off (hold 3s)  |                        |
|    |   | 035-039   | Battery Runtime 8 hours (hold 3s)                                      |                        |
|    |   | 040-044   | Battery Runtime 12 hours (hold 3s)                                     |                        |
|    |   | 045-049   | Battery Runtime 16 hours (hold 3s)                                     |                        |
|    |   | 050-054   | Battery Runtime 20 hours (hold 3s)                                     |                        |
|    |   | 055-059   | Battery Runtime 24 hours (hold 3s)                                     |                        |
|    |   | 060-064   | No function  |                        |
|    |   | 065-069   | Display Backlight On (hold 3s)   |                        |
|    |   | 070-074   | Display Backlight Off (hold 3s)  |                        |
|    |   | 075-079   | No function  |                        |
| 20 | Device Settings                                 | 080-084   | DMX Fail - Blackout (hold 3s)  |                        |
| 28 | (please see<br>remark *1)                       | 085-089   | DMX Fail - Hold (hold 3s)  |                        |
|    |   | 090-094   | DMX Fail - Emergency Light (hold 3s)                                   |                        |
|    |   | 095-099   | No function  |                        |
|    |   | 100-104   | AC Fail - Hold (hold 3s)   |                        |
|    |   | 105-109   | AC Fail - Blackout (hold 3s)   |                        |
|    |   | 110-114   | AC Fail - Emergency Light (hold 3s)                                    |                        |
|    |   | 115-119   | No function  |                        |
|    |   | 120-124   | Linear Dimmer Curve (hold 3s)  |                        |
|    |   | 125-129   | Exponential Dimmer Curve (hold 3s)                                     |                        |
|    |   | 130-134   | Logarithmic Dimmer Curve (hold 3s)                                     |                        |
|    |   | 135-139   | S-Curve Dimmer Curve (hold 3s)   |                        |
|    |   | 140-144   | No function  |                        |

|    |  | 145-149 | Dimmer Response LED (Hold 1,5s)                      |
|----|--|---------|--|
|    |  | 150-154 | Dimmer Response Halogen (Hold 1,5s)                  |
|    |  | 155-159 | No function  |
|    |  | 160-164 | LED Frequency 800Hz (hold 3s)                        |
|    |  | 165-169 | LED Frequency 1200Hz (hold 3s)                       |
|    |  | 170-174 | LED Frequency 2000Hz (hold 3s)                       |
|    | Device Settings<br>(please see<br>remark *1) | 175-179 | LED Frequency 3600Hz (hold 3s)                       |
| 28 |  | 180-184 | LED Frequency 12kHz (hold 3s)                        |
|    |  | 185-189 | LED Frequency 25kHz (hold 3s)                        |
|    |  | 190-194 | No function  |
|    |  | 195-199 | Full Calibration (Colors & CCT / Hold 3s)            |
|    |  | 200-204 | CCT Calibration (RAW Colors / Hold 3s)               |
|    |  | 205-209 | Factory Reset (hold 3s) - except User Reset defaults |
|    |  | 210-214 | User Reset (hold 3s)                                 |
|    |  | 215-255 | No function  |

| 80 CH | 80 CH PIXEL MODE - Color Calibrated |           |  |  |  |  |
|-------|-------------------------------------|-----------|--|--|--|--|
| Ch.   | Function                            | Value     | Setting                                      |  |  |  |
| 1     | Dimmer Center                       | 000-255   | 0 - 100%                                     |  |  |  |
|       |                                     | 000 - 019 | No function                                  |  |  |  |
|       |                                     | 020 - 024 | Shutter open                                 |  |  |  |
|       |                                     | 025 - 064 | Strobe 1 (fast ⊕ slow)                       |  |  |  |
|       |                                     | 065 - 069 | Shutter open                                 |  |  |  |
|       |                                     | 070 - 084 | Strobe 2: opening pulse (fast ⊕ slow)        |  |  |  |
|       |                                     | 085 - 089 | Shutter open                                 |  |  |  |
|       |                                     | 090 - 104 | Strobe 3: closing pulse (fast ⊕ slow)        |  |  |  |
|       |                                     | 105 - 109 | Shutter open                                 |  |  |  |
|       |                                     | 110 - 124 | Strobe 4: random strobe (fast ⊕ slow)        |  |  |  |
|       |                                     | 125 - 129 | Shutter open                                 |  |  |  |
| 2     |                                     | 130 - 144 | Strobe 5: random opening pulse (fast ⊕ slow) |  |  |  |
| 2     | Shutter Center                      | 145 - 149 | Shutter open                                 |  |  |  |
|       |                                     | 150 - 164 | Strobe 6:random closing pulse (fast ⊕ slow)  |  |  |  |
|       |                                     | 165 - 169 | Shutter open                                 |  |  |  |
|       |                                     | 170 - 184 | Strobe 7: burst pulse (fast ⊕ slow)          |  |  |  |
|       |                                     | 185 - 189 | Shutter open                                 |  |  |  |
|       |                                     | 190 - 204 | Strobe 8: random burst pulse (fast ⊕ slow)   |  |  |  |
|       |                                     | 205 - 209 | Shutter open                                 |  |  |  |
|       |                                     | 210 - 224 | Strobe 9:sine wave (fast ⊕ slow)             |  |  |  |
|       |                                     | 225 - 229 | Shutter open                                 |  |  |  |
|       |                                     | 230 - 244 | Strobe 10: burst (fast ⊕ slow)               |  |  |  |
|       |                                     | 245 - 255 | Shutter open                                 |  |  |  |
| 3     | Red Center                          | 000-255   | 0 - 100%                                     |  |  |  |

| 4  | Green Center                       | 000-255   | 0 - 100%                                     |
|----|------------------------------------|-----------|--|
| 5  | Blue Center                        | 000-255   | 0 - 100%                                     |
| 6  | Dimmer Halo                        | 000-255   | 0 - 100%                                     |
|    |                                    | 000 - 019 | No function                                  |
|    |                                    | 020 - 024 | Shutter open                                 |
|    |                                    | 025 - 064 | Strobe 1 (fast ⊕ slow)                       |
|    |                                    | 065 - 069 | Shutter open                                 |
|    |                                    | 070 - 084 | Strobe 2: opening pulse (fast ⊕ slow)        |
|    |                                    | 085 - 089 | Shutter open                                 |
|    |                                    | 090 - 104 | Strobe 3: closing pulse (fast ⊕ slow)        |
|    |                                    | 105 - 109 | Shutter open                                 |
|    |                                    | 110 - 124 | Strobe 4: random strobe (fast ⊕ slow)        |
|    |                                    | 125 - 129 | Shutter open                                 |
| _  |                                    | 130 - 144 | Strobe 5: random opening pulse (fast ⊕ slow) |
| 7  | Shutter Halo                       | 145 - 149 | Shutter open                                 |
|    |                                    | 150 - 164 | Strobe 6:random closing pulse (fast ⊕ slow)  |
|    |                                    | 165 - 169 | Shutter open                                 |
|    |                                    | 170 - 184 | Strobe 7: burst pulse (fast ⊕ slow)          |
|    |                                    | 185 - 189 | Shutter open                                 |
|    |                                    | 190 - 204 | Strobe 8: random burst pulse (fast ⊕ slow)   |
|    |                                    | 205 - 209 | Shutter open                                 |
|    |                                    | 210 - 224 | Strobe 9:sine wave (fast ⊕ slow)             |
|    |                                    | 225 - 229 | Shutter open                                 |
|    |                                    | 230 - 244 | Strobe 10: burst (fast ⊕ slow)               |
|    |                                    | 245 - 255 | Shutter open                                 |
| 8  | Pixel 01 Red                       | 000-255   | 0 - 100%                                     |
| 9  | Pixel 01 Green                     | 000-255   | 0 - 100%                                     |
| 10 | Pixel 01 Blue                      | 000-255   | 0 - 100%                                     |
| 11 | Pixel 02 Red                       | 000-255   | 0 - 100%                                     |
| 12 | Pixel 02 Green                     | 000-255   | 0 - 100%                                     |
| 13 | Pixel 02 Blue                      | 000-255   | 0 - 100%                                     |
|    | Pixel 02-23                        |           |  |
| 77 | Pixel 24 Red                       | 000-255   | 0 - 100%                                     |
| 78 | Pixel 24 Green                     | 000-255   | 0 - 100%                                     |
| 79 | Pixel 24 Blue                      | 000-255   | 0 - 100%                                     |
|    |                                    | 000-029   | No function                                  |
|    |                                    | 030-034   | Battery Runtime Off (hold 3s)                |
|    |                                    | 035-039   | Battery Runtime 8 hours (hold 3s)            |
| 80 | <b>Device Settings</b> (please see | 040-044   | Battery Runtime 12 hours (hold 3s)           |
|    | remark *1)                         | 045-049   | Battery Runtime 16 hours (hold 3s)           |
|    |                                    | 050-054   | Battery Runtime 20 hours (hold 3s)           |
|    |                                    | 055-059   | Battery Runtime 24 hours (hold 3s)           |
|    |                                    | 060-064   | No function                                  |

|    |  | 005.000 |  |
|----|--|---------|--|
|    |  | 065-069 | Display Backlight On (hold 3s)                       |
|    |  | 070-074 | Display Backlight Off (hold 3s)                      |
|    |  | 075-079 | No function  |
|    |  | 080-084 | DMX Fail - Blackout (hold 3s)                        |
|    |  | 085-089 | DMX Fail - Hold (hold 3s)                            |
|    |  | 090-094 | DMX Fail - Emergency Light (hold 3s)                 |
|    |  | 095-099 | No function  |
|    |  | 100-104 | AC Fail - Hold (hold 3s)                             |
|    |  | 105-109 | AC Fail - Blackout (hold 3s)                         |
|    |  | 110-114 | AC Fail - Emergency Light (hold 3s)                  |
|    |  | 115-119 | No function  |
|    |  | 120-124 | Linear Dimmer Curve (hold 3s)                        |
|    |  | 125-129 | Exponential Dimmer Curve (hold 3s)                   |
|    |  | 130-134 | Logarithmic Dimmer Curve (hold 3s)                   |
|    | Device Settings<br>(please see<br>remark *1) | 135-139 | S-Curve Dimmer Curve (hold 3s)                       |
| 80 |  | 140-144 | No function  |
|    |  | 145-149 | Dimmer Response LED (Hold 1,5s)                      |
|    |  | 150-154 | Dimmer Response Halogen (Hold 1,5s)                  |
|    |  | 155-159 | No function  |
|    |  | 160-164 | LED Frequency 800Hz (hold 3s)                        |
|    |  | 165-169 | LED Frequency 1200Hz (hold 3s)                       |
|    |  | 170-174 | LED Frequency 2000Hz (hold 3s)                       |
|    |  | 175-179 | LED Frequency 3600Hz (hold 3s)                       |
|    |  | 180-184 | LED Frequency 12kHz (hold 3s)                        |
|    |  | 185-189 | LED Frequency 25kHz (hold 3s)                        |
|    |  | 190-194 | No function  |
|    |  | 195-199 | Full Calibration (Colors & CCT / Hold 3s)            |
|    |  | 200-204 | CCT Calibration (RAW Colors / Hold 3s)               |
|    |  | 205-209 | Factory Reset (hold 3s) - except User Reset defaults |
|    |  | 210-214 | User Reset (hold 3s)                                 |
|    |  | 215-255 | No function  |
|    |  |         |  |

| 7 CH DIRECT MODE (RAW) |                |         |          |  |
|------------------------|----------------|---------|----------|--|
| Ch.                    | Function       | Value   | Setting  |  |
| 1                      | Red (Center)   | 000-255 | 0 - 100% |  |
| 2                      | Green (Center) | 000-255 | 0 - 100% |  |
| 3                      | Blue (Center)  | 000-255 | 0 - 100% |  |
| 4                      | Lime (Center)  | 000-255 | 0 - 100% |  |

| 5 | Red (Halo)   | 000-255 | 0 - 100% |
|---|--------------|---------|----------|
| 6 | Green (Halo) | 000-255 | 0 - 100% |
| 7 | Blue (Halo)  | 000-255 | 0 - 100% |

| 11 CH I | 11 CH DIRECT MODE (RAW) |         |          |  |  |
|---------|-------------------------|---------|----------|--|--|
| Ch.     | Function                | Value   | Setting  |  |  |
| 1       | Red (Center)            | 000-255 | 0 - 100% |  |  |
| 2       | Red Fine (Center)       | 000-255 | 0 - 100% |  |  |
| 3       | Green (Center)          | 000-255 | 0 - 100% |  |  |
| 4       | Green Fine (Center)     | 000-255 | 0 - 100% |  |  |
| 5       | Blue (Center)           | 000-255 | 0 - 100% |  |  |
| 6       | Blue Fine (Center)      | 000-255 | 0 - 100% |  |  |
| 7       | Lime (Center)           | 000-255 | 0 - 100% |  |  |
| 8       | Lime Fine (Center)      | 000-255 | 0 - 100% |  |  |
| 9       | Red (Halo)              | 000-255 | 0 - 100% |  |  |
| 10      | Green (Halo)            | 000-255 | 0 - 100% |  |  |
| 11      | Blue (Halo)             | 000-255 | 0 - 100% |  |  |

| 20 CH [ | 20 CH DIRECT MODE (RAW) |           |  |  |  |  |
|---------|-------------------------|-----------|--|--|--|--|
| Ch.     | Function                | Value     | Setting                                      |  |  |  |
| 1       | Dimmer Center           | 000-255   | 0 - 100%                                     |  |  |  |
|         |                         | 000 - 019 | No function                                  |  |  |  |
|         |                         | 020 - 024 | Shutter open                                 |  |  |  |
|         |                         | 025 - 064 | Strobe 1 (fast ⊕ slow)                       |  |  |  |
|         |                         | 065 - 069 | Shutter open                                 |  |  |  |
|         |                         | 070 - 084 | Strobe 2: opening pulse (fast ⊗ slow)        |  |  |  |
|         |                         | 085 - 089 | Shutter open                                 |  |  |  |
|         | Shutter Center          | 090 - 104 | Strobe 3: closing pulse (fast ⊕ slow)        |  |  |  |
|         |                         | 105 - 109 | Shutter open                                 |  |  |  |
| 2       |                         | 110 - 124 | Strobe 4: random strobe (fast ⊕ slow)        |  |  |  |
|         |                         | 125 - 129 | Shutter open                                 |  |  |  |
|         |                         | 130 - 144 | Strobe 5: random opening pulse (fast ⊕ slow) |  |  |  |
|         |                         | 145 - 149 | Shutter open                                 |  |  |  |
|         |                         | 150 - 164 | Strobe 6:random closing pulse (fast ⊕ slow)  |  |  |  |
|         |                         | 165 - 169 | Shutter open                                 |  |  |  |
|         |                         | 170 - 184 | Strobe 7: burst pulse (fast ⊕ slow)          |  |  |  |
|         |                         | 185 - 189 | Shutter open                                 |  |  |  |
|         |                         | 190 - 204 | Strobe 8: random burst pulse (fast ⊕ slow)   |  |  |  |
|         |                         | 205 - 209 | Shutter open                                 |  |  |  |

|    |  | 210 - 224 | Strobe 9:sine wave (fast ⊕ slow)                                       |                        |
|----|--|-----------|--|------------------------|
|    |  | 225 - 229 | Shutter open   |                        |
| 2  | Shutter Center                           | 230 - 244 | Strobe 10: burst (fast ⊕ slow)   |                        |
|    |  | 245 - 255 | Shutter open   |                        |
| 3  | Red Center                               | 000-255   | 0 - 100%   |                        |
| 4  | Green Center                             | 000-255   | 0 - 100%   |                        |
| 5  | Blue Center                              | 000-255   | 0 - 100%   |                        |
| 6  | Lime Center                              | 000-255   | 0 - 100%   |                        |
|    |  | 000 - 004 | RAW  | ac                     |
|    |  | 005-226   | 2000K-6500K linear in 20-21K steps (please see detailed CTC chart)     | according to CTC chart |
| 7  | CTC Center<br>(affects RGB)              | 182-182   | 5600K  | ng to                  |
|    | (directs NGD)                            | 226-226   | 6500K  | CTC                    |
|    |  | 227-255   | 6621K-10.000K linear in 120-121K steps (please see detailed CTC chart) | chart                  |
| 8  | Color Macro Center<br>(override RGB/CTC) |           | Please use color macros from ROXX® color macro chart                   |                        |
|    |  | 000 - 005 | No function  |                        |
|    | Color Macro<br>Crossfade Center          | 006-105   | 0,1s - 10s (0,1s steps)  |                        |
| 9  | (Transition Time                         | 106-214   | 11s - 119s (1s steps)  |                        |
|    | between Color<br>Macros)                 | 215-244   | 2m - 4m50s (10s steps)   |                        |
|    | ,  | 245-255   | 5m - 15m (1m steps)  |                        |
| 10 | Dimmer Halo                              | 000-255   | 0 - 100%   |                        |
|    |  | 000 - 019 | No function  |                        |
|    |  | 020 - 024 | Shutter open   |                        |
|    |  | 025 - 064 | Strobe 1 (fast ⊕ slow)   |                        |
|    |  | 065 - 069 | Shutter open   |                        |
|    |  | 070 - 084 | Strobe 2: opening pulse (fast ⊕ slow)                                  |                        |
|    |  | 085 - 089 | Shutter open   |                        |
|    |  | 090 - 104 | Strobe 3: closing pulse (fast ⊕ slow)                                  |                        |
|    |  | 105 - 109 | Shutter open   |                        |
|    |  | 110 - 124 | Strobe 4: random strobe (fast ⊕ slow)                                  |                        |
|    |  | 125 - 129 | Shutter open   |                        |
| 11 | Shutter Halo                             | 130 - 144 | Strobe 5: random opening pulse (fast ⊕ slow)                           |                        |
| 11 | Shutter Hulo                             | 145 - 149 | Shutter open   |                        |
|    |  | 150 - 164 | Strobe 6:random closing pulse (fast ⊕ slow)                            |                        |
|    |  | 165 - 169 | Shutter open   |                        |
|    |  | 170 - 184 | Strobe 7: burst pulse (fast ⊕ slow)                                    |                        |
|    |  | 185 - 189 | Shutter open   |                        |
|    |  | 190 - 204 | Strobe 8: random burst pulse (fast ⊕ slow)                             |                        |
|    |  | 205 - 209 | Shutter open   |                        |
|    |  | 210 - 224 | Strobe 9:sine wave (fast ⊕ slow)                                       |                        |
|    |  | 225 - 229 | Shutter open   |                        |
|    |  | 230 - 244 | Strobe 10: burst (fast ⊕ slow)   |                        |
|    |  | 245 - 255 | Shutter open   |                        |

| 12 | Red Halo                               | 000-255   | 0 - 100%   |                        |
|----|--|-----------|--|------------------------|
| 13 | Green Halo                             | 000-255   | 0 - 100%   |                        |
| 14 | Blue Halo                              | 000-255   | 0 - 100%   |                        |
|    |  | 000 - 004 | RAW  | acc                    |
|    |  | 005-226   | 2000K-6500K linear in 20-21K steps (please see detailed CTC chart)     | ordin                  |
| 15 | CTC Halo<br>(affects RGB)              | 182-182   | 5600K  | g to C                 |
|    | (directs resp)                         | 226-226   | 6500K  | according to CTC chart |
|    |  | 227-255   | 6621K-10.000K linear in 120-121K steps (please see detailed CTC chart) | nart                   |
| 16 | Color Macro Halo<br>(override RGB/CTC) |           | Please use color macros from ROXX® color macro chart                   |                        |
|    |  | 000 - 005 | No function  |                        |
|    | Color Macro<br>Crossfade Halo          | 006-105   | 0,1s - 10s (0,1s steps)  |                        |
| 17 | (Transition Time                       | 106-214   | 11s - 119s (1s steps)  |                        |
|    | between Color<br>Macros)               | 215-244   | 2m - 4m50s (10s steps)   |                        |
|    |  | 245-255   | 5m - 15m (1m steps)  |                        |
|    |  | 000 - 005 | no function - Stop Program   |                        |
|    |  | 006-011   | Center - 7 Color Fade  |                        |
|    |  | 012-017   | Center - 7 Color Jump  |                        |
|    |  | 018-023   | Center - 15 Color Jump   |                        |
|    |  | 024-029   | Center - 15 Color Jump   |                        |
|    |  | 030-035   | Center - Police RB   |                        |
|    |  | 036-041   | Center - Police B  |                        |
|    |  | 042-047   | Center - Candle Light  |                        |
|    |  | 048-053   | Center - Fireworks   |                        |
|    |  | 054-059   | Center - Red Carpet  |                        |
|    |  | 060-065   | Center - Welding   |                        |
|    | Auto Programs                          | 066-071   | Halo - 7 Color Fade (all)  |                        |
|    | (override Center + Halo Shutter, RGB,  | 072-077   | Halo - 7 Color Jump (all)  |                        |
| 18 | CTC, Color Macro)                      | 078-083   | Halo - 15 Color Fade (all)   |                        |
|    | Dimmer Center +<br>Dimmer Halo still   | 084-089   | Halo - 15 Color Jump (all)   |                        |
|    | controllable                           | 090-095   | Halo - 7 Color Chase / Fade  |                        |
|    |  | 096-101   | Halo - 7 Color Chase / Jump  |                        |
|    |  | 102-107   | Halo - 15 Color Chase / Fade   |                        |
|    |  | 108-113   | Halo - 15 Color Chase / Jump   |                        |
|    |  | 114-119   | Halo - Rainbow   |                        |
|    |  | 120-125   | Halo - Random Pixel Strobe / 10.000K                                   |                        |
|    |  | 126-131   | Halo - Pixel Strobe / Random Color                                     |                        |
|    |  | 132-137   | Halo - Candle Light  |                        |
|    |  | 138-143   | Halo - Fire  |                        |
|    |  | 144-149   | Halo - Ice   |                        |
|    |  | 150-155   | Halo - Fireworks   |                        |
|    |  | 156-161   | Halo - Red Carpet  |                        |

|    |   | 162-167   | Halo - Weldingt  |
|----|---|-----------|--|
|    |   | 168-173   | Center & Halo - 7 Color Fade / Uniform                   |
|    |   | 174-179   | Center & Halo - 7 Color Fade / Offset                    |
|    |   | 180-185   | Center & Halo - 7 Color Fade / Rainbow                   |
|    |   | 186-191   | Center & Halo - 7 Color Jump / Uniform                   |
|    | Auto Programs                           | 192-197   | Center & Halo - 7 Color Jump / Offset                    |
|    | (override Center +                      | 198-203   | Center & Halo - 15 Color Fade / Uniform                  |
| 18 | Halo Shutter, RGB,<br>CTC, Color Macro) | 204-209   | Center & Halo - 15 Color Fade / Offset                   |
|    | Dimmer Center +                         | 210-215   | Center & Halo - 15 Color Fade / Rainbow                  |
|    | Dimmer Halo still controllable          | 216-221   | Center & Halo - 15 Color Jump / Uniform                  |
|    |   | 222-227   | Center & Halo - 15 Color Jump / Offset                   |
|    |   | 228-233   | Center & Halo - Fireworks                                |
|    |   | 234-239   | Center & Halo - Red Carpet                               |
|    |   | 240-245   | Center & Halo - Welding                                  |
|    |   | 246-255   | no function  |
|    |   | 000 - 005 | no function - Auto Porgram Speed Stop                    |
|    | A                                       | 006 - 126 | Auto Program fast to slow - Forward (clockwise)          |
| 19 | Auto Program<br>Speed                   | 127 - 127 | Stop   |
|    |   | 128 - 255 | Auto Program slow to fast - Backward (counter-clockwise) |
|    |   | 000-029   | No function  |
|    |   | 030-034   | Battery Runtime Off (hold 3s)                            |
|    |   | 035-039   | Battery Runtime 8 hours (hold 3s)                        |
|    |   | 040-044   | Battery Runtime 12 hours (hold 3s)                       |
|    |   | 045-049   | Battery Runtime 16 hours (hold 3s)                       |
|    |   | 050-054   | Battery Runtime 20 hours (hold 3s)                       |
|    |   | 055-059   | Battery Runtime 24 hours (hold 3s)                       |
|    |   | 060-064   | No function  |
|    |   | 065-069   | Display Backlight On (hold 3s)                           |
|    | Device Settings                         | 070-074   | Display Backlight Off (hold 3s)                          |
| 20 | (please see<br>remark *1)               | 075-079   | No function  |
|    | remark "1)                              | 080-084   | DMX Fail - Blackout (hold 3s)                            |
|    |   | 085-089   | DMX Fail - Hold (hold 3s)                                |
|    |   | 090-094   | DMX Fail - Emergency Light (hold 3s)                     |
|    |   | 095-099   | No function  |
|    |   | 100-104   | AC Fail - Hold (hold 3s)                                 |
|    |   | 105-109   | AC Fail - Blackout (hold 3s)                             |
|    |   | 110-114   | AC Fail - Energency Light (hold 3s)                      |
|    |   | 115-114   | No function  |
|    |   | 120-124   | Linear Dimmer Curve (hold 3s)                            |
|    |   | 120-124   | Linear Diffiller Curve (floid 35)                        |

|    |   | 125-129 | Exponential Dimmer Curve (hold 3s)                   |
|----|---|---------|--|
|    |   | 130-134 | Logarithmic Dimmer Curve (hold 3s)                   |
|    |   | 135-139 | S-Curve Dimmer Curve (hold 3s)                       |
|    |   | 140-144 | No function  |
|    |   | 145-149 | Dimmer Response LED (Hold 1,5s)                      |
|    |   | 150-154 | Dimmer Response Halogen (Hold 1,5s)                  |
|    |   | 155-159 | No function  |
|    | <b>Device Settings</b> (please see remark *1) | 160-164 | LED Frequency 800Hz (hold 3s)                        |
|    |   | 165-169 | LED Frequency 1200Hz (hold 3s)                       |
| 20 |   | 170-174 | LED Frequency 2000Hz (hold 3s)                       |
|    |   | 175-179 | LED Frequency 3600Hz (hold 3s)                       |
|    |   | 180-184 | LED Frequency 12kHz (hold 3s)                        |
|    |   | 185-189 | LED Frequency 25kHz (hold 3s)                        |
|    |   | 190-194 | No function  |
|    |   | 195-199 | RAW (Hold 3s)  |
|    |   | 200-204 | User Calibration (Hold 3s)                           |
|    |   | 205-209 | Factory Reset (hold 3s) - except User Reset defaults |
|    |   | 210-214 | User Reset (hold 3s)                                 |
|    |   | 215-255 | No function  |
|    |   |         |  |

| 23 CH | 23 CH DIRECT MODE (RAW) |           |  |  |  |
|-------|-------------------------|-----------|--|--|--|
| Ch.   | Function                | Value     | Setting                                      |  |  |
| 1     | Dimmer Center           | 000-255   | 0 - 100%                                     |  |  |
| 2     | Dimmer Fine             | 000-255   | 0 - 100%                                     |  |  |
|       |                         | 000 - 019 | No function                                  |  |  |
|       |                         | 020 - 024 | Shutter open                                 |  |  |
|       |                         | 025 - 064 | Strobe 1 (fast ⊕ slow)                       |  |  |
|       |                         | 065 - 069 | Shutter open                                 |  |  |
|       |                         | 070 - 084 | Strobe 2: opening pulse (fast ⊕ slow)        |  |  |
|       |                         | 085 - 089 | Shutter open                                 |  |  |
|       |                         | 090 - 104 | Strobe 3: closing pulse (fast ⊕ slow)        |  |  |
| 3     | Shutter Center          | 105 - 109 | Shutter open                                 |  |  |
| 3     | Shutter Center          | 110 - 124 | Strobe 4: random strobe (fast ⊕ slow)        |  |  |
|       |                         | 125 - 129 | Shutter open                                 |  |  |
|       |                         | 130 - 144 | Strobe 5: random opening pulse (fast ⊕ slow) |  |  |
|       |                         | 145 - 149 | Shutter open                                 |  |  |
|       |                         | 150 - 164 | Strobe 6:random closing pulse (fast ⊕ slow)  |  |  |
|       |                         | 165 - 169 | Shutter open                                 |  |  |
|       |                         | 170 - 184 | Strobe 7: burst pulse (fast ⊕ slow)          |  |  |
|       |                         | 185 - 189 | Shutter open                                 |  |  |

|    |  | 190 - 204 | Strobe 8: random burst pulse (fast ⊕ slow)                             |                        |  |
|----|--|-----------|--|------------------------|--|
|    |  | 205 - 209 | Shutter open   |                        |  |
|    |  | 210 - 224 | Strobe 9:sine wave (fast ⊕ slow)                                       |                        |  |
|    | Shutter Center                           | 225 - 229 | Shutter open   |                        |  |
|    |  | 230 - 244 | Strobe 10: burst (fast ⊕ slow)   |                        |  |
|    |  | 245 - 255 | Shutter open   |                        |  |
| 4  | Red (Center)                             | 000-255   | 0 - 100%   |                        |  |
| 5  | Red Fine (Center)                        | 000-255   | 0 - 100%   |                        |  |
| 6  | Green (Center)                           | 000-255   | 0 - 100%   |                        |  |
| 7  | Green Fine (Center)                      | 000-255   | 0 - 100%   |                        |  |
| 8  | Blue (Center)                            | 000-255   | 0 - 100%   |                        |  |
| 9  | Blue Fine (Center)                       | 000-255   | 0 - 100%   |                        |  |
| 10 | Lime (Center)                            | 000-255   | 0 - 100%   |                        |  |
| 11 | Lime Fine (Center)                       | 000-255   | 0 - 100%   |                        |  |
|    |  | 000 - 004 | RAW  | acc                    |  |
|    |  | 005-226   | 2000K-6500K linear in 20-21K steps (please see detailed CTC chart)     | ordin                  |  |
| 12 | CTC Center<br>(affects RGB)              | 182-182   | 5600K  | according to CTC chart |  |
|    | (directs red)                            | 226-226   | 6500K  | TCc                    |  |
|    |  | 227-255   | 6621K-10.000K linear in 120-121K steps (please see detailed CTC chart) | hart                   |  |
| 13 | Color Macro Center<br>(override RGB/CTC) |           | Please use color macros from ROXX® color macro chart                   |                        |  |
|    |  | 000 - 005 | No function  |                        |  |
|    | Color Macro<br>Crossfade Center          | 006-105   | 0,1s - 10s (0,1s steps)  |                        |  |
| 14 | (Transition Time                         | 106-214   | 11s - 119s (1s steps)  |                        |  |
|    | between Color<br>Macros)                 | 215-244   | 2m - 4m50s (10s steps)   |                        |  |
|    |  | 245-255   | 5m - 15m (1m steps)  |                        |  |
| 15 | Dimmer Halo                              | 000-255   | 0 - 100%   |                        |  |
|    |  | 000 - 019 | No function  |                        |  |
|    |  | 020 - 024 | Shutter open   |                        |  |
|    |  | 025 - 064 | Strobe 1 (fast ⊕ slow)   |                        |  |
|    |  | 065 - 069 | Shutter open   |                        |  |
|    |  | 070 - 084 | Strobe 2: opening pulse (fast ⊕ slow)                                  |                        |  |
|    |  | 085 - 089 | Shutter open   |                        |  |
|    |  | 090 - 104 | Strobe 3: closing pulse (fast ⊕ slow)                                  |                        |  |
| 16 | Shutter Halo                             | 105 - 109 | Shutter open   |                        |  |
| 10 | Shutter Halo                             | 110 - 124 | Strobe 4: random strobe (fast ⊕ slow)                                  |                        |  |
|    |  | 125 - 129 | Shutter open   |                        |  |
|    |  | 130 - 144 | Strobe 5: random opening pulse (fast ⊕ slow)                           |                        |  |
|    |  | 145 - 149 | Shutter open   |                        |  |
|    |  | 150 - 164 | Strobe 6:random closing pulse (fast ⊕ slow)                            |                        |  |
|    |  | 165 - 169 | Shutter open   |                        |  |
|    |  | 170 - 184 | Strobe 7: burst pulse (fast ⊕ slow)                                    |                        |  |
|    |  | 185 - 189 | Shutter open   |                        |  |

|    |  | 190 - 204 | Strobe 8: random burst pulse (fast ⊛ slow)                             |                        |  |
|----|--|-----------|--|------------------------|--|
|    |  | 205 - 209 | Shutter open   |                        |  |
|    |  | 210 - 224 | Strobe 9:sine wave (fast ⊕ slow)                                       |                        |  |
| 16 | Shutter Halo                           | 225 - 229 | Shutter open   |                        |  |
|    |  | 230 - 244 | Strobe 10: burst (fast ⊕ slow)   |                        |  |
|    |  | 245 - 255 | Shutter open   |                        |  |
| 17 | Red (Halo)                             | 000-255   | 0 - 100%   |                        |  |
| 18 | Green (Halo)                           | 000-255   | 0 - 100%   |                        |  |
| 19 | Blue (Halo)                            | 000-255   | 0 - 100%   |                        |  |
|    |  | 000 - 004 | RAW  | acc                    |  |
|    |  | 005-226   | 2000K-6500K linear in 20-21K steps (please see detailed CTC chart)     | according to CTC chart |  |
| 20 | CTC Halo                               | 182-182   | 5600K  | of to                  |  |
|    | (affects RGB)                          | 226-226   | 6500K  | CTC                    |  |
|    |  | 227-255   | 6621K-10.000K linear in 120-121K steps (please see detailed CTC chart) | thart                  |  |
| 21 | Color Macro Halo<br>(override RGB/CTC) |           | Please use color macros from ROXX® color macro chart                   |                        |  |
|    | (overnide Nabje Tej                    | 000 - 005 | No function  |                        |  |
|    | Color Macro                            | 006-105   | 0,1s - 10s (0,1s steps)  |                        |  |
| 22 | Crossfade Halo<br>(Transition Time     | 106-214   | 11s - 119s (1s steps)  |                        |  |
|    | between Color                          | 215-244   | 2m - 4m50s (10s steps)   |                        |  |
|    | Macros)                                | 245-255   | 5m - 15m (1m steps)  |                        |  |
|    |  | 000-029   | No function  |                        |  |
|    |  | 030-034   | Battery Runtime Off (hold 3s)  |                        |  |
|    |  | 035-039   | Battery Runtime 8 hours (hold 3s)                                      |                        |  |
|    |  | 040-044   | Battery Runtime 12 hours (hold 3s)                                     |                        |  |
|    |  | 045-049   | Battery Runtime 16 hours (hold 3s)                                     |                        |  |
|    |  | 050-054   | Battery Runtime 20 hours (hold 3s)                                     |                        |  |
|    |  | 055-059   | Battery Runtime 24 hours (hold 3s)                                     |                        |  |
|    |  | 060-064   | No function  |                        |  |
|    |  | 065-069   | Display Backlight On (hold 3s)   |                        |  |
|    |  | 070-074   | Display Backlight Off (hold 3s)  |                        |  |
|    | Device Settings                        | 075-079   | No function  |                        |  |
| 23 | (please see remark *1)                 | 080-084   | DMX Fail - Blackout (hold 3s)  |                        |  |
|    |  | 085-089   | DMX Fail - Hold (hold 3s)  |                        |  |
|    |  | 090-094   | DMX Fail - Emergency Light (hold 3s)                                   |                        |  |
|    |  | 095-099   | No function  |                        |  |
|    |  | 100-104   | AC Fail - Hold (hold 3s)   |                        |  |
|    |  | 105-109   | AC Fail - Blackout (hold 3s)   |                        |  |
|    |  | 110-114   | AC Fail - Emergency Light (hold 3s)                                    |                        |  |
|    |  | 115-119   | No function  |                        |  |
|    |  | 120-124   | Linear Dimmer Curve (hold 3s)  |                        |  |
|    |  | 125-129   | Exponential Dimmer Curve (hold 3s)                                     |                        |  |
|    |  | 130-134   | Logarithmic Dimmer Curve (hold 3s)                                     |                        |  |

|    |  | 135-139 | S-Curve Dimmer Curve (hold 3s)                       |
|----|--|---------|--|
|    |  | 140-144 | No function  |
|    |  | 145-149 | Dimmer Response LED (Hold 1,5s)                      |
|    |  | 150-154 | Dimmer Response Halogen (Hold 1,5s)                  |
|    |  | 155-159 | No function  |
|    |  | 160-164 | LED Frequency 800Hz (hold 3s)                        |
|    |  | 165-169 | LED Frequency 1200Hz (hold 3s)                       |
|    | Device Settings<br>(please see<br>remark *1) | 170-174 | LED Frequency 2000Hz (hold 3s)                       |
| 23 |  | 175-179 | LED Frequency 3600Hz (hold 3s)                       |
|    |  | 180-184 | LED Frequency 12kHz (hold 3s)                        |
|    |  | 185-189 | LED Frequency 25kHz (hold 3s)                        |
|    |  | 190-194 | No function  |
|    |  | 195-199 | RAW (Hold 3s)  |
|    |  | 200-204 | User Calibration (Hold 3s)                           |
|    |  | 205-209 | Factory Reset (hold 3s) - except User Reset defaults |
|    |  | 210-214 | User Reset (hold 3s)                                 |
|    |  | 215-255 | No function  |

| 29 CH | 29 CH PATTERN MODE (RAW) |           |  |  |  |
|-------|--------------------------|-----------|--|--|--|
| Ch.   | Function                 | Value     | Setting                                      |  |  |
| 1     | Dimmer Center            | 000-255   | 0 - 100%                                     |  |  |
|       |                          | 000 - 019 | No function                                  |  |  |
|       |                          | 020 - 024 | Shutter open                                 |  |  |
|       |                          | 025 - 064 | Strobe 1 (fast ⊕ slow)                       |  |  |
|       |                          | 065 - 069 | Shutter open                                 |  |  |
|       |                          | 070 - 084 | Strobe 2: opening pulse (fast ⊕ slow)        |  |  |
|       |                          | 085 - 089 | Shutter open                                 |  |  |
|       |                          | 090 - 104 | Strobe 3: closing pulse (fast ⊕ slow)        |  |  |
|       |                          | 105 - 109 | Shutter open                                 |  |  |
| 2     | Shutter Center           | 110 - 124 | Strobe 4: random strobe (fast ⊕ slow)        |  |  |
| 2     |                          | 125 - 129 | Shutter open                                 |  |  |
|       |                          | 130 - 144 | Strobe 5: random opening pulse (fast ⊕ slow) |  |  |
|       |                          | 145 - 149 | Shutter open                                 |  |  |
|       |                          | 150 - 164 | Strobe 6:random closing pulse (fast ⊕ slow)  |  |  |
|       |                          | 165 - 169 | Shutter open                                 |  |  |
|       |                          | 170 - 184 | Strobe 7: burst pulse (fast ⊕ slow)          |  |  |
|       |                          | 185 - 189 | Shutter open                                 |  |  |
|       |                          | 190 - 204 | Strobe 8: random burst pulse (fast ⊕ slow)   |  |  |
|       |                          | 205 - 209 | Shutter open                                 |  |  |
|       |                          | 210 - 224 | Strobe 9:sine wave (fast ⊚ slow)             |  |  |
| 2     | Shutter Center           | 225 - 229 | Shutter open                                 |  |  |
| 2     | Shutter Center           | 230 - 244 | Strobe 10: burst (fast ⊕ slow)               |  |  |
|       |                          | 245 - 255 | Shutter open                                 |  |  |

| 3   | Red Center                               | 000-255   | 0 - 100%   |                        |
|-----|--|-----------|--|------------------------|
| 4   | Green Center                             | 000-255   | 0 - 100%   |                        |
| 5   | Blue Center                              | 000-255   | 0 - 100%   |                        |
| 6   | Lime Center                              | 000-255   | 0 - 100%   |                        |
|     |  | 000 - 004 | RAW  | acc                    |
|     |  | 005-226   | 2000K-6500K linear in 20-21K steps (please see detailed CTC chart)     | according to CTC chart |
| 7   | CTC Center                               | 182-182   | 5600K  | ig to (                |
|     | (affects RGB)                            | 226-226   | 6500K  | CTC                    |
|     |  | 227-255   | 6621K-10.000K linear in 120-121K steps (please see detailed CTC chart) | hart                   |
| 8   | Color Macro Center<br>(override RGB/CTC) |           | Please use color macros from ROXX® color macro chart                   |                        |
|     |  | 000 - 005 | No function  |                        |
|     | Color Macro<br>Crossfade Center          | 006-105   | 0,1s - 10s (0,1s steps)  |                        |
| 9   | (Transition Time                         | 106-214   | 11s - 119s (1s steps)  |                        |
|     | between Color<br>Macros)                 | 215-244   | 2m - 4m50s (10s steps)   |                        |
|     | ,  | 245-255   | 5m - 15m (1m steps)  |                        |
| 10  | Dimmer Halo                              | 000-255   | 0 - 100%   |                        |
|     |  | 000 - 019 | No function  |                        |
|     |  | 020 - 024 | Shutter open   |                        |
|     |  | 025 - 064 | Strobe 1 (fast ⊕ slow))  |                        |
|     |  | 065 - 069 | Shutter open   |                        |
|     |  | 070 - 084 | Strobe 2: opening pulse (fast ⊕ slow)                                  |                        |
|     |  | 085 - 089 | Shutter open   |                        |
|     |  | 090 - 104 | Strobe 3: closing pulse (fast ⊕ slow)                                  |                        |
|     |  | 105 - 109 | Shutter open   |                        |
| 1 1 | Shutter Halo                             | 110 - 124 | Strobe 4: random strobe (fast ⊕ slow)                                  |                        |
| 11  | Snutter Halo                             | 125 - 129 | Shutter open   |                        |
|     |  | 130 - 144 | Strobe 5: random opening pulse (fast ⊕ slow)                           |                        |
|     |  | 145 - 149 | Shutter open   |                        |
|     |  | 150 - 164 | Strobe 6:random closing pulse (fast ⊕ slow)                            |                        |
|     |  | 165 - 169 | Shutter open   |                        |
|     |  | 170 - 184 | Strobe 7: burst pulse (fast ⊕ slow)                                    |                        |
|     |  | 185 - 189 | Shutter open   |                        |
|     |  | 190 - 204 | Strobe 8: random burst pulse (fast ⊕ slow)                             |                        |
|     |  | 205 - 209 | Shutter open   |                        |
|     |  | 210 - 224 | Strobe 9:sine wave (fast ⊕ slow)                                       |                        |
| 11  | Chuston Halo                             | 225 - 229 | Shutter open   |                        |
| 11  | Shutter Halo                             | 230 - 244 | Strobe 10: burst (fast ⊕ slow)   |                        |
|     |  | 245 - 255 | Shutter open   |                        |
| 12  | Red Halo                                 | 000-255   | 0 - 100%   |                        |
| 13  | Green Halo                               | 000-255   | 0 - 100%   |                        |
| 14  | Blue Halo                                | 000-255   | 0 - 100%   |                        |

|    |  | 000 - 004 | RAW  | acc                    |
|----|--|-----------|--|------------------------|
|    |  | 005-226   | 2000K-6500K linear in 20-21K steps (please see detailed CTC chart)     | ordin                  |
| 15 | CTC Halo<br>(affects RGB)  | 182-182   | 5600K  | g to (                 |
|    | (directs NOD)  | 226-226   | 6500K  | according to CTC chart |
|    |  | 227-255   | 6621K-10.000K linear in 120-121K steps (please see detailed CTC chart) | hart                   |
| 16 | Color Macro Halo<br>(override RGB/CTC)                                     |           | Please use color macros from ROXX® color macro chart                   |                        |
|    |  | 000 - 005 | No function  |                        |
|    | Color Macro<br>Crossfade Halo  | 006-105   | 0,1s - 10s (0,1s steps)  |                        |
| 17 | (Transition Time   | 106-214   | 11s - 119s (1s steps)  |                        |
|    | between Color<br>Macros)   | 215-244   | 2m - 4m50s (10s steps)   |                        |
|    | ,  | 245-255   | 5m - 15m (1m steps)  |                        |
|    |  | 000 - 005 | No Effect Pattern  |                        |
|    |  | 006-017   | Effect Pattern 1   |                        |
|    |  | 018-29    | Effect Pattern 2   |                        |
|    |  | 030-041   | Effect Pattern 3   |                        |
|    |  | 042-054   | Effect Pattern 4   |                        |
|    |  | 055-067   | Effect Pattern 5   |                        |
|    | Effect Pattern Halo  | 068-079   | Effect Pattern 6   |                        |
|    |  | 080-091   | Effect Pattern 7   |                        |
|    |  | 092-103   | Effect Pattern 8   |                        |
|    |  | 104-115   | Effect Pattern 9   |                        |
| 18 | (colors are still selectable by  | 116-127   | Effect Pattern 10  |                        |
|    | channel 12-16)   | 128-139   | Effect Pattern 11  |                        |
|    |  | 140-151   | Effect Pattern 12  |                        |
|    |  | 152-163   | Effect Pattern 13  |                        |
|    |  | 164-175   | Effect Pattern 14  |                        |
|    |  | 176-187   | Effect Pattern 15  |                        |
|    |  | 188-199   | Effect Pattern 16  |                        |
|    |  | 200-211   | Effect Pattern 17  |                        |
|    |  | 212-223   | Effect Pattern 18  |                        |
|    |  | 224-235   | Effect Pattern 19  |                        |
|    |  | 236-255   | Effect Pattern 20  |                        |
|    |  | 000 - 005 | Effect Speed - Pattern stops   |                        |
| 10 | Effect Pattern   | 006-125   | Efect Speed Clockwise - fast ⊕ slow                                    |                        |
| 19 | Speed  | 126-127   | Effect Speed - Pattern stops   |                        |
|    |  | 128-255   | Efect Speed Counter Clockwise slow ⊚ fast                              |                        |
| 20 | Effect Pattern<br>Transition<br>(Transition<br>between Effect<br>Patterns) | 000 - 255 | 0s - 5s  |                        |
| 21 | Dimmer Backlight<br>Halo   | 000-255   | 0 - 100%   |                        |

|    |   | 000 - 019              | No function  |                        |  |
|----|---|------------------------|--|------------------------|--|
|    |   | 020 - 024              | Shutter open   |                        |  |
|    |   | 025 - 064              | Strobe 1 (fast ⊛ slow)   |                        |  |
|    |   | 065 - 069              | Shutter open   |                        |  |
|    |   | 070 - 084              | Strobe 2: opening pulse (fast ⊕ slow)                                  |                        |  |
|    | Chuster Dareldinht                              | 085 - 089              | Shutter open   |                        |  |
| 22 | Shutter Backlight<br>Halo                       | 090 - 104              | Strobe 3: closing pulse (fast ⊕ slow)                                  |                        |  |
|    |   | 105 - 109              | Shutter open   |                        |  |
|    |   | 110 - 124              | Strobe 4: random strobe (fast ⊕ slow)                                  |                        |  |
|    |   | 125 - 129              | Shutter open   |                        |  |
|    |   | 130 - 144              | Strobe 5: random opening pulse (fast ⊕ slow)                           |                        |  |
|    |   | 145 - 149              | Shutter open   |                        |  |
|    |   | 150 - 164              | Strobe 6:random closing pulse (fast ⊕ slow)                            |                        |  |
|    |   | 165 - 169              | Shutter open   |                        |  |
|    |   | 170 - 184              | Strobe 7: burst pulse (fast ⊕ slow)                                    |                        |  |
|    |   | 185 - 189              | Shutter open   |                        |  |
|    | Shutter Backlight                               | 190 - 204              | Strobe 8: random burst pulse (fast ⊕ slow)                             |                        |  |
| 22 | Halo  | 205 - 209              | Shutter open   |                        |  |
|    |   | 210 - 224              | 24 Strobe 9:sine wave (fast ⊕ slow)                                    |                        |  |
|    |   | 225 - 229 Shutter open |  |                        |  |
|    |   | 230 - 244              | Strobe 10: burst (fast ⊕ slow)   |                        |  |
|    |   | 245 - 255              | Shutter open   |                        |  |
| 23 | Red Backlight Halo                              | 000-255                | 0 - 100%   |                        |  |
| 24 | Green Backlight<br>Halo                         | 000-255                | 0 - 100%   |                        |  |
| 25 | Blue Backlight Halo                             | 000-255                | 0 - 100%   |                        |  |
|    |   | 000 - 004              | RAW  | acco                   |  |
|    |   | 005-226                | 2000K-6500K linear in 20-21K steps (please see detailed CTC chart)     | ording                 |  |
| 26 | CTC Backlight Halo<br>(affects RGB)             | 182-182                | 5600K  | according to CTC chart |  |
|    | (directs NGB)                                   | 226-226                | 6500K  | TC d                   |  |
|    |   | 227-255                | 6621K-10.000K linear in 120-121K steps (please see detailed CTC chart) | hart                   |  |
| 27 | Color Macro<br>Backlight Halo<br>(override RGB) |                        | Please use color macros from ROXX® color macro chart                   |                        |  |
|    | Calanda   | 000 - 005              | No function  |                        |  |
|    | Color Macro<br>Crossfade                        | 006-105                | 0,1s - 10s (0,1s steps)  |                        |  |
| 28 | Backlight Halo<br>(Transition Time              | 106-214                | 11s - 119s (1s steps)  |                        |  |
|    | between Color                                   | 215-244                | 2m - 4m50s (10s steps)   |                        |  |
|    | Macros)   | 245-255                | 5m - 15m (1m steps)  |                        |  |

|    | remark *1       | by endless function |  |
|----|-----------------|---------------------|--|
|    | 1 44            | After the adjust    | ments have been made, set the value to 000 to avoid disturbance        |
|    |                 | 215-255             | No function  |
|    |                 | 210-214             | User Reset (hold 3s)   |
| 29 | (please see     | 205-209             | Factory Reset (hold 3s) - except User Reset defaults                   |
|    | Device Settings | remark *1)          | User Calibration (Hold 3s)   |
|    |                 | 195-199             | RAW (Hold 3s)  |
|    |                 | 190-194             | No function  |
|    |                 | 185-189             | LED Frequency 25kHz (hold 3s)  |
|    |                 | 180-184             | LED Frequency 12kHz (hold 3s)  |
|    |                 | 175-179             | LED Frequency 3600Hz (hold 3s)   |
|    |                 | 170-174             | LED Frequency 2000Hz (hold 3s)   |
|    |                 | 165-169             | LED Frequency 1200Hz (hold 3s)   |
|    |                 | 160-164             | LED Frequency 800Hz (hold 3s)  |
|    |                 | 155-159             | No function  |
|    |                 | 150-154             | Dimmer Response Halogen (Hold 1,5s)                                    |
|    |                 | 145-149             | Dimmer Response LED (Hold 1,5s)  |
|    |                 | 140-144             | No function  |
|    |                 | 135-139             | S-Curve Dimmer Curve (hold 3s)   |
|    |                 | 130-134             | Logarithmic Dimmer Curve (hold 3s)                                     |
|    |                 | 125-129             | Exponential Dimmer Curve (hold 3s)                                     |
|    |                 | 120-124             | Linear Dimmer Curve (hold 3s)  |
|    |                 | 115-119             | No function  |
|    | remark *1)      | 110-114             | AC Fail - Emergency Light (hold 3s)                                    |
| 29 | (please see     | 105-109             |  |
|    | Device Settings | 100-104             | AC Fail - Hold (hold 3s)  AC Fail - Blackout (hold 3s)                 |
|    |                 | 095-099             |  |
|    |                 | 090-094             | No function  |
|    |                 |                     | DMX Fail - Hold (hold 3s)  DMX Fail - Emergency Light (hold 3s)        |
|    |                 | 080-084             | DMX Fail - Blackout (hold 3s)  |
|    |                 | 075-079             | No function  |
|    |                 |                     | Display Backlight Off (hold 3s)  |
|    |                 | 070-074             |  |
|    |                 | 065-069             | Display Backlight On (hold 3s)   |
|    |                 | 060-064             | No function  |
|    |                 | 050-054             | Battery Runtime 20 hours (hold 3s)  Battery Runtime 24 hours (hold 3s) |
|    |                 | 050-054             | Battery Runtime 10 hours (hold 3s)  Battery Runtime 20 hours (hold 3s) |
|    |                 | 040-044             | Battery Runtime 12 hours (hold 3s)  Battery Runtime 16 hours (hold 3s) |
|    |                 | 035-039             | Battery Runtime 8 hours (hold 3s)                                      |
|    |                 | 030-034             | Battery Runtime Off (hold 3s)  |
|    |                 | 000-029             | No function  |
|    |                 | 000 000             |  |

# 7.5 Color Macro Chart for DMX

| Gels - Color Macros for DMX |                   |                |  |  |  |
|-----------------------------|-------------------|----------------|--|--|--|
| DMX value                   | Gel Name          | Color Number   |  |  |  |
| 000-005                     | no function       |                |  |  |  |
| 006-008                     | Red               | 100% Red LED   |  |  |  |
| 009-011                     | Fire              | LEE 019        |  |  |  |
| 012-014                     | Medium Red        | LEE 027        |  |  |  |
| 015-017                     | Primary Red       | LEE 106        |  |  |  |
| 018-020                     | Med Amber         | LEE 020        |  |  |  |
| 021-023                     | Dark Amber        | LEE 022        |  |  |  |
| 024-026                     | Deep Amber        | LEE 104        |  |  |  |
| 027-029                     | Orange            | LEE 105        |  |  |  |
| 030-032                     | Deep Golden Amber | LEE 135        |  |  |  |
| 033-035                     | Yellow            | LEE 101        |  |  |  |
| 036-038                     | Green             | 100% Green LED |  |  |  |
| 039-041                     | Lime Green        | LEE 088        |  |  |  |
| 042-044                     | Moss Green        | LEE 089        |  |  |  |
| 045-047                     | LEE Green         | LEE 121        |  |  |  |
| 048-050                     | Primary Green     | LEE 139        |  |  |  |
| 051-053                     | Jas Green         | LEE 738        |  |  |  |
| 054-056                     | Jade              | LEE 323        |  |  |  |
| 057-059                     | Blue              | 100% Blue LED  |  |  |  |
| 060-062                     | Sky Blue          | LEE 068        |  |  |  |
| 063-065                     | Tokyo Blue        | LEE 071        |  |  |  |
| 066-068                     | Light Blue        | LEE 118        |  |  |  |
| 069-071                     | Marine Blue       | LEE 131        |  |  |  |
| 072-074                     | Med Blue          | LEE 132        |  |  |  |
| 075-077                     | Congo Blue        | LEE 181        |  |  |  |
| 078-080                     | Mikkel Blue       | LEE 716        |  |  |  |
| 081-083                     | Rose Pink         | LEE 002        |  |  |  |
| 084-086                     | Med Pink          | LEE 036        |  |  |  |
| 087-089                     | Light Lavender    | LEE 052        |  |  |  |
| 090-092                     | Lavender          | LEE 058        |  |  |  |
| 093-095                     | Magenta           | LEE 113        |  |  |  |
| 096-098                     | Mauve             | LEE 126        |  |  |  |
| 099-101                     | Smokey Pink       | LEE 127        |  |  |  |

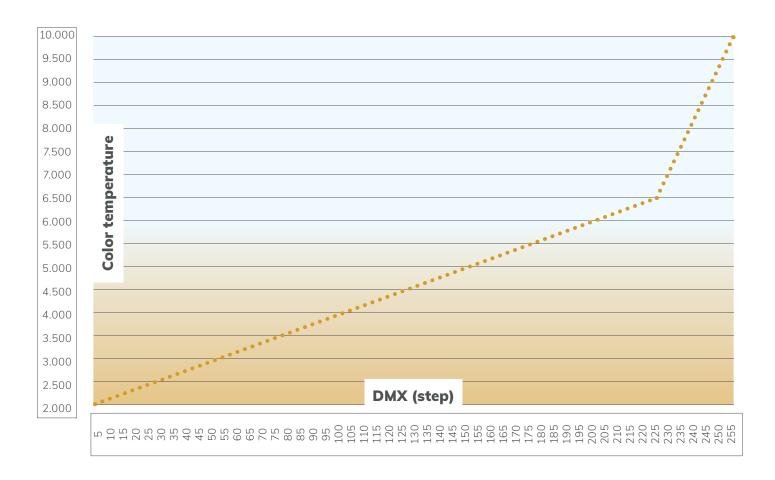
| Gels - Color Macros for DMX |   |                                   |                       |  |  |
|-----------------------------|---|-----------------------------------|-----------------------|--|--|
| DMX value                   | Gel Name                                      | Color                             | Number                |  |  |
| 102-104                     | Special Med Lavender LEE 343                  |                                   |                       |  |  |
| 105-107                     | Ultimate Violet                               | LEE 70                            | 07                    |  |  |
| 108-110                     | Magical Magenta                               | LEE 7                             | 95                    |  |  |
| 111-113                     | Chrysalis Pink                                | LEE 7                             | 98                    |  |  |
| 114-116                     | Specia KH Lavender                            | LEE 7                             | 99                    |  |  |
| 117-119                     | Bulb White                                    | 2700k                             | <                     |  |  |
| 120-122                     | Halogen White                                 | 3200k                             | <                     |  |  |
| 123-125                     | Neutral White                                 | 4200k                             | <                     |  |  |
| 126-128                     | Daylight White                                | 56001                             | <                     |  |  |
| 129-131                     | Cold White I                                  | 60001                             | <                     |  |  |
| 132-134                     | Cold White II                                 | 6300H                             | <                     |  |  |
| 135-137                     | White (if not availble use no function)       | 100%                              | White LED             |  |  |
| 138-140                     | Amber<br>(if not availble use no<br>function) | 100%                              | Amber LED             |  |  |
| 141-143                     | Lime<br>(if not availble use no<br>function)  | 100%                              | Lime LED              |  |  |
| 144-146                     | Cyan<br>(if not availble use no<br>function)  | 100%                              | Cyan LED              |  |  |
| 147-149                     | User Color 1                                  | ,                                 | availble<br>function) |  |  |
| 150-152                     | User Color 2                                  | `                                 | availble<br>function) |  |  |
| 153-155                     | User Color 3                                  | ,                                 | availble<br>function) |  |  |
| 156-158                     | User Color 4                                  | (if not availble use no function) |                       |  |  |
| 159-161                     | User Color 5                                  | (if not availble use no function) |                       |  |  |
| 162-164                     | Color Jumping stop                            |                                   |                       |  |  |
| 165-209                     | Color Jumping speed<br>slow ⊕ fast            | color Center LED<br>1-37 + Halo   |                       |  |  |
| 210-255                     | Color fading speed<br>slow ⊕ fast             | color<br>1-37                     | Center LED<br>+ Halo  |  |  |

# 7.5 Color Macro Chart for Stand Alone

| Gels - Color Macros for Standalone Mode |                   |                |  |  |
|---|-------------------|----------------|--|--|
| Position                                | Gel Name          | Color Number   |  |  |
| 1                                       | Red               | 100% Red LED   |  |  |
| 2                                       | Fire              | LEE 019        |  |  |
| 3                                       | Medium Red        | LEE 027        |  |  |
| 4                                       | Primary Red       | LEE 106        |  |  |
| 5                                       | Med Amber         | LEE 020        |  |  |
| 6                                       | Dark Amber        | LEE 022        |  |  |
| 7                                       | Deep Amber        | LEE 104        |  |  |
| 8                                       | Orange            | LEE 105        |  |  |
| 9                                       | Deep Golden Amber | LEE 135        |  |  |
| 10                                      | Yellow            | LEE 101        |  |  |
| 11                                      | Green             | 100% Green LED |  |  |
| 12                                      | Lime Green        | LEE 088        |  |  |
| 13                                      | Moss Green        | LEE 089        |  |  |
| 14                                      | LEE Green         | LEE 121        |  |  |
| 15                                      | Primary Green     | LEE 139        |  |  |
| 16                                      | Jas Green         | LEE 738        |  |  |
| 17                                      | Jade              | LEE 323        |  |  |
| 18                                      | Blue              | 100% Blue LED  |  |  |
| 19                                      | Sky Blue          | LEE 068        |  |  |
| 20                                      | Tokyo Blue        | LEE 071        |  |  |
| 21                                      | Light Blue        | LEE 118        |  |  |
| 22                                      | Marine Blue       | LEE 131        |  |  |
| 23                                      | Med Blue          | LEE 132        |  |  |
| 24                                      | Congo Blue        | LEE 181        |  |  |
| 25                                      | Mikkel Blue       | LEE 716        |  |  |
| 26                                      | Rose Pink         | LEE 002        |  |  |
| 27                                      | Med Pink          | LEE 036        |  |  |
| 28                                      | Light Lavender    | LEE 052        |  |  |

| Gels - Color Macros for Standalone Mode |  |               |
|---|--|---------------|
| Position                                | Gel Name                                 | Color Number  |
| 29                                      | Lavender                                 | LEE 058       |
| 30                                      | Magenta                                  | LEE 113       |
| 31                                      | Mauve                                    | LEE 126       |
| 32                                      | Smokey Pink                              | LEE 127       |
| 33                                      | Special Med Lavender                     | LEE 343       |
| 34                                      | Ultimate Violet                          | LEE 707       |
| 35                                      | Magical Magenta                          | LEE 795       |
| 36                                      | Chrysalis Pink                           | LEE 798       |
| 37                                      | Specia KH Lavender                       | LEE 799       |
| 38                                      | Bulb White                               | 2700K         |
| 39                                      | Halogen White                            | 3200K         |
| 40                                      | Neutral White                            | 4200K         |
| 41                                      | Daylight White                           | 5600K         |
| 42                                      | Cold White I                             | 6000K         |
| 43                                      | Cold White II 6300K                      |               |
| 44                                      | Amber (only if available) 100% Amber LED |               |
| 45                                      | Lime (only if available) 100% Lime LED   |               |
| 46                                      | Cyan (only if available)                 | 100% Cyan LED |

# 7.5 CTC channel DMX / Color temperature



# 7.5 CTC-Chart

| DMX    | Color        |
|--------|--------------|
| (Step) | Temp<br>(°K) |
| 0      | 5600         |
| 1      | 5600         |
| 2      | 5600         |
| 3      | 5600         |
| 4      | 5600         |
| 5      | 2000         |
| 6      | 2020         |
| 7      | 2041         |
| 8      | 2061         |
| 9      | 2081         |
| 10     | 2102         |
| 11     | 2122         |
| 12     | 2143         |
| 13     | 2163         |
| 14     | 2183         |
| 15     | 2204         |
| 16     | 2224         |
| 17     | 2244         |
| 18     | 2265         |
| 19     | 2285         |
| 20     | 2305         |
| 21     | 2326         |
| 22     | 2346         |
| 23     | 2367         |
| 24     | 2387         |
| 25     | 2407         |
| 26     | 2428         |
| 27     | 2448         |
| 28     | 2468         |
| 29     | 2489         |
| 30     | 2509         |
| 31     | 2529         |
| 32     | 2550         |
| 33     | 2570         |
| 34     | 2590         |
| 35     | 2611         |
| 36     | 2631         |
| 37     | 2652         |
| 38     | 2672         |
| 39     | 2692         |
| 40     | 2713         |
| 41     | 2733         |
| 42     | 2753         |

| DMX    | Color        |
|--------|--------------|
| (Step) | Temp<br>(°K) |
| 43     | 2774         |
| 44     | 2794         |
| 45     | 2814         |
| 46     | 2835         |
| 47     | 2855         |
| 48     | 2876         |
| 49     | 2896         |
| 50     | 2916         |
| 51     | 2937         |
| 52     | 2957         |
| 53     | 2977         |
| 54     | 2998         |
| 55     | 3018         |
| 56     | 3038         |
| 57     | 3059         |
| 58     | 3079         |
| 59     | 3100         |
| 60     | 3120         |
| 61     | 3140         |
| 62     | 3161         |
| 63     | 3181         |
| 64     | 3201         |
| 65     | 3222         |
| 66     | 3242         |
| 67     | 3262         |
| 68     | 3283         |
| 69     | 3303         |
| 70     | 3324         |
| 71     | 3344         |
| 72     | 3364         |
| 73     | 3385         |
| 74     | 3405         |
| 75     | 3425         |
| 76     | 3446         |
| 77     | 3466         |
| 78     | 3486         |
| 79     | 3507         |
| 80     | 3527         |
| 81     | 3548         |
| 82     | 3568         |
| 83     | 3588         |
| 84     | 3609         |
| 85     | 3629         |
|        |              |

| DMX    | Color<br>Temp |
|--------|---------------|
| (Step) | (°K)          |
| 86     | 3649          |
| 87     | 3670          |
| 88     | 3690          |
| 89     | 3710          |
| 90     | 3731          |
| 91     | 3751          |
| 92     | 3771          |
| 93     | 3792          |
| 94     | 3812          |
| 95     | 3833          |
| 96     | 3853          |
| 97     | 3873          |
| 98     | 3894          |
| 99     | 3914          |
| 100    | 3934          |
| 101    | 3955          |
| 102    | 3975          |
| 103    | 3995          |
| 104    | 4016          |
| 105    | 4036          |
| 106    | 4057          |
| 107    | 4077          |
| 108    | 4097          |
| 109    | 4118          |
| 110    | 4138          |
| 111    | 4158          |
| 112    | 4179          |
| 113    | 4199          |
| 114    | 4219          |
| 115    | 4240          |
| 116    | 4260          |
| 117    | 4281          |
| 118    | 4301          |
| 119    | 4301          |
| 120    | 4342          |
| 121    | 4362          |
| 122    | 4382          |
| 123    | 4403          |
| 124    | 4423          |
| 125    | 4443          |
| 126    | 4464          |
| 127    | 4484          |
| 128    | 4505          |

| DMX<br>(Step) | Color<br>Temp |
|---------------|---------------|
|               | (°K)          |
| 129           | 4525          |
| 130           | 4545          |
| 131           | 4566          |
| 132           | 4586          |
| 133           | 4606          |
| 134           | 4627          |
| 135           | 4647          |
| 136           | 4667          |
| 137           | 4688          |
| 138           | 4708          |
| 139           | 4729          |
| 140           | 4749          |
| 141           | 4769          |
| 142           | 4790          |
| 143           | 4810          |
| 144           | 4830          |
| 145           | 4851          |
| 146           | 4871          |
| 147           | 4891          |
| 148           | 4912          |
| 149           | 4932          |
| 150           | 4952          |
| 151           | 4973          |
| 152           | 4993          |
| 153           | 5014          |
| 154           | 5034          |
| 155           | 5054          |
| 156           | 5075          |
| 157           | 5095          |
| 158           | 5115          |
| 159           | 5136          |
| 160           | 5156          |
| 161           | 5176          |
| 162           | 5197          |
| 163           | 5217          |
| 164           | 5217          |
| 165           | 5258          |
| 166           | 5258          |
| 167           | 5278          |
|               | 5319          |
| 168           |               |
| 169           | 5339          |
| 170           | 5360          |
| 171           | 5380          |

| DMX    | Color        |
|--------|--------------|
| (Step) | Temp<br>(°K) |
| 172    | 5400         |
| 173    | 5421         |
| 174    | 5441         |
| 175    | 5462         |
| 176    | 5482         |
| 177    | 5502         |
| 178    | 5523         |
| 179    | 5543         |
| 180    | 5563         |
| 181    | 5584         |
| 182    | 5604         |
| 183    | 5624         |
| 184    | 5645         |
| 185    | 5665         |
| 186    | 5686         |
| 187    | 5706         |
| 188    | 5726         |
| 189    | 5747         |
| 190    | 5767         |
| 191    | 5787         |
| 192    | 5808         |
| 193    | 5828         |
| 194    | 5848         |
| 195    | 5869         |
| 196    | 5889         |
| 197    | 5910         |
| 198    | 5930         |
| 199    | 5950         |
| 200    | 5971         |
| 201    | 5991         |
| 202    | 6011         |
| 203    | 6032         |
| 204    | 6052         |
| 205    | 6072         |
| 206    | 6093         |
| 207    | 6113         |
| 208    | 6133         |
| 209    | 6154         |
| 210    | 6174         |
| 211    | 6195         |
| 212    | 6215         |
| 213    | 6235         |
| 214    | 6256         |

| DMX<br>(Step) | Color<br>Temp<br>(°K) |
|---------------|-----------------------|
| 215           | 6276                  |
| 216           | 6296                  |
| 217           | 6317                  |
| 218           | 6337                  |
| 219           | 6357                  |
| 220           | 6378                  |
| 221           | 6398                  |
| 222           | 6419                  |
| 223           | 6439                  |
| 224           | 6459                  |
| 225           | 6480                  |
| 226           | 6500                  |
| 227           | 6621                  |
| 228           | 6741                  |
| 229           | 6862                  |
| 230           | 6983                  |
| 231           | 7103                  |
| 232           | 7224                  |
| 233           | 7345                  |
| 234           | 7466                  |
| 235           | 7586                  |
| 236           | 7707                  |
| 237           | 7828                  |
| 238           | 7948                  |
| 239           | 8069                  |
| 240           | 8190                  |
| 241           | 8310                  |
| 242           | 8431                  |
| 243           | 8552                  |
| 244           | 8672                  |
| 245           | 8793                  |
| 246           | 8914                  |
| 247           | 9034                  |
| 248           | 9155                  |
| 249           | 9276                  |
| 250           | 9397                  |
| 251           | 9517                  |
| 252           | 9638                  |
| 253           | 9759                  |
| 254           | 9879                  |
| 255           | 10000                 |

## 7.6 RDM Templates\*

The ROXX Show series features support for various RDM functions.

RDM (Remote Device Management) is a protocol enhancement to USITT DMX512 that allows bi-directional communication between the fixtures and the controller over a standard DMX line. This protocol will allow configuration, status monitoring and management.

You will need a RDM controller to get control over the supported parameters. See the tables below for supported RDM features.

| Label:                            | ROXX B.FLEX/B.FLEX mini   |
|-----------------------------------|---------------------------|
| Model:                            | B.FLEX/B.FLEX mini        |
| Manufacturer:                     | ROXX                      |
| ID: B.FLEX                        | 0X6a6a0128xxxx            |
| ID: B.FLEX mini                   | 0X6a6a0129xxxx            |
| Device ID (B.FLEX / B.FLEX mini): | 0128xxxxxxxx/0129xxxxxxxx |

① \*Note: During RDM identifying process B.FLEX/B.FLEX mini flashes white to blue color alternately.

#### **RDM functions B.FLEX**

For easy identifying ROXX B.FLEX during RDM process the unit will jump from white color to blue color every second.

| PID    | Function                | Action                   | Values  |
|--------|-------------------------|--------------------------|---|
| 0x00F0 | DMX Start Adress        | Set                      | 001-512   |
| 0x00E0 | DMX Personality         | Set                      | 14x DMX modes   |
| 0x00E1 | DMX Slots               | read                     | n.a.  |
| 0x8018 | CRMX Operating Mode     | Set (Receive / Transmit) | 0= RX / 1= TX   |
| 0x8019 | CRMX Receive Reset      | Yes/No                   | 0= No / 1= Yes  |
| 0x801A | CRMX Transmit Link      | Yes/No                   | 0= No / 1= Yes  |
| 0x801B | CRMX Pass to DMX out    | Yes/No                   | 0= No / 1= Yes  |
| 0x801C | Bluetooth               | On/Off                   | 0= Off / 1= On  |
| 0x801D | Bluetooth Link          | Yes/No                   | 0= No / 1= Yes  |
| 0x8045 | Runtime                 | Set                      | 0= Off / 1= 4h / 2= 6h / 3= 8h / 4= 10h / 5= 12h / 6= 14h / 7=16h / 8=18h / 9=20h / 10= 22h / 11= 24h |
| 0x8046 | Charging                | Set                      | 0= Continous / 1= Storage   |
| 0x8012 | Display Backlight       | Set                      | 0= Off / 1= On  |
| 0x8041 | Startup Mode            | Set                      | 0= DMX / 1= AUTO / 2= Editor / 3= Color Macro / 4= Quick Color / 5= Tunable White / 6=User Color      |
| 0x8011 | DMX Fail                | Set                      | 1= Hold / 2= Blackout / 3= Emergency  |
| 0x8044 | AC Fail                 | Set                      | 1= Hold / 2= Blackout / 3= Emergency  |
| 0x8030 | Dimmer Curve            | Set                      | 1= Linear / 2= Exponential / 3= Logarithmic / 4= S-Curve  |
| 0x8031 | Dimmer Response         | Set                      | 1= LED / 2= Halogen   |
| 0x8033 | Color Calibration       | Set                      | 0=Full Calibration / 1=CCT Calibration  |
| 0x8034 | RAW Balance             | Set                      | 0= RAW / 1= User Calibration  |
| 0x8035 | User Calibration- Red   | Set                      |   |
| 0x8036 | User Calibration- Green | Set                      |   |
| 0x8037 | User Calibration- Blue  | Set                      |   |
| 0x8038 | User Calibration- Lime  | Set                      |   |
| 0x8040 | LED Frequency (PWM)     | Set                      | 1= 800Hz / 2= 1200Hz / 3= 2000Hz / 4= 3600Hz / 5= 12kHz / 6= 25kHz                                    |

| 0x801E   | Factory Reset    | Yes/No | 0= No / 1= Yes |
|----------|------------------|--------|----------------|
| 0x801F   | User Reset       | Yes/No | 0= No / 1= Yes |
| Sensor 2 | Voltage          | read   | n.a.           |
| 0x0401   | Lamp hours       | read   | n.a.           |
| 0×0400   | Device hours     | read   | n.a.           |
| none     | Software Version | read   | n.a.           |
| Sensor 1 | LED Temperature  | read   | n.a.           |

# RDM functions - B.FLEX mini

 $For easy identifying ROXX\,B.FLEX\,mini\,during\,RDM\,process\,the\,unit\,will\,jump\,from\,white\,color\,to\,blue\,color\,every\,second.$ 

| PID      | Function                | Action                   | Values  |
|----------|-------------------------|--------------------------|---|
| 0x00F0   | DMX Start Adress        | Set                      | 001-512   |
| 0x00E0   | DMX Personality         | Set                      | 14x DMX modes   |
| 0x00E1   | DMX Slots               | read                     | n.a.  |
| 0x8018   | CRMX Operating Mode     | Set (Receive / Transmit) | 0= RX / 1= TX   |
| 0x8019   | CRMX Receive Reset      | Yes/No                   | 0= No / 1= Yes  |
| 0x801A   | CRMX Transmit Link      | Yes/No                   | 0= No / 1= Yes  |
| 0x801B   | CRMX Pass to DMX out    | Yes/No                   | 0= No / 1= Yes  |
| 0x801C   | Bluetooth               | On/Off                   | 0= Off / 1= On  |
| 0x801D   | Bluetooth Link          | Yes/No                   | 0= No / 1= Yes  |
| 0x8045   | Runtime                 | Set                      | 0= Off / 1= 4h / 2= 6h / 3= 8h / 4= 10h / 5= 12h / 6= 14h / 7=16h / 8=18h / 9=20h / 10= 22h / 11= 24h |
| 0x8046   | Charging                | Set                      | 0= Continous / 1= Storage   |
| 0x8012   | Display Backlight       | Set                      | 0= Off / 1= On  |
| 0x8041   | Startup Mode            | Set                      | 0= DMX / 1= AUTO / 2= Color Macro / 3= Quick Color / 4= Tunable White / 5=User Color                  |
| 0x8011   | DMX Fail                | Set                      | 1= Hold / 2= Blackout / 3= Emergency  |
| 0x8044   | AC Fail                 | Set                      | 1= Hold / 2= Blackout / 3= Emergency  |
| 0x8030   | Dimmer Curve            | Set                      | 1= Linear / 2= Exponential / 3= Logarithmic / 4= S-Curve  |
| 0x8031   | Dimmer Response         | Set                      | 1= LED / 2= Halogen   |
| 0x8033   | Color Calibration       | Set                      | 0=CCT Calibration / 1= Full Calibration   |
| 0x8034   | RAW Balance             | Set                      | 0= RAW / 1= User Calibration  |
| 0x8035   | User Calibration- Red   | Set                      |   |
| 0x8036   | User Calibration- Green | Set                      |   |
| 0x8037   | User Calibration- Blue  | Set                      |   |
| 0x8038   | User Calibration- Lime  | Set                      |   |
| 0x8040   | LED Frequency (PWM)     | Set                      | 1=800Hz / 2= 1200Hz / 3= 2000Hz / 4= 3600Hz / 5= 12kHz / 6= 25kHz                                     |
| 0x801E   | Factory Reset           | Yes/No                   | 0= No / 1= Yes  |
| 0x801F   | User Reset              | Yes/No                   | 0= No / 1= Yes  |
| Sensor 2 | Voltage                 | read                     | n.a.  |
| 0x0401   | Lamp hours              | read                     | n.a.  |
| 0x0400   | Device hours            | read                     | n.a.  |
| none     | Software Version        | read                     | n.a.  |
| Sensor 1 | LED Temperature         | read                     | n.a.  |

#### Sensors

RDM enables various readouts for remote device monitoring. See the table below for sensors and sensor types. Please note: The RDM controller communicates with the fixtures to show only the available sensors for this fixture. The table is subject to change without notice.

| Name             |            |  |
|------------------|------------|--|
| Temperature      | xx°C/xxx°F |  |
| Software Version | SW-Version |  |
| Errors           |            |  |

## 7.7 Firmware Update

To update B.FLEX / B.FLEX mini to newest firmware, please use ROXX update box and make sure the fixtures are connected to DC power.

Please download update instructions here: https://roxxlight.com/support/

# 8. TROUBLESHOOTING

Did you try turning the device off and on again?

| Problem                        | Reason   | Solution   |
|--------------------------------|--|--|
| Device is not responding.      | No power.  | Check cable connections and conform that power is switched on.   |
|                                | Fuse defect.   | Contact your qualified service technician / manufacturer.  |
| Device has turned off.         | Power failure or power was turned off.                   | Check power supply, fuse, connections, switches.   |
| Device has stopped responding. | DMX cable correct?                                       | Check cables.  |
|                                | Wireless connection got cut off.                         | Check wireless transmitter and connection signals.   |
| Device operates strangely.     | DMX cable inverted (pins correct?)                       | Use a phase inverter or different cables.  |
|                                | DMX cable terminated?                                    | If not, install DMX termination at the end of the cable.   |
|                                | Stand Alone program running?                             | Stop internal Stand Alone.   |
| No Bluetooth Connectivity      | No Bluetooth Connectivity                                | Please make sure your mobile device is inside the connectivity range of maximum 10-15m.  |
|                                | Bluetooth is disabled at your mobile device              | Please eanble Bluetooth at your mobile device settings.  |
|                                | Mobile device has wrong Bluetooth Pin                    | Please use same Bluetooth Pin to connect ROXX.<br>APP with the fixture. Current BLE Pin can be read<br>out inside fixture's wireless DMX settings. |
|                                | Mobile device has different Bluetooth connectivity       | As only one Bluetooth connectiviy can be active, please make sure your mobile device is currently not connected to some other devices.             |
|                                | Different mobile device is still conneced to the fixture | Please disconnect other mobile device from fixture.  |
|                                | No Bluetooth Advertisment                                | Please send new BLE advertisement by enable "BLE Link" inside Settings of the fixture.   |
|                                | Bluetooth module has hang up                             | Please enable Factory Reset at the fixture to re-start the Bluetooth module.   |

## 9. MANUFACTURER'S DECLARATION

#### Manufacturer's Warranty & Limitations of Liability

Please find our warranty conditions and limitations of liability inside our manufacturer's declaration at www.roxxlight.com/support

## **Requesting Warranty-Service**

To request warranty service for your product, please contact:

ROXX GmbH,

Hansestr. 91, 51149 Köln

Email: info@roxxlight.com or the ROXX authorized reseller in your country, from where you purchased your product.

## Correct Disposal of this product



This is for the European Union and European countries with electrical waste collection systems. When this label is shown on the product or brochure it means that the item cannot be disposed with household waste. In order to prevent damage to the environment or human health please do not dispose this product uncontrolled. Make sure to act responsible, recycle this product separately from other types of waste to enable lasting reuse of resources. Private users please contact the retailer where you purchased this product or your local authorities to find out where and how proper recycling of this item is possible. Business users please contact your supplier or check the terms and conditions of your purchasing contract. Make sure not to mix this product with other commercial waste.

#### **FCC Statement**

This device complies with Part 15 of the FCC Rules. Operation is subject to the following two conditions:

- (1) This device may not cause harmful interference, and
- (2) This device must accept any interference received, including interference that may cause undesired operation

NOTE: This equipment has been tested and found to comply with the limits for a Class B digital device, pursuant to Part 15 of the FCC Rules. These limits are designed to provide reasonable protection against harmful interference in a residential installation. This equipment generates, uses and can radiate radio frequency energy and, if not installed and used in accordance with the instructions, may cause harmful interference to radio communications. However, there is no guarantee that interference will not occur in a particular installation. If this equipment does cause harmful interference to radio or television reception, which can be determined by turning the equipment off and on, the user is encouraged to try to correct the interference by one or more of the following measures:

- Reorient or relocate the receiving antenna.
- Increase the separation between the equipment and receiver.
- Connect the equipment into an outlet on a circuit different from that to which the receiver is connected.
- Consult the dealer or an experienced radio/TV technician for help.



## **CE Compliance**

The equipment marketed by ROXX GmbH complies (where applicable) with the essential requirements and other specifications of the following Directives:

- 2014/53/EU (RED)
- 2014/30/EU (EMC)
- 2014/35/EU (LVD)
- 2011/65/EU (RoHS)

The complete EU- and UK-Declaration of Conformity can be found at www.roxxlight.com/support, or you can also request it at info@roxxlight.com











